# FIS GAS SENSOR SB-AQ1-06

0.5 mm

0.3 mm

## for AIR QUALITY CONTROLS (VOCs)

Heater coil

Fig 1a. Sensing element

The SB-AQ1-06 is a tin dioxide semiconductor gas sensor which has a very high sensitivity to VOCs, solvents and many other gases. This model is suitable for air quality monitoring for general applications.

#### **Structure**

Gas sensitive semiconductor material is a mini bead type and a heater coil and electrode wire are embedded in the element. The sensing element is installed in the metal housing which uses double stainless steel mesh (100 mesh) in the path of gas flow. The mesh is an anti-explosion feature (Fig1b).

# (side view) identification mark

Fig 1c. Pin Layout

#### Sensitivity characteristics

Fig 3 shows the sensitivity characteristics curves of the SB-AQ1-06 (typical data). Sensitivity characteristics of our gas sensors are expressed by the relationship between the sensor resistance and gas concentration. The sensor resistance decreases with an increase of gas concentration based on a logarithmic function.

10

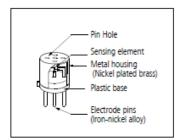


Fig 1b. Configuration

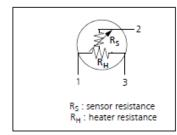


Fig 1d. Equivalent circuit

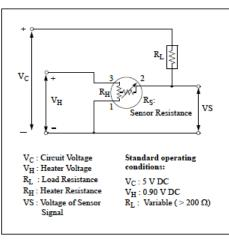
The sensitivity characteristics of the SB-AQ1-06 is specified by the following parameters.

- Sensor resistance level: in clean air
- Sensor resistance change ratio: between hydrogen 10ppm and in air

See the specification table on the next page for further details.

## **Operating conditions**

Fig 2 shows the standard operating circuit for this model. The change of the sensor resistance (Rs) is obtained as the change of the output voltage across the fixed or variable resistor (RL). In order to obtain the best performance and specified characteristics, the values of the heater voltage (VH) circuit voltage (VC) and load resistance (RL) must be within the range of values given in the standard operating conditions shown in the Specification table on the next page.



ajj Rs / Rs (in a 0.1 \_ methane iso-butane 0.01 hydrogen ethanol CO 0.001 10 100 1000 10000 Gas concentration (ppm)

Fig3. Sensitivity characteristics

**SPECIFICATIONS** 

Fig 2. Standard circuit



## **Specifications: SB-AQ1-06**

A. Standard Operating conditions

Symbol	Parameter	Specification	Conditions etc.
VH	Heater voltage	0.9 V ± 0.05 V	AC, DC or pulse
VC	Circuit voltage	Less than 5 V	DC: Pin2 (+) - Pin 1 (-)
RL	Load resistance	Variable (> 200 $\Omega$ )	P <sub>S</sub> < 10 mW
RH	Heater resistance	$2.8 \Omega \pm 0.2 \Omega$	at room temperature
IH	Heater current	130 mA (Typical value)	IH = VH / RH
PH	Heater power consumption	120 mW (Typical value)	PH = VH <sup>2</sup> / RH
PS	Power dissipation of sensing element	Less than 10mW	$P_{S} = \frac{(VC-VRL)^2}{R}$

#### **B. Environmental conditions**

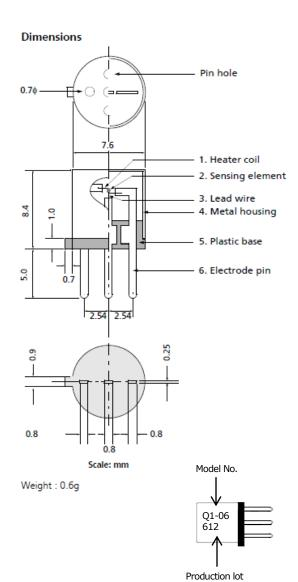
Symbol	Parameter	Specification	Conditions etc.
Tao	Operating temperature	-10 °C to 50 °C	
Tas	Storage temp	-20 ℃ to 60 ℃	
RH	Relative humidity	Less than 95%RH	
(O <sub>2</sub> )	Oxygen concentration	21% ± 1% (Standard condition)	Absolute minimum level : more than 18%.
		The sensitivity characteristics are influenced by the variation in oxygen concentration. Please consult us for details.	

C. Sensitivity characteristics

Model	SB-AQ1-06		
Symbol	Parameter	Specification	Conditions etc.
Rs	Sensor resistance	1 k to 20 kΩ	at clean air
Acetoi	ne selectivity	0.15 to 0.45	Rs at Hydrogen 10ppm Rs in air
Standard Test Conditions:		Temp: 20°C±2°C Humidity: 65%±5% (in clean air) Pre-heating time: more	VC : $5.0 \text{ V} \pm 1 \text{ %}$ VH : $0.9 \text{ V} \pm 1 \text{ %}$ RL : $10 \text{ k}\Omega \pm 5 \text{ %}$ e than 48 hours

## D. Mechanical characteristics

Items	Conditions	Specifications
Vibration	Frequency : 5-500 Hz Acceleration : 1.3 G Sweep Time : 40 min.	Should satisfy the specifications shown in the
Drop	Height: 60 cm Number of impacts: 3 times	sensitivity characteristics after test.



### E. Parts and Materials

No.	Parts	Materials
1	Heater coil	Platinum
2	Sensing element	Tungsten oxide
3	Lead wire	Platinum
4	Metal housing	Nickel plated brass
5	Plastic base	PBT (GF30%)
6	Electrode pin	Iron-nickel alloy

Please contact OCTOBER, 2018

Nissha FIS, Inc. 2-4-28, Tagawa Yodogawa, Osaka 532-0027 Japan

Tel: +81 6-7176-3911 Fax: +81 6-7176-3912 http://www.fisinc.co.jp

In the interest of continued product improvement, we reserve the right to change design features without prior notice.