

 $I_{pn} = 60A$





Features

Applications

Relay application

Advantage

• -----

Application domain

- Commercial
- Industrial


Specifications @ 25°C

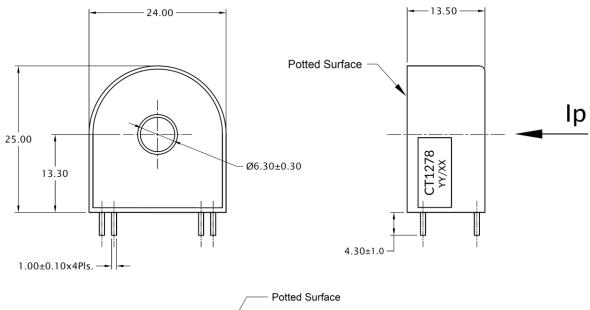
Parameters	Symbol	Value	Units
Primary current range	I _p	5 - 60	Arms
Operating frequency	f	50/60	Hz
Half sine wave rectified, current amplitude			
Secondary turns	Ns	4000	
Secondary winding resistance	Rs	219 - 279	Ω
Recommended secondary burden resistance	R _b	392	Ω
Amplitude error	AE	3	%
Phase error	PE		0
Inductance @ 0.15Vrms, 50Hz, parallel mode	L		Н
Operating temperature range	T _{opr}	-10 to +60	°C
Storage temperature range	T _{stg}	-10 to +60	°C
Dielectric strength between rod inserted in the primary opening and secondary terminal, @ 50Hz, 60 seconds	V_d	2.5	kVrms
Mass	m	10	g

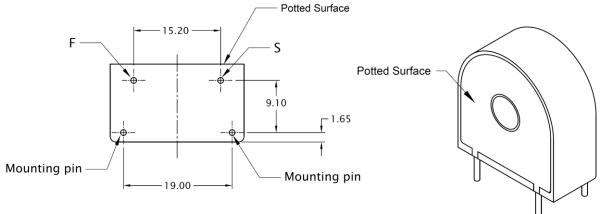
Amplitude error (AE) and phase error (PE) values are guaranteed with recommended secondary burden resistance values. Contact ELECTROHMS design group for use of burden other than recommended secondary burden resistance.



Mechanical dimensions







Termination Details	
S	Start
F	Finish

Notes:

• The start & finish of the CT will be as shown in the figure, when primary current flows in the direction of arrow

Safety





- When operating the current transformer, primary busbar can carry hazardous voltage.
- Risk of electrical shock when current transformer is operated with secondary in open condition with primary winding energised.

General information:

Electrohms reserves the rights to make modifications on products for improvements without prior notice.