

Miniature Hall-Effect Through-Shaft Rotary Position Sensor



KEY FEATURES



True, contactless operation

Without any gears or mechanical interfaces the sensor is easily assembled and calibrated and subject to limited wear and tear over lifetime



Fits in the smallest of spaces

With a footprint of less than 18 x 18mm, height of 5.9mm and less than 3g this rotary sensor can be used in even the most space-constraint application.



Through-hole design

Allows shaft insertion from top or bottom, simple assembly and makes it even more suitable in applications where space is limited.



360 degree absolute position feedback

Endless mechanical rotational angle without dead band, keeps the position on power loss with programmable electrical angles from 15 to 360 degrees.



Durable and robust design

The non-contacting design allows for an extra-long product lifetime of up to 50 million cycles.



Adaptable to your requirements

Programmable transfer function and switch outputs as well as different output protocols and redundancy levels available.

DESCRIPTION

The MTS-360 provides a true breakthrough in contactless sensor technology by combining a through-shaft design with 360° absolute position feedback in an ultra miniature size. The result is the smallest fully featured rotary sensor on the market with reliability up to 50 million cycles.

With its tiny size, engineers can now integrate a fully featured rotary sensor directly on their PCB without the packaging issues that typically accompany encoders or other absolute position devices. The exceptionally low profile fits easily in places that were previously too small for pre-packaged rotary sensors.

The MTS-360 PCB package enables time and costsavings by easily mounting a fully featured rotary sensor including connector without the need to design a printed circuit board for the sensor.

APPLICATIONS

Industrial

- ▶ Optical image stabilization
- ► Precision biomedical devices
- ▶ Instrumentation
- ► Autonomous warehouse robotics
- ▶ Robotics and automation feedback

Home and Building Automation

► HVAC systems

Transportation

- ▶ Valve monitoring
- ► Conveyor operation

HVOR

- ► Autonomous steering
- ▶ Joystick controls
- ► Hand throttle position

Miniature Hall-Effect Through-Shaft Rotary Position Sensor

MECHANICAL SPECIFICATIONS		
Rotational life	Up to 50.000.000 cycles	
Mechanical range	360° (endless rotation)	

ELECTRICAL SPECIFICATIONS			
Linearity ^{1,2}	±1% absolute (±0.5% upon request)		
Electrical angular range ¹	Programmable from 15° to 360°		
Output protocols	Analog (Ratiometric), PWM Serial Protocol (SPI)		
Output	Simple Redundant Full-redundant (on request)		
Switch output	Yes, programmable		
Switch accuracy ¹	±3°		
Resolution Analog, PWM SPI	Up to 12 bit Up to 14 bit		
Supply voltage ¹	5V ±10%		
Supply current Single version Redundant version	Typ 8.5 mA Typ 17 mA		
Voltage protection	+20V / -10V		
Self-diagnostic features	yes		

ENVIRONMENTAL SPECIFICATIONS

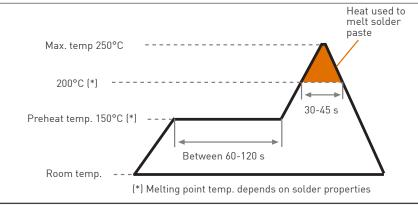
Model	MTS-360	MTS-360PCB
Operating and storage temperature ¹	-40° to +125°C	with connector: -40° to +105°C without connector: -40° to +125°C
Shock	50g	
Vibration	5-2000 Hz; 20g; Amax 0,75 mm	
Sealing ¹	IP50	

¹Other specifications available



Sensitive to Electro Static Discharge (ESD). Observe control procedures whenever handling semiconductor products.

RECOMMENDED REFLOW PROFILE



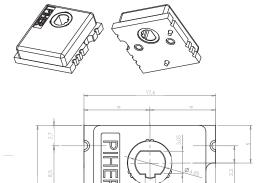
The recommended reflow profile is provided as a guideline. Optimal profile may differ due to oven type, assembly layout or other design or process variables. Customers should verify actual device performance in their specific application and reflow process. Please contact Piher if you require additional support.

¹ Other specifications available ² Ferromagnetic materials close to the sensor (i.e. mounting surface) may affect the sensor's linearity.

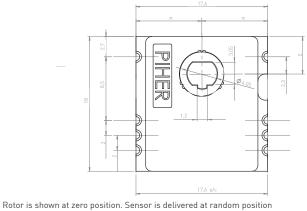
Miniature Hall-Effect Through-Shaft Rotary Position Sensor

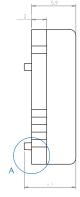
DIMENSIONS MTS-360

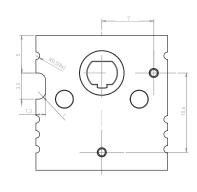
Outer Dimensions



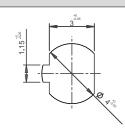






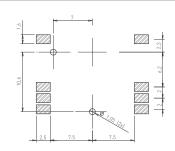


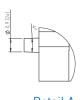
Recommended shaft dimensions



Shaft should be ferromagnetic material. If you want to use a non-ferromagnetic shaft please contact Piher.

Recommended footprint

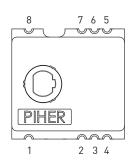




Detail A Scale 8:1

CONNECTION SCHEME

PIN	Simple Output	Redundant Output	
1	Cupply voltage	Switch output2*	
2	Supply voltage	Signal output2**	
3	Switch output*	Ground	
4	Switch output	Ground	
5	Cianal autout**	Power supply	
6	Signal output**	Power supply	
7	Ground	Signal output1**	
8	Ground	Switch output1*	

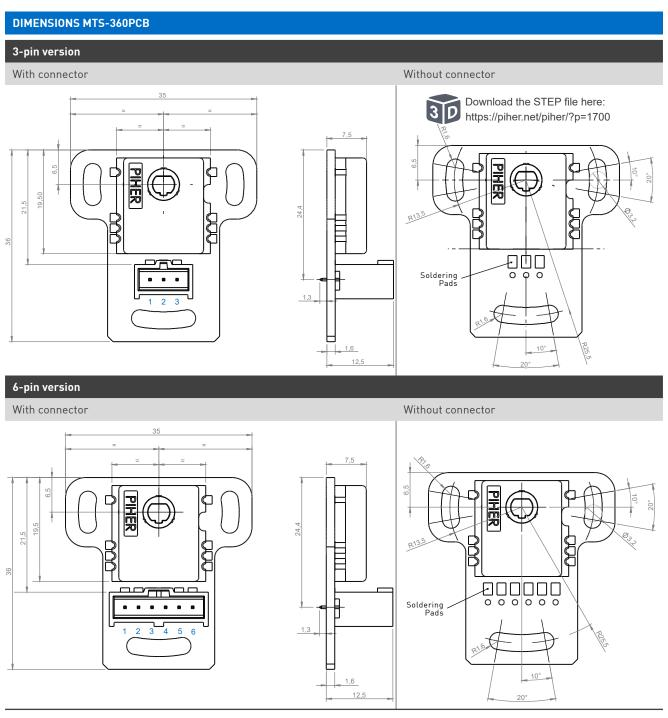


- * If the feature is not used in the application, please connect to ground.
- ** Piher can supply the recommended wiring diagram.

More instructions of use on www.piher.net

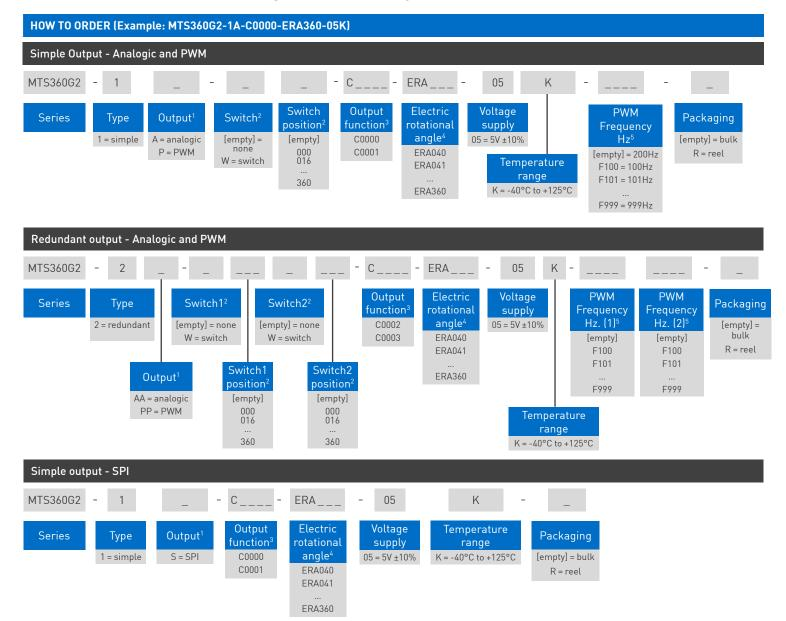
MTS-360PCB

Miniature Hall-Effect Through-Shaft Rotary Position Sensor

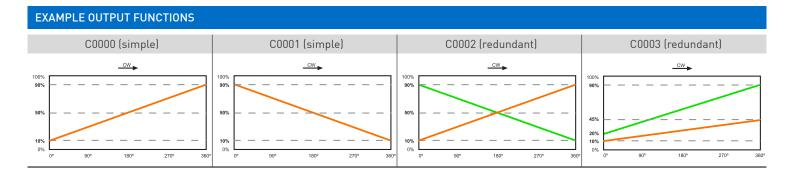


CON	CONNECTIONS							
PIN	3-pin	6-pin (simple)	6-pin (redundant)	Connectors	Terminals			
1	Supply voltage	Switch	Ground	Header connector:	Recommended crimp terminals:			
2	Signal output	Switch	Signal output 2	3-pin: Molex 90136-1203 6-pin: Molex 90136-1206	Molex 90119-2120 Molex 90119-2121 Molex 90119-2122			
3	Ground	Supply voltage	Switch 2	, o p 1000x 70100 1200				
4	n/a	Ground	Switch 1	Recommended mate connector: 3-pin: Molex 90156-0143 6-pin: Molex 90156-0146				
5	n/a	Signal Output	Signal output 1					
6	n/a	Signal Output	Supply voltage					

Miniature Hall-Effect Through-Shaft Rotary Position Sensor

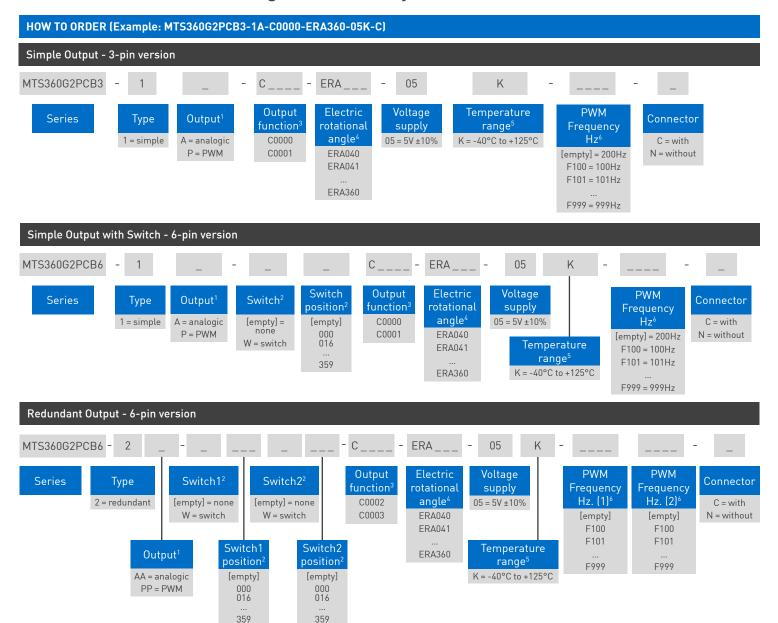


- 1 The analog output is ratiometric, proportional to input supply voltage
- 2 Leave empty if not applicable. Switch function diagram: see next page.
 3 Other output functions available, please check availability. Enter CXXXX as long as the new output function is not defined.
 4 Models with ERA < 40° available on request
 5 Leave empty if not applicable. Default frequency is 200 Hz



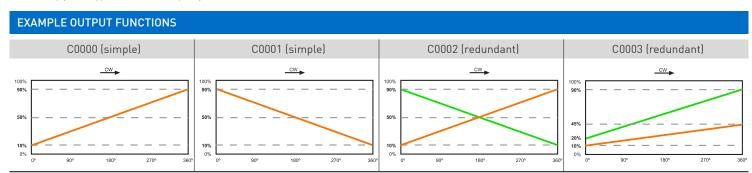
MTS-360PCB

Miniature Hall-Effect Through-Shaft Rotary Position Sensor



- 1 The analog output is ratiometric, proportional to input supply voltage
- 2 Leave empty if not applicable. Switch function diagram: see next page.
 3 Other output functions available, please check availability. Enter CXXXX as long as the new output function is not defined.
 4 Models with ERA < 40° available on request
 5 Temperature range is limited to +105°C for connector versions.

- 6 Leave empty if not applicable. Default frequency is 200 Hz



Miniature Hall-Effect Through-Shaft Rotary Position Sensor

OUTPUT VOLTAGE DEPENDING ON SHAFT POSITION MTS360G2-1A-W090-C0000-ERA360-05K MTS360G2-1A-W180-C0072-ERA180-05K CW 90% 90% Output Level (%) Output Level (%) 10% 10% 4 4 Switch Output (V) Switch Output (V) 3 3 180° Rotational Angle 360° 180° Rotational Angle 360° **PACKAGING** Reel - Embossed Tape (max. 400 pcs / reel) Ø 380 LABEL **ROUND SPROCKET HOLES** В **DIRECTION OF UNREELING**

Embossed tape - reel packaging not available for MTS3605G2PCB models



ELONGATED SPROCKET HOLES

Miniature Hall-Effect Through-Shaft Position Sensor

PACKAGING

Bulk



Box dimensions (mm): 250x160x95

OPTIONAL FEATURES AVAILABLE ON REQUEST

- ► Special output slopes and protocols
- ▶ Full redundant version with switches
- ► Fast versions
- ► Energy harvesting versions
- ▶ IP sealing
- **▶** Connectors
- ▶ Shaft interfaces

OUR ADVANTAGE

- ▶ Leading-edge innovative position sensing solutions
 - Contactless (Hall-effect and Inductive Technology)
 - Contacting (Potentiometers, Printed Electronics)
- ► Engineering design-in support
- ▶ All our products can be customized to fit target application and customer requirement
- ▶ Capability to move seamlessly from development to true high-volume production
- A global footprint with global engineering and commercial support
- ▶ One-stop shop not limited to position sensors (temperature, pressure, gas,...) through group collaboration
- ▶ Flexibility and entrepreneurship of a medium-sized company with the backing of Amphenol Corporation









Please always use the latest updated datasheets and 3D models published on our website.

Disclaimer:

The product information in this catalog is for reference purposes. Please consult for the most up to date and accurate design information.

Piher Sensors & Controls S.A., its affiliates, agents, and employees, and all persons acting on its or their behalf (collectively, "Piher"), disclaim any and all liability for any errors, inaccuracies or incompleteness contained herein or in any other disclosure relating to any product described herein.

Piher disclaims any and all liability arising out of the use or application of any product described herein or of any information provided herein to the maximum extent permitted by law. The product specifications do not expand or otherwise modify Piher's terms and conditions of sale, including but not limited to the warranty expressed therein, which apply to these products.

by to these products.

No license, express or implied, by estoppel or otherwise, to any intellectual property rights is granted by this document or by any conduct of Piher

No license, express or implied, by estoppel or otherwise, to any intellectual property rights is granted by this document or by any conduct of Piher.
The products shown herein are not designed for use in medical, life-asving, or life-sustaining applications unless otherwise expressly indicated for use in such applications to unless or life-sustaining applications unless otherwise expressly indicated for use in such applications do so entirely at their own risk and agree to fully indemnity Piher for any damages arising or resulting from such use or sale. Please contact authorized Phier personnel to obtain written terms and conditions reparding for such applications.
Product names and markings noted herein may be trademarks of their respective owners. Information contained in and/or attached to this catalogue may be subject to export control regulations of the European Community. USA, or other countries. Each recipient of this document is responsible to ensure that usage and/or transfer of any information contained in this document complies with all relevant export control regulations. If you are in any doubt about the export control restrictions that apply to this information, please contact the sender immediately. For any Piher Exports, Note: All products? Intendiously exports and products are in accordance with the Export Administration Regulations. Diversion contrary to US law is prohibited.

CONTACT

Piher Sensing Systems Polígono Industrial Municipal Vial T2, Nº22

31500 Tudela Spain

sales@piher.net

+34 948 820 450 Europe: Americas: +1 636 251 0855 Asia Pacific: +65 9641 8886 +91 9538 686 586 India: