

## **500W Medical ATX Power Supplies**



### MPE SERIES

#### **FEATURES**

- · Design comply with IEC 60601-1 & IEC60950-1
- · BF Class insulation
- · 30A heavy load driving on +3.3V & +5V outputs

#### SAFETY STANDARD APPROVAL







#### **DESCRIPTION**

This series of AC/DC switching power supplies in a standard ATX form factor 140 x 150 x 86 mm are capable of delivering 400 or 500 watts continuous power. PSU build in DC/DC converter at +3.3V and +5V output rails to enhance load regulation.

### **INPUT SPECIFICATIONS**

Input voltage: 90-264 VAC Input frequency: 47-63 Hz

Input current:

6 A (rms) @115Vac, 60Hz FSP400-70MPF

> 3 A (rms) @ 230Vac, 50Hz 8 A (rms) @1115Vac, 60Hz

FSP500-70MPE: 4 A (rms) @ 230Vac, 50Hz

Earth leakage current: 300 μA max. @ 264 VAC, 63 Hz

#### **OUTPUT SPECIFICATIONS**

Output voltage/current: See rating chart. Maximum output power: See rating chart. Ripple and noise: See rating chart

Protection

OVP: +3.3V, +5V & +12V, Latch off OCP, Shorted: +3.3V, +5V & +12V, Latch off +5Vsb, -12V, -5V, Auto-recovery

#### **ENVIRONMENTAL SPECIFICATIONS**

Operating temperature: 0°C to +50°C Storage temperature: -20°C to +80°C

Relative humidity: 10% to 95% non-condensing

Derate from 100% at +50°C linearly to 50% Derating:

conditions

at +70°C, applicable to forced-air cooling

**GENERAL SPECIFICATIONS** 

Power factor: 0.9 minimum Efficiency: 78% minimum

20 mS minimum at 115VAC Hold-up time:

20 mS minimum at 230 VAC ±1% maximum at full load

Line regulation: Inrush current: 40 A @115 VAC at 25°C cold start

60 A @ 230 VAC at 25°C cold start

Withstand voltage: 4000 VAC from input to output (2 MOPP)

1500 VAC from input to ground (1 MOPP)

1500 VAC from output to ground

MTBF: 100,000 hours at full load & 25°C ambient, calculated

per MIL-HDBK- 217

EMC Performance (IEC60601-1-2)

EN55011/ EN55022: Class B conducted, Class B radiated Class B conducted, Class B radiated FCC / VCCI: EN61000-3-2: Harmonic distortion, Class D

FN61000-3-3: Line flicker

FN61000-4-8:

EN61000-4-2: ESD, ±8 KV air and ±6 KV contact EN61000-4-3: Radiated immunity, 10 V/m EN61000-4-4: Fast transient/burst, ±2 KV EN61000-4-5: Surge, ±1 KV diff., ±2 KV com. EN61000-4-6: Conducted immunity, 10 Vrms

EN61000-4-11: Voltage dip immunity,

> 30% reduction for 500 ms, 60% reduction for 100 ms >95% reduction for 10 ms

Magnetic field immunity, 30 A/m

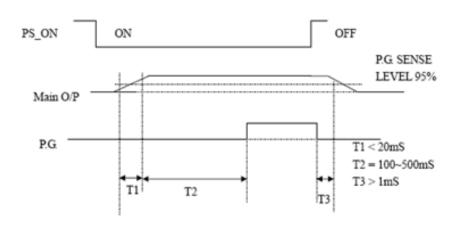


# **500W Medical ATX Power Supplies**

#### **OUTPUT VOLTAGE/CURRENT RATING CHART**

Rating	Rating FSP400-70MPE		FSP500-70MPE		Load	Discrete 0 Mail *2
Outputs	Mini. Load	Maxi. Load	Mini. Load	Maxi. Load	Regulation	Ripple & Noise *2
+3.3 V	0.1 A	32 A	0.1 A	32 A	±5%	50 mV P-P
+ 5 V	0.1 A	30 A	0.2 A	30 A	±5%	50 mV P-P
+12 V1	0.2 A	18 A	0.1 A	18 A	±5%	120 mV P-P
+12 V2	0 A	18 A	0.3 A	18 A	±5%	120 mV P-P
- 5 V *1	0 A	0.2 A	0 A	0.2 A	±5%	100 mV P-P
-12 V	0 A	0.8 A	0 A	0.8 A	±5%	120 mV P-P
+5 Vsb	0 A	3 A	0 A	3 A	±5%	50 mV P-P
+3.3 V & +5 V Combine Output Power	180W Maxi.		180W Maxi.			
+12V Total Output Power	32A Maxi.		36A Maxi.			
Total Output Power	400W		500W			

#### **INTERFACE SIGNALS**



1. T1 : RISETIME < 20 Ms

2. T2 : POWER GOOD DELAY TIME 100  $\sim$  500 mS

3. T3: POWER FAIL DELAY TIME > 1 mS

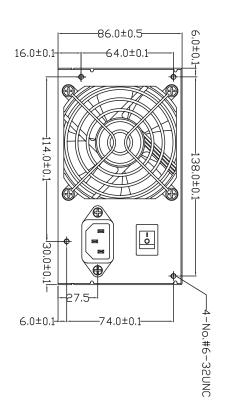
<sup>1. -5</sup>V is not for standard model but upon request.

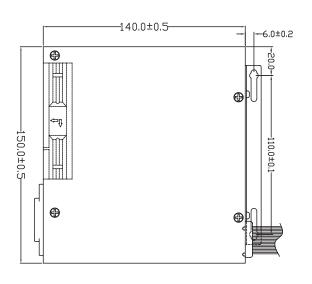
<sup>2.</sup> Ripple and noise measurements shall be made under all specified load conditions through a single pole low pass filter with 20MHz cutoff frequency. Outputs shall bypassed at the connector with a 0.1uF ceramic disk capacitor and a 10uF electrolytic capacitor to simulate system loading.

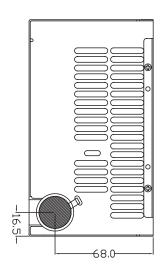


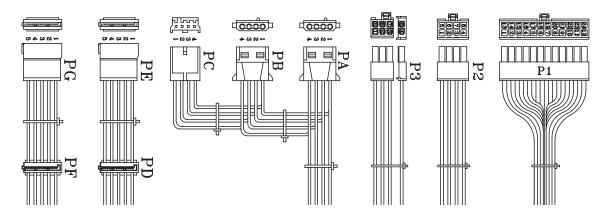
# **500W Medical ATX Power Supplies**

#### **MECHANICAL SPECIFICATIONS**









No.	Output Connectors	Cable Length	Connector No.	Output connectors (equivalent)
P1	Mother board 24 pin	500 mm	1	MOLEX 39-01-2240
P2	CPU 8 pin	500 mm	2	MOLEX 39-01-2080
P3	PCI-e 6+2 pin	500 mm	1	WST P8-I42002K21B-B
PD,PE,PF,PG	SATA	500+150 mm	2 + 2	MOLEX SD-67926-0011 + SD-67582-0011
PA, PB, PC	PATA + Floppy con.	500+150+150 mm	1 + 1 +1	AMP 1-480424-0 + AMP 171822-4

Weight: 1.774 Kg