



FSP050(60)-DAAN3 Series

FEATURES

- · Meet IEC 62368-1 & IEC 60950-1
- Meet Energy Efficiency DOE Level VI
- Meet Code of Conduct Version 5 Tier 2
- · High Reliability

INPUT SPECIFICATIONS

N/A

Efficiency: See rating chart Power turn-on time At 100Vac / full load, output voltage shall remain

remain regulation \geq 10ms

- · EMC Standard: EN55032/ EN55024 Class B
- Over Current Protection
- · Over Temperature Protection
- · Over Voltage Protection

SAFETY STANDARD APPROVAL



regulation \leq 3Sec At 100Vac or 240Vac / full load, output voltage shall

100Vac, 240Vac / full load , Shall be less than the rating

DESCRIPTION

This product is an watts AC to DC adapter intended for use in This product is an 50~60 watts AC to DC adapter intended for use in IPC systems, embedded systems, IPC Systems, Embedded Systems, Printers, Monitors and POS Systems, etc. that have a high wattage demands. This adapter operates at 90 to 264 VAC input voltage. The unit meets CISPR32 EN55032 CLASS B, EN55024 and FCC PART 15B Class B emission limits, and is designed for ITE application.

Power factor:

Hold-up time:

Inrush current:

INPUT SPECIFICATIONS

90-264 VAC Input voltage: Input frequency: 47-63 Hz Input current: No load power consumption Touch current

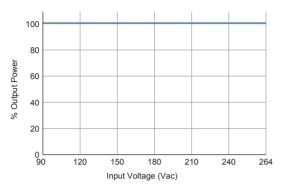
100Vac, 240Vac / full load \leq 1.0A 115Vac , 230Vac ≤ 0.075 W 264Vac / 50Hz ≤ 0.25 mA

OUTPUT SPECIFICATIONS

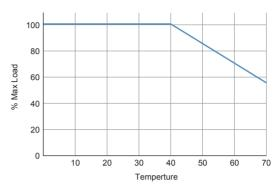
| OUTPUT SPECIFICATIONS | | iniusii current. | of adapter critical component (including rectifiers, fuse surge and current limiting device) |
|---|---|--|--|
| Output voltage/current: Total output power: | See rating chart See rating chart | Operating altitude: Withstand voltage: | |
| Protection: Over voltage: | The adapter will enter into shut down that means no output while over voltage | MTBF: EMC Performance | 100Vac, 240Vac / full load , 300,000 hours at 25°C, standard SR332 |
| | happened at output terminal that caused by internal fault, the output trip voltage shall not exceed 38 vlots. That will be return to normal state by AC reset. | ENC Performance EN55032 FCC VCCI EN61000-3-2 | Class B conducted, class B radiated Class B conducted, class B radiated Class B conducted, class B radiated Meet class A |
| Short circuit & Over current: | When an internal fault occurs,or an external fault is applied to the output, the power suppy shall shut down and enter auto-recovery mode. | EN61000-3-3 EN61000-4-2 | Meet regulation Air discharge: ±8 KV,contact discharge: ±4KV, meet criterion A |
| Over temperature: | The power supply will enter into shut down while the abnormal thermal rise occurs. That will be return to normal state by AC reset. Shutdown and no damage | EN61000-4-4 EN61000-4-5 EN61000-4-6 EN61000-4-8 EN61000-4-11 | 80 ~1000 MHz,3V/m,80% AM(1kHz), meet criterion A Impulse: ±1kV applied to L,N,meet criterion A ±1kV applied differential mode, ±2kV applied common mode.meet criterion A |
| Brown-out | | | 0.15 ~ 80 MHz,3Vrms,80% AM(1kHz),meet criterion A 50 Hz or 60Hz,1A/m,meet criterion A |
| Environment Working TEMP. Storage TEMP. Working Humidity Storage Humidity | 0~70°C (> 40°C de-rating) -20~+80°C 20~80% RH non-condensing 10~90% RH non-condensing | Power de-rating: | Voltage Dips : >95% reduction for 0.5 period,meet criterion B 30% reduction for 25 period,meet criterion C Voltage Interruptions : >95% reduction for 250 period,meet criterion C 100Vac or 240Vac, 0°C to 40°C, 100% load, 50°C, 85% load, 60°C, 70% load, 70°C, 55% load (Shall be less than |
| | | | the rating of adapter critical component , follow FSP specification (adapter)) |



INPUT VOLTAGE DERATING CURVE





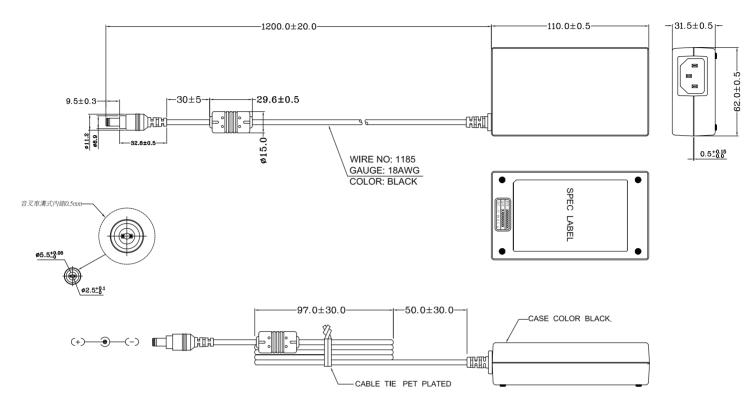


OUTPUT VOLTAGE/CURRENT RATING CHART

| Model | Output Voltage | Output Current | AC Inlet | Efficiency | |
|--------------|-------------------|-------------------|----------|---------------|-----------------|
| | | | | DOE(Level VI) | CoC V5 (Tier 2) |
| FSP050-DAAN3 | 24V | 2.08A | C14 | ≧88% | ≧89% |
| FSP060-DAAN3 | 24V | 2.5A | C14 | ≧88% | ≧89% |

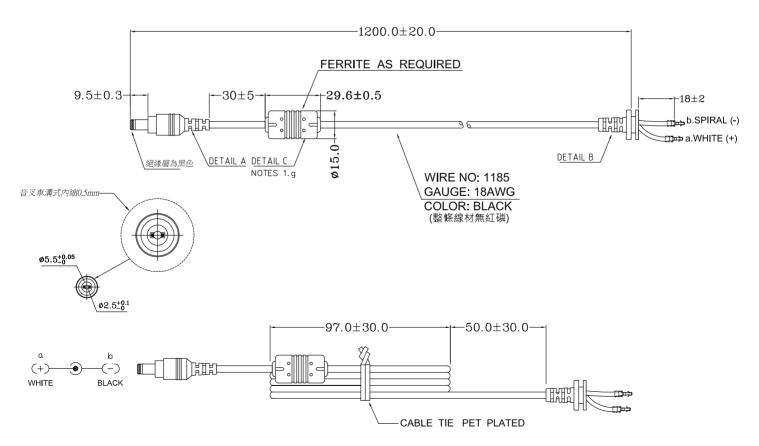


MECHANICAL SPECIFICATIONS



CONNECTOR SPECIFICATIONS

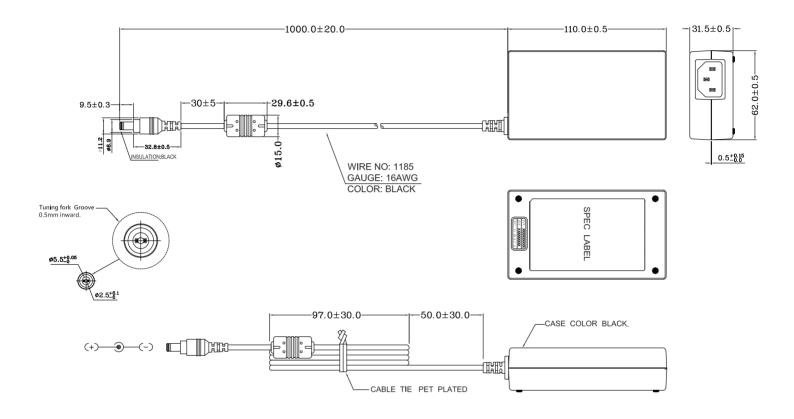
3



© 2021 FSP Group. All Rights Reserved. All trademarks are registered to their respective owners. 2021.12 spec



MECHANICAL SPECIFICATIONS FSP060-DAAN3



NOTES:

4

1. DC connector might be varied, please check with your FSP representative.