### 90W Adapter

### FSP090-AxxN3 Series



### FSP090-AxxN3 Series

### **FEATURES**

- · Certified IEC 62368-1 & CB 60950-1
- · Meet USA EISA 2007
- Meet Energy Efficiency DOE Level VI
- Meet Code of Conduct Version 5 Tier 2
- High Reliability
- · Low Profile
- **Over Current Protection**
- **Over Temperature Protection**
- · Over Voltage Protection
- · With PFC Circuit

#### SAFETY STANDARD APPROVAL











### **DESCRIPTION**

This product is a 90 watts AC to DC adapter intended for use in IPC systems, embedded systems, printers, monitors, POS systems and PoE application, that have a high wattage demands. This adapter operates at 90 to 264 VAC input voltage. The unit meets CISPR32 EN55032 CLASS B, EN55024 and FCC PART 15B Class B emission limits, and is designed for ITE application.

### **INPUT SPECIFICATIONS**

90-264 VAC Input voltage: Input frequency: 47-63 Hz

Input current: 100Vac, 240Vac / full load ≤ 1.2A 115Vac , 230Vac  $\leq$  0.5W 264Vac / 50Hz  $\leq$  0.25mA No load power consumption Touch current:

### **OUTPUT SPECIFICATIONS**

Output voltage/current: See rating chart

90W Total output power: Protection:

The adapter will enter into shut down Over voltage:

that means no output while over voltage happened at output terminal that caused by internal fault, the output trip voltage shall not exceed 29/35/60/65\* volts. That will be return to normal state by AC

reset.

Short circuit & When an internal fault occurs, or an Over current: external fault is applied to the power

supply, such that an overload or short circuit is applied to the output, the power supply shall shut down and enter

auto-recovery mode.

The power supply will enter into shut Over temperature: down while the abnormal thermal rise

occurs. That will be return to normal

state by AC reset. Brown-out Set at 60Vac~70Vac

Environment

0~70°C (> 40°C de-rating) Working TEMP.

Storage TEMP -20~+80°C

Working Humidity 20~80% RH non-condensing 10~90% RH non-condensing Storage Humidity

### **INPUT SPECIFICATIONS**

115Vac, 230Vac / full load ≧ 0.9 Power factor:

Provisions for adding harmonic reduction per EN

61000-3-2 must be present.

Efficiency: See rating chart

Power turn-on time At 100Vac / full load, output voltage shall remain

Hold-up time: regulation  $\leq$  3Sec

At 100Vac or 240Vac / full load, output voltage shall Inrush current:

remain regulation ≥10ms

100Vac, 240Vac / full load, Shall be less than the rating

of adapter critical component (including rectifiers, fuse

Operating altitude: surge and current limiting device) Withstand voltage: 5000 meters above sea level

Between AC input and secondary applied DC 4242V,test time 1 minute, cut off current shall be less than 10mA MTBF:

100Vac, 240Vac / full load , 300,000 hours at 25°C,

EMC Performance: standard SR332

EN55032

FN61000-4-8

FCC Class B conducted, class B radiated VCCI Class B conducted, class B radiated EN61000-3-2 Class B conducted, class B radiated

EN61000-3-3 Meet class D EN61000-4-2 Meet regulation

Air discharge: ±15 KV,contact discharge: ±8KV, meet EN61000-4-3

criterion A

80 ~1000 MHz,3V/m,80% AM(1kHz), meet criterion A Impulse: ±1kV applied to L,N,meet criterion A FN61000-4-4 FN61000-4-5 ±1kV applied differential mode, ±2kV applied common EN61000-4-6

mode, meet criterion A

0.15 ~ 80 MHz,3Vrms,80% AM(1kHz),meet criterion A EN61000-4-11

50 Hz or 60Hz,1A/m,meet criterion A

Voltage Dips

>95% reduction for 0.5 period, meet criterion B 30% reduction for 25 period, meet criterion C

Power de-rating: Voltage Interruptions

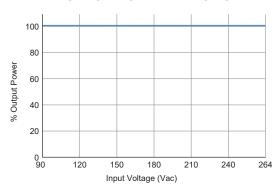
>95% reduction for 250 period,meet criterion C 100Vac or 240Vac, 0°C to 40°C, 100% load, 50°C, 85% load, 60°C, 70% load, 70°C, 55% load (Shall be less than the rating of adapter critical component, follow FSP

specification (adapter))

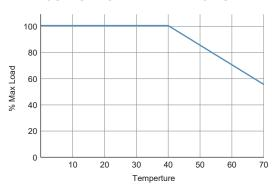


# 90W Adapter FSP090-AxxN3 Series

### **INPUT VOLTAGE DERATING CURVE**



### **OUTPUT POWER DERATING CURVE**



### **OUTPUT VOLTAGE/CURRENT RATING CHART**

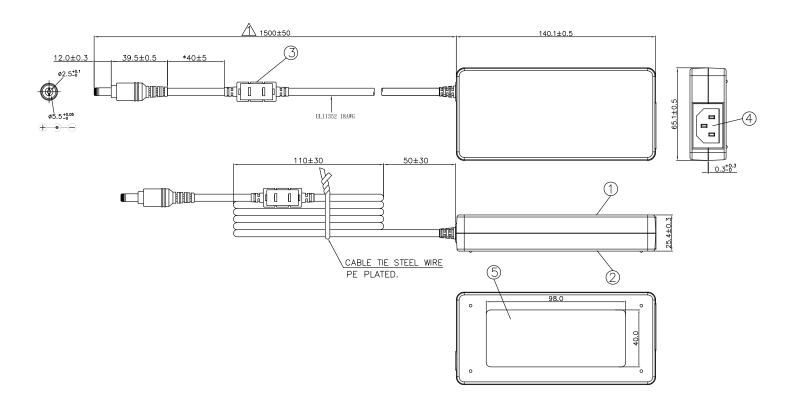
Model	Output Voltage	Output Current	AC Inlet	Efficiency		Over Voltage
				DOE(Level VI)	CoC V5 (Tier 2)	Protection
FSP090-ABAN3	19V	4.74A	C14	≥88%	≧89%	29 Volts
FSP090-ABBN3	19V	4.74A	C6			
FSP090-AAAN3	24V	3.75A	C14			35 Volts
FSP090-AABN3	24V	3.75A	C6			
FSP090-AFAN3	48V	1.88A	C14			60 Volts
FSP090-AFBN3	48V	1.88A	C6			
FSP090-AWAN3	54V	1.67A	C14			65 Volts
FSP090-AWBN3	54V	1.67A	C6			

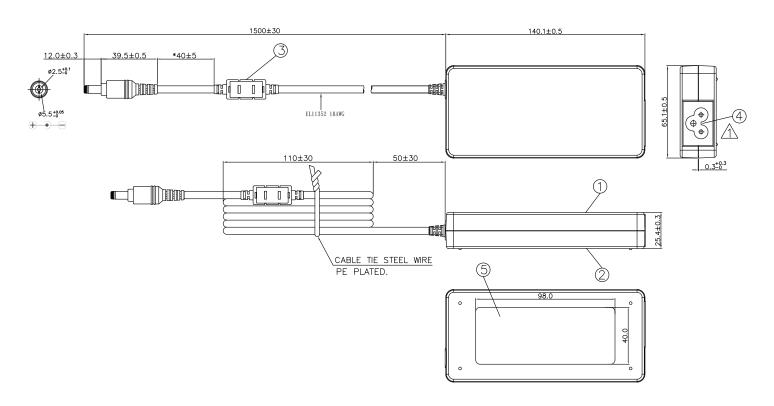


## 90W Adapter

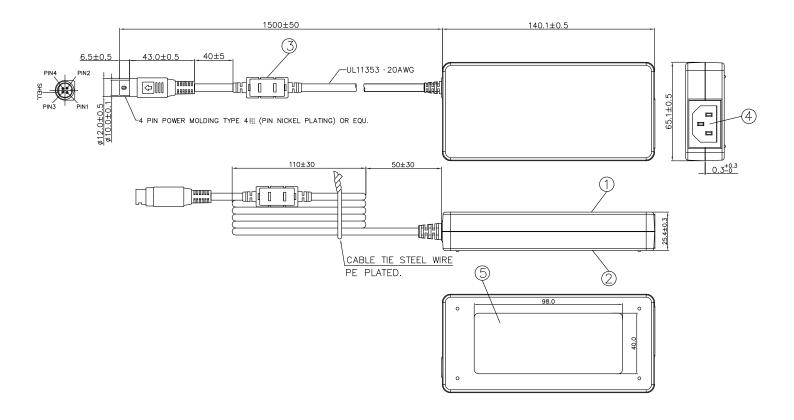
FSP090-AxxN3 Series

### **MECHANICAL SPECIFICATIONS**





## CONNECTOR SPECIFICATION FSP090-AWAN3



DIN PLUG	POLARITY	COLOR	
P1 P2	VO( + )	WHITE	
SHIELD		BLACK	
P3	GND( - )		
P4			

### NOTES

1. DC connector might be varied, please check with your FSP representative.