

TECHNICAL DATASHEET

270W Adapter

FSP270-RXAN3



FSP270-RXAN3 Series

FEATURES

- · Certified IEC 62368-1 & CB 60950-1
- · Meet USA EISA 2007
- Meet Energy Efficiency DOE Level VI
- Meet Code of Conduct Version 5 Tier 2
- · High Reliability
- · Low Profile
- **Over Current Protection**
- Over Temperature Protection
- · Over Voltage Protection
- · With PFC Circuit

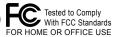
SAFETY STANDARD APPROVAL











DESCRIPTION

This product is a 240~270 watts AC to DC adapter intended for use in IPC systems, embedded systems, printers, monitors, Charging system and POS systems, that have a high wattage demands. This adapter operates at 90 to 264 VAC input voltage. The unit meets CISPR32 EN55032 CLASS B, EN55024 and FCC PART 15B Class B emission limits, and is designed for ITE application.

INPUT SPECIFICATIONS

90-264 VAC Input voltage: Input frequency: 47-63 Hz

Input current: 100Vac, 240Vac / full load \leq 1.2A 115Vac , 230Vac \leq 0.5W 264Vac / 50Hz \leq 0.25mA No load power consumption Touch current:

OUTPUT SPECIFICATIONS

Output voltage/current: See rating chart Total output power: See rating chart

Protection: Over voltage:

The adapter will enter into shut down that means no output while over voltage happened at output terminal that caused by internal fault, the output trip voltage shall not exceed 29/37* volts. That will

be return to normal state by AC reset. Short circuit & When an internal fault occurs, or an Over current: external fault is applied to the power supply, such that an overload or short circuit is applied to the output, the

Over temperature: power supply shall shut down and enter auto-recovery mode.

The power supply will enter into shut down while the abnormal thermal rise Brown-out occurs. That will be return to normal

state by AC reset. Set at 60Vac~70Vac Environment

Working TEMP. Storage TEMP.

Working Humidity 0~70°C (> 40°C de-rating) -20~+80°C Storage Humidity

20~80% RH non-condensing 10~90% RH non-condensing

INPUT SPECIFICATIONS

115Vac, 230Vac / full load ≧ 0.9 Power factor:

Provisions for adding harmonic reduction per EN

61000-3-2 must be present.

Efficiency: See rating chart

Power turn-on time At 100Vac / full load, output voltage shall remain

regulation \leq 3Sec

Hold-up time: At 100Vac or 240Vac / full load, output voltage shall

remain regulation ≥10ms

Inrush current: 100Vac, 240Vac / full load, Shall be less than the rating

of adapter critical component (including rectifiers, fuse

surge and current limiting device)

Operating altitude: 5000 meters above sea level

Between AC input and secondary applied DC 4242V,test Withstand voltage: time 1 minute, cut off current shall be less than 10mA MTBF:

100Vac, 240Vac / full load, 300,000 hours at 25°C,

standard SR332

EMC Performance:

EN55032 Class B conducted, class B radiated FCC Class B conducted, class B radiated Class B conducted, class B radiated VCCI

EN61000-3-2: Meet class D EN61000-3-3: Meet regulation

Air discharge: ±15 KV,contact discharge: ±8KV,meet EN61000-4-2:

criterion A

80~1000 MHz,3V/m,80% AM(1kHz),meet criterion A FN61000-4-3: Impulse: ± 1kV applied to L,N,meet criterion A FN61000-4-4 ± 1kV applied differential mode, meet criterion A, ± 2kV EN61000-4-5:

applied common mode, meet criterion A

0.15 ~ 80 MHz,3Vrms,80% AM(1kHz),meet criterion A EN61000-4-6:

FN61000-4-81 50 Hz or 60Hz,1A/m,meet criterion A

Voltage Dips FN61000-4-11:

>95% reduction for 0.5 period, meet criterion A 30% reduction for 25 period, meet criterion B

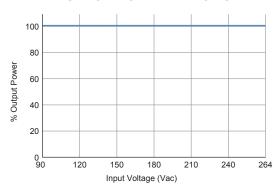
Voltage Interruptions

>95% reduction for 250 period,meet criterion B 100Vac or 240Vac,0°C to 40°C,100% load,50°C,80% Power de-rating: load,60°C,60% load,70°C,50% load (Shall be less than the

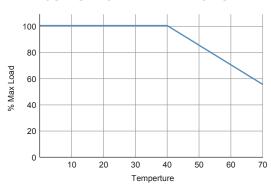
rating of adapter critical component, follow FSP

specification (adapter))

INPUT VOLTAGE DERATING CURVE



OUTPUT POWER DERATING CURVE

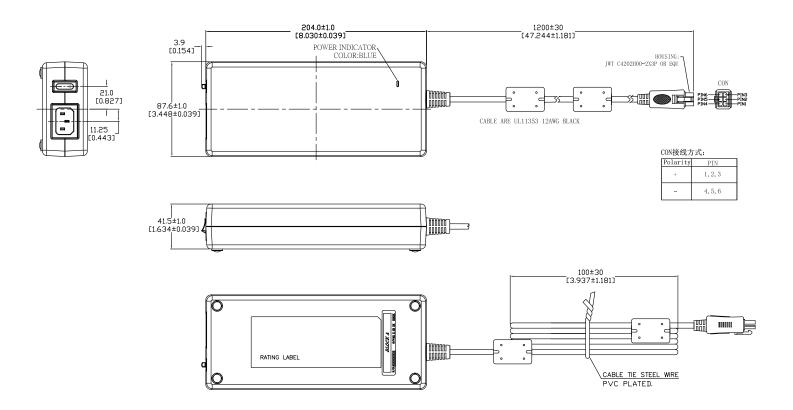


OUTPUT VOLTAGE/CURRENT RATING CHART

Model	Output Voltage	Output Current	Wattage	AC Inlet	Efficiency	
					DOE(Level VI)	CoC V5 (Tier 2)
FSP270-RHAN3	12V	20A	240W	C14	≧88%	≧89%
FSP270-RBAN3	19V	14.21A	270W	C14	≧88%	≧89%
FSP270-RAAN3	24V	11.25A	270W	C14	≧88%	≧89%
FSP270-RFAN3	48V	5.62A	270W	C14	≧88%	≧89%
FSP270-RWAN3	54V	5A	270W	C14	≧88%	≧89%



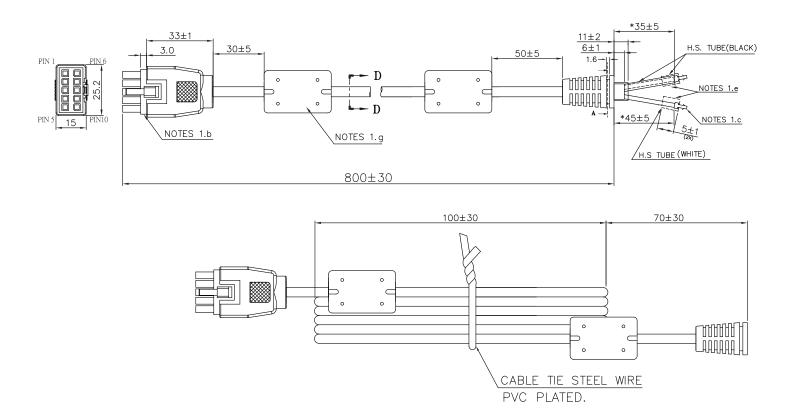
MECHANICAL & AC CONNECTOR SPECIFICATIONS





270W Adapter FSP270-RXAN3

FSP270-RHAN3 DC Connector Specifications



PIN CHART

DIN plug	Polarity	Color
PIN 1 ~ PIN 5	Vo(+)	White
PIN 6 ~ PIN 10	Vo(+)	Black

Note: DC connector might be varied, please check with your FSP representative.