



SURFACE MOUNT SWITCHING DIODES

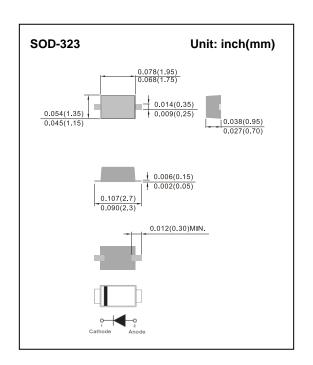
Voltage 100 V Power 250mW

Features

- Fast switching speed.
- Surface mount package Ideally Suited for Automatic insertion
- Electrically Identical to Standard JEDEC
- High Conductance
- AEC-Q101 qualified
- Lead free in compliance with EU RoHS 2.0
- Green molding compound as per IEC 61249 standard

Mechanical Data

- Case: SOD-323, plastic
- Terminals: Solder plated, solderable per MIL-STD-750, Method 2026
- Polarity: Color band denotes cathode end
- Approx. Weight: 0.00014 ounces, 0.0041 grams



Maximum Ratings (T_A=25°C unless otherwise noted)

PARAMETER		SYMBOL	1N4148WS-AU	UNIT	
Marking code		-	A2	-	
Reverse voltage		VR	75	V	
Maximum dc blocking voltage		VDC	75	V	
Peak reverse voltage		VRM	100	V	
RMS voltage		VRMS	50	V	
Maximum average forward current at T _A =25°C		I F(AV)	200	mA	
Peak forward surge current	0.001ms 10ms 1s	Iғsм	4 1.5 0.5	А	
Power dissipation derate above 25°C		Po	250	mW	
Maximum forward voltage		VF	0.715@1mA 0.855@10mA 1@50mA 1.25@150mA	V	
Maximum dc reverse current at rated dc blocking voltage		lR	0.025@20V 2.5@75V	μА	
Junction capacitance Measured at 1MHz and applied VR=0V		Cı	1.5	pF	
Maximum reverse recovery time	(Note 3)	Trr	4	ns	
Typical thermal resistance	(Note 1) (Note 2) (Note 4)	Reja Reja Rejc	500 650 280	°C/W	
Operating and storage temperature range	(Note 4)	RøJL TJ, TSTG	400 -55 to +150	°C	

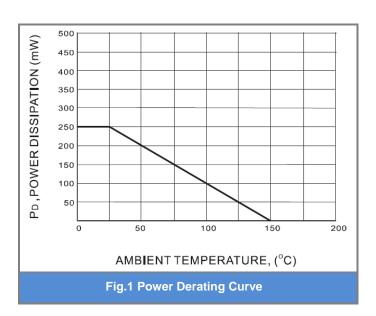
Note: 1. Mounted on a FR4, single-sided copper, with 50 x 15mm PCB.

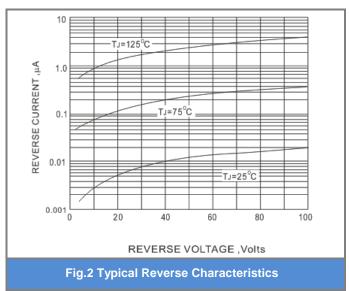
- 2. Mounted on a FR4, single-sided copper, with mini pad.
- 3. From IF=10mA to IR=1mA, VR=6Volts, R_L =100 Ω .
- 4. Mounted on a FR-4 PCB, single-sided copper, mini pad, with 100cm² copper pad area.

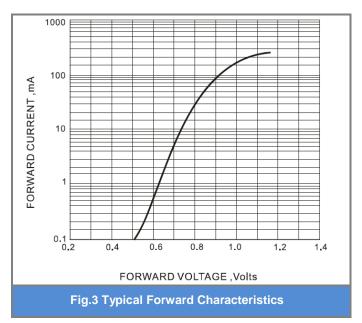




TYPICAL CHARACTERISTIC CURVES







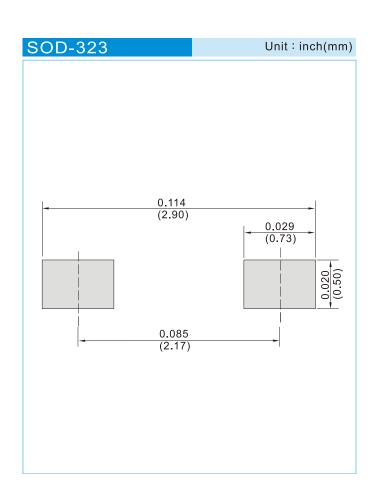




Part No Packing Code Version

Part No Packing Code	Package Type	Packing Type	Marking	Version	
1N4148WS-AU_R1_000A1	SOD-323	5K pcs / 7" reel	A2	Halogen free	
1N4148WS-AU_R2_000A1	SOD-323	12K pcs / 13" reel	A2	Halogen free	

Mounting Pad Layout







Disclaimer

- Reproducing and modifying information of the document is prohibited without permission from Panjit International Inc..
- Panjit International Inc. reserves the rights to make changes of the content herein the document anytime without notification. Please refer to our website for the latest document.
- Panjit International Inc. disclaims any and all liability arising out of the application or use of any product including damages incidentally and consequentially occurred.
- Panjit International Inc. does not assume any and all implied warranties, including warranties of fitness for particular purpose, non-infringement and merchantability.
- Applications shown on the herein document are examples of standard use and operation. Customers are responsible in comprehending the suitable use in particular applications. Panjit International Inc. makes no representation or warranty that such applications will be suitable for the specified use without further testing or modification.
- The products shown herein are not designed and authorized for equipments relating to human life and for any applications concerning life-saving or life-sustaining, such as medical instruments, aerospace machinery et cetera. Customers using or selling these products for use in such applications do so at their own risk and agree to fully indemnify Panjit International Inc. for any damages resulting from such improper use or sale.

•	Since Panjit uses le	ot number as the	tracking hase	nlease provide th	e lot number for	tracking when	complaining
•		or number as the	uackiila basc.	DICASC DIOVIGE III	C IOL HUHIDOI IOL	Hacking wilch	COLLIDIGITIO