



SURFACE MOUNT SCHOTTKY BARRIER RECTIFIERS

Voltage

40~200 V

Current

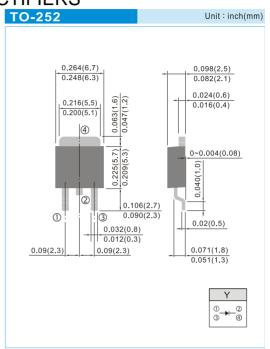
3 A

Features

- Plastic package has Underwriters Laboratory Flammability Classification 94V-O.
- For surface mounted applications in order to optimize board space
- Low power loss, High efficiency
- High surge capacity
- For use in low voltage, high frequency inverters free wheeling, and polarity protection applications
- Lead free in compliance with EU RoHS 2011/65/EU directive.
- Green molding compound as per IEC61249 Std..(Halogen Free)

Mechanical Data

- Case: TO-252 Molded plastic
- Terminals: Solder plated, solderable per MIL-STD-750, Method 2026
- Polarity: As marking
- Approx. Weight: 0.0104 ounces, 0.297 grams
- Marking: Part number



Maximum Ratings (T_A=25°C unless otherwise noted)

PARAMETER		SYMBOL	BD340YS	BD345YS	BD350YS	BD360YS	BD380YS	BD390YS	BD3100YS	BD3150YS	BD3200YS	UNIT
Maximum repetitive peak reverse voltage		V_{RRM}	40	45	50	60	80	90	100	150	200	V
Maximum rms voltage		V_{RMS}	28	31.5	35	42	56	63	70	105	140	V
Maximum dc blocking voltage		V_R	40	45	50	60	80	90	100	150	200	V
Maximum average forward rectified current		I _{F(AV)}	3								Α	
Peak forward surge current : 8.3ms single half sine-wave superimposed on rated load		I _{FSM}	75								А	
Maximum forward voltage at 3A (Note 1)		V_{F}	0.7 0.74 0.8		0.9		V					
Maximum dc reverse current at rated dc blocking voltage	T _J =25 °C T _J =100 °C	I _R	0.05 20							mA		
Typical thermal resistance (Note 2)		$R_{\Theta JL}$ $R_{\Theta JA}$	20 75								°C/W	
Operating junction and storage temperature range		T_J, T_STG	-55 to +150 -65 to +175						°C			

Note:

- 1. Pulse Test with PW=300μsec, 1% Duty Cycle
- Mounted on P.C. Board with 8mm² (0.013mm thick) copper pad areas.





RATING AND CHARACTERISTIC CURVES

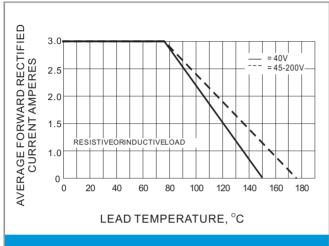


Fig.1- FORWARD CURRENT DERATING CURVE

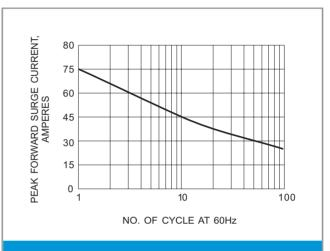


Fig.2- MAXIMUM NON - REPETITIVE SURGE CURRENT

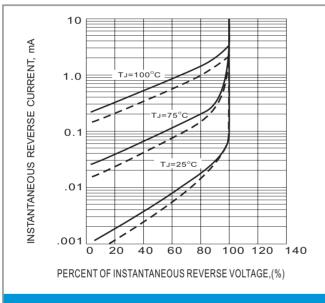


Fig.3- TYPICAL REVERSE CHARACTERISTICS

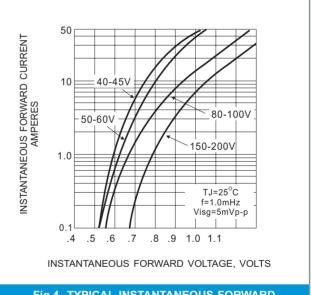
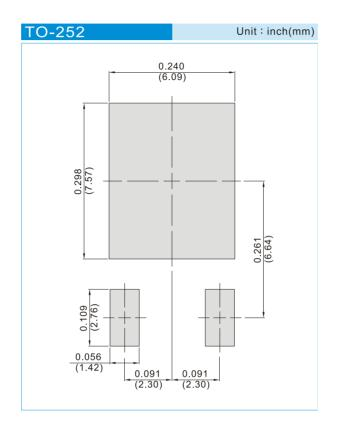


Fig.4- TYPICAL INSTANTANEOUS FORWARD CHARACTERISTICS





MOUNTING PAD LAYOUT



ORDER INFORMATION

Packing information
 T/R – 3K per 13" plastic Reel

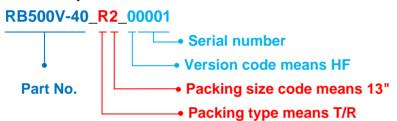




Part No_packing code_Version

BD340YS_L2_00001 BD340YS_S2_00001

For example:



Packing Code XX					Version Code XXXXX				
Packing type	1 st Code	Packing size code	2 nd Code	HF or RoHS	1 st Code	2 nd ~5 th Code			
Tape and Ammunition Box (T/B)	A	N/A	0	HF	0	serial number			
Tape and Reel (T/R)	R	7"	1	RoHS	1	serial number			
Bulk Packing (B/P)	В	13"	2						
Tube Packing (T/P)	Τ.	26mm	X						
Tape and Reel (Right Oriented) (TRR)	S	52mm	Y						
Tape and Reel (Left Oriented) (TRL)	٦	PANASERT T/B CATHODE UP (PBCU)	U						
FORMING	F	PANASERT T/B CATHODE DOWN (PBCD)	D						





Disclaimer

- Reproducing and modifying information of the document is prohibited without permission from Panjit International Inc..
- Panjit International Inc. reserves the rights to make changes of the content herein the document anytime without notification. Please refer to our website for the latest document.
- Panjit International Inc. disclaims any and all liability arising out of the application or use of any product including damages incidentally and consequentially occurred.
- Panjit International Inc. does not assume any and all implied warranties, including warranties of fitness for particular purpose, non-infringement and merchantability.
- Applications shown on the herein document are examples of standard use and operation. Customers
 are responsible in comprehending the suitable use in particular applications. Panjit International Inc.
 makes no representation or warranty that such applications will be suitable for the specified use
 without further testing or modification.
- The products shown herein are not designed and authorized for equipments requiring high level of reliability or relating to human life and for any applications concerning life-saving or life-sustaining, such as medical instruments, transportation equipment, aerospace machinery et cetera. Customers using or selling these products for use in such applications do so at their own risk and agree to fully indemnify Panjit International Inc. for any damages resulting from such improper use or sale.
- Since Panjit uses lot number as the tracking base, please provide the lot number for tracking when complaining.