



QUAD TVS/ZENER ARRAY FOR ESD AND LATCH-UP PROTECTION

This Quad TVS/Zener Array family have been designed to Protect Sensitive Equipment against ESD and to prevent Latch-Up events in CMOS circuitry operating in the 3.0Vdc. This TVS array offers an integrated solution to protect up to 4 data lines where the board space is a premium.

SPECIFICATION FEATURES

- 150W (8/20μs), 24W (10/1000μs) Power Dissipation
- Low Leakage Current, Maximum of 2µA at rated voltage
- Very Low Clamping Voltage
- IEC61000-4-2 ESD 20kV air, 15kV Contact Compliance
- Industry Standard Surface Mount Package SOT23-6L
- 100% Tin Matte Finish (RoHS Compliance)
- Lead free in compliance with EU RoHS 2.0
- Green molding compound as per IEC 61249 standard

APPLICATIONS

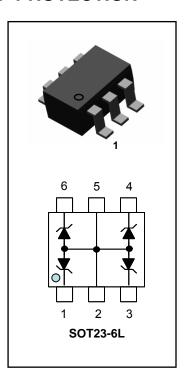
- Personal Digital Assistant (PDA)
- SIM Card Port Protection (Mobile Phone)
- Portable Instrumentation
- Mobile Phones and Accessories
- Memory Card Port Protection

MAXIMUM RATINGS (Per Device)

Rating	Symbol	Value	Units
Peak Pulse Power (8/20µs Waveform)	P _{pp}	150	W
ESD Voltage (HBM)	V _{ESD}	25	kV
Operating Temperature Range	TJ	-55 to +150	°C
Storage Temperature Range	T _{stg}	-55 to +150	°C

ELECTRICAL CHARACTERISTICS (Per Device) Tj = 25°C

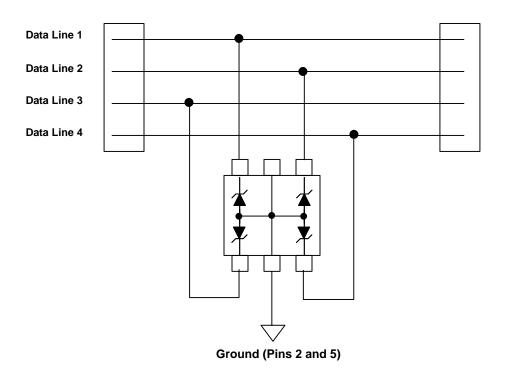
Parameter	Symbol	Conditions	Min	Typical	Max	Units
Reverse Stand-Off Voltage	V_{WRM}				3.0	V
Reverse Breakdown Voltage	V_{BR}	I _{BR} =1 mA	5.3	5.6	5.88	V
Reverse Leakage Current	I _R	V _R = 3.0V			2	μΑ
Clamping Voltage (8/20µs)	Vc	I _{pp} = 5 Amps			8	V
Clamping Voltage (8/20µs)	V _c	I _{pp} = 10 Amps			9.1	V
Off State Junction Capacitance	Cj	0 Vdc Bias f = 1MHz Between I/O pins and pin 2,5			265	pF
Off State Junction Capacitance	Cj	3 Vdc Bias f = 1MHz Between I/O pins and pin 2,5			160	pF

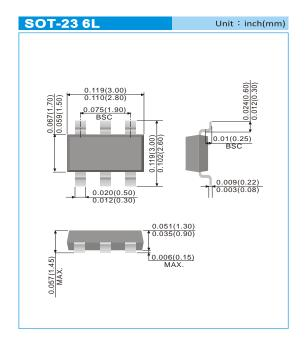


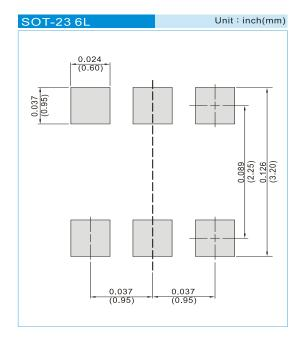




TYPICAL APPLICATION EXAMPLE AND PACKAGE DIMENSIONS












Part No_packing code_Version

PJQA5V6_R1_00001 PJQA5V6_R2_00001 PJQA5V6_S1_00001 PJQA5V6_S2_00001

For example:



Packing Code XX				Version Code XXXXX			
Packing type	1 st Code	Packing size code 2 nd C		HF or RoHS	1 st Code	2 nd ~5 th Code	
Tape and Ammunition Box (T/B)	A	N/A	0	HF	0	serial number	
Tape and Reel (T/R)	R	7"	1	RoHS	1	serial number	
Bulk Packing (B/P)	В	13"	2				
Tube Packing (T/P)	Т	26mm	X				
Tape and Reel (Right Oriented) (TRR)	S	52mm	Y				
Tape and Reel (Left Oriented) (TRL)	L	PANASERT T/B CATHODE UP (PBCU)	U				
FORMING	F	PANASERT T/B CATHODE DOWN (PBCD)	D		-		





Disclaimer

- Reproducing and modifying information of the document is prohibited without permission. from Panjit International Inc..
- Panjit International Inc. reserves the rights to make changes of the content herein the document anytime without notification. Please refer to our website for the latest document.
- Panjit International Inc. disclaims any and all liability arising out of the application or use of any product including damages incidentally and consequentially occurred.
- Panjit International Inc. does not assume any and all implied warranties, including warranties of fitness for particular purpose, non-infringement and merchantability.
- Applications shown on the herein document are examples of standard use and operation. Customers are responsible in comprehending the suitable use in particular applications. Panjit International Inc. makes no representation or warranty that such applications will be suitable for the specified use without further testing or modification.
- The products shown herein are not designed and authorized for equipments requiring high level of reliability or relating to human life and for any applications concerning life-saving or life-sustaining, such as medical instruments, transportation equipment, aerospace machinery et cetera. Customers using or selling these products for use in such applications do so at their own risk and agree to fully indemnify Panjit International Inc. for any damages resulting from such improper use or sale.
- Since Panjit uses lot number as the tracking base, please provide the lot number for tracking when complaining.

Page 4