



ESD Protection

Voltage

28 V

Features

- Bidirectional ESD protection of one line
- IEC61000-4-2(ESD): ±15kV Air, ±8kV Contact
- IEC61000-4-4(EFT): 20A(5/50nS)
- IEC61000-4-5(Lightning): 1A(8/20µS)
- Low leakage current, maximum of 0.5µA at rated voltage
- Lead free in compliance with EU RoHS2.0
 (2011/65/EU & 2015/865/EU directive)
- Green molding compound as per IEC61249 Std.(Halogen Free)

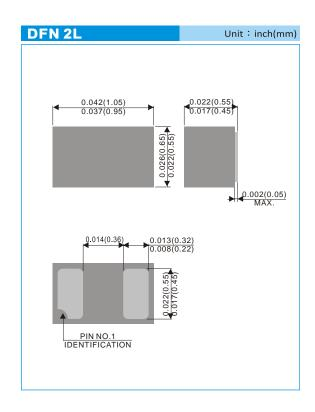
Mechanical Data

- · Case: DFN 2L, Plastic
- Terminals: Solderable per MIL-STD-750, Method 2026
- Approx. Weight: 0.00004 ounces, 0.0011 grams

Applications

- LED Backlight
- Mobile Phones and accessories
- Desktops, Servers and Notebook





Maximum Ratings

PARAMETER	SYMBOL	VALUE	UNITS	
ESD IEC61000-4-2(Air)		±15	kV	
ESD IEC61000-4-2(Contact)	V _{ESD}	<u>±</u> 8		
Operating Junction Temperature	TJ	-55 to +150	°C	
Storage Temperature Range	T _{STG}	-55 to +150	°C	





Electrical Characteristics

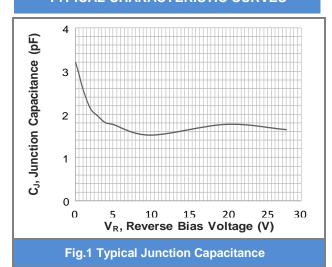
PARAMETER	SYMBOL	TEST CONDITION	MIN.	TYP.	MAX.	UNITS
Reverse Stand-Off Voltage (Note 1)	V_{RWM}	-	ı	ı	28	V
Reverse Breakdown Voltage	V_{BR}	I _{BR} =1mA	30		36	V
Reverse Leakage Current	I_R	V _R =28V	-	-	0.5	μА
Clamping Voltage	V_{CL}	I _{PP} =1A, t _P =8/20μs	-	-	50	V
Off State Junction Capacitance	CJ	0Vdc Bias f=1MHz	-	-	5	pF

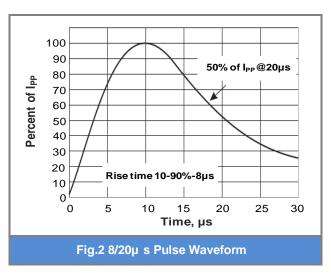
Note : 1. A transient suppressor is selected according to the working peak reverse voltage(V_{RWM}), which should be equal to or greater than the DC or continuous peak operation voltage level.





TYPICAL CHARACTERISTIC CURVES





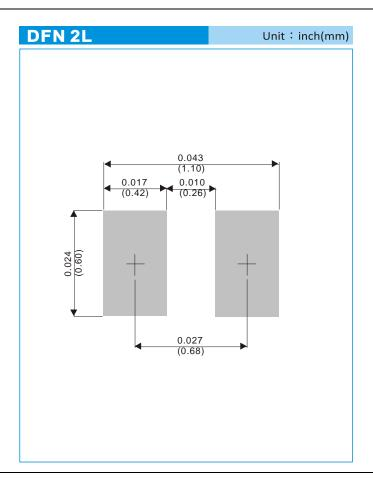




Part No Packing Code Version

Part No Packing Code	Package Type	Packing Type	Marking	Version
PJEC28VV5FN2_R1_00001	DFN 2L	8K / 7" Reel	VV	Halogen Free

MOUNTING PAD LAYOUT







Disclaimer

- Reproducing and modifying information of the document is prohibited without permission from Panjit International Inc..
- Panjit International Inc. reserves the rights to make changes of the content herein the document anytime without notification. Please refer to our website for the latest document.
- Panjit International Inc. disclaims any and all liability arising out of the application or use of any product including damages incidentally and consequentially occurred.
- Panjit International Inc. does not assume any and all implied warranties, including warranties of fitness for particular purpose, non-infringement and merchantability.
- Applications shown on the herein document are examples of standard use and operation. Customers are
 responsible in comprehending the suitable use in particular applications. Panjit International Inc. makes no
 representation or warranty that such applications will be suitable for the specified use without further testing or
 modification.
- The products shown herein are not designed and authorized for equipments requiring high level of reliability or relating to human life and for any applications concerning life-saving or life-sustaining, such as medical instruments, transportation equipment, aerospace machinery et cetera. Customers using or selling these products for use in such applications do so at their own risk and agree to fully indemnify Panjit International Inc. for any damages resulting from such improper use or sale.
- Since Panjit uses lot number as the tracking base, please provide the lot number for tracking when complaining.