



#### **VERY LOW CAPACITANCE ESD PROTECTION**

Voltage

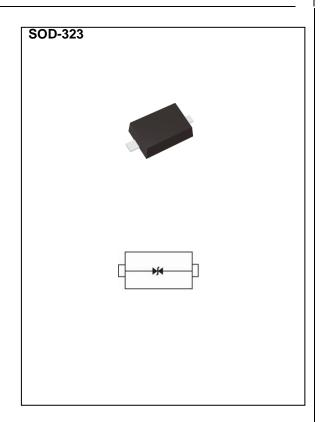
5 V

#### **Features**

- IEC61000-4-2(ESD): ± 15 kV Air, ± 8 kV Contact
   Compliance with the capability up to ± 30 kV
- IEC61000-4-4(EFT): 40 A (5/50 ns)
- IEC61000-4-5(Lightning): 3.5 A (8/20 uS)
- Low clamping voltage
- Lead free in compliance with EU RoHS 2.0
- Green molding compound as per IEC 61249 standard

#### **Mechanical Data**

- Case: Molded plastic, SOD-323
- Terminals: Solder plated, solderable per MIL-STD-750, Method 2026
- Approx. Weight: 0.00014 ounces, 0.0041 grams



## **Maximum Ratings and Thermal Characteristics** ( $T_A = 25$ $^{\circ}C$ unless otherwise noted)

PARAMETER	SYMBOL	LIMIT	UNITS	
ESD IEC61000-4-2(Air)	V	±30	137	
ESD IEC61000-4-2(Contact)	V <sub>ESD</sub>	±30	kV	
Typical Thermal Resistance	R <sub>θJA</sub> <sup>(1)</sup>	650	°C/W	
Operating Junction Temperature Range	T <sub>J</sub>	-55~150	°C	
Storage Temperature Range	T <sub>STG</sub>	-55~150	°C	





## **Electrical Characteristics** (T<sub>A</sub>=25 °C unless otherwise noted)

PARAMETER	SYMBOL	TEST CONDITION	MIN.	TYP.	MAX.	UNITS	
Reverse Stand-Off Voltage	V <sub>RWM</sub> <sup>(2)</sup>	-	-	-	5	V	
Snap-Break Voltage	$V_{SB}$	I <sub>SB</sub> =50mA	5	-	8	V	
Reverse leakage current	I <sub>R</sub>	V <sub>R</sub> =5V	-	-	0.1	μА	
Clamping Voltage	V <sub>CL</sub>	I <sub>PP</sub> =1A, t <sub>P</sub> =8/20μs	-	-	9	V	
		I <sub>PP</sub> =3.5A, t <sub>P</sub> =8/20μs	-	-	12.5		
Clamping Voltage TLP	V <sub>CL</sub> (3)	I <sub>PP</sub> =8A, t <sub>P</sub> =100ns	-	10	-	V	
		I <sub>PP</sub> =16A, t <sub>P</sub> =100ns	-	12	ı		
Dynamic Resistance	R <sub>DYN</sub>	t <sub>P</sub> =100ns	-	0.25	ı	Ω	
Off State Junction Capacitance	CJ	0Vdc Bias f=1MHz	-	-	6	pF	

#### NOTES:

- 1. Mounted on a FR4 PCB, Single-sided copper, mini pad.
- 2. A transient suppressor is selected according to the working peak reverse voltage(V<sub>RWM</sub>), which should be equal to or greater than the DC or continuous peak operation voltage level.
- 3. Testing using Transmission Line Pulse (TLP) conditions:  $Z0 = 50 \Omega$ ,  $t_P = 100 \text{ ns}$ .





#### **TYPICAL CHARACTERISTIC CURVES**

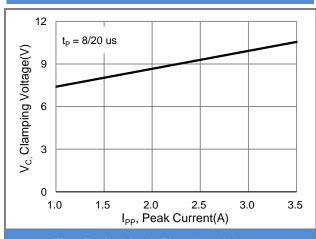


Fig.1 Typical Peak Clamping Voltage

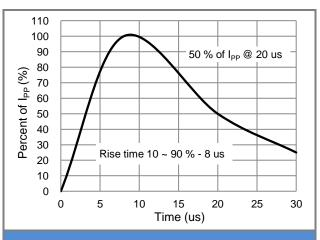


Fig.2 Pulse Waveform

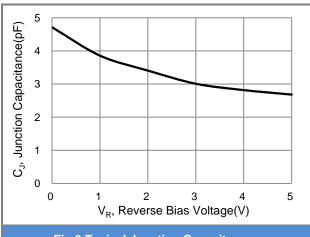
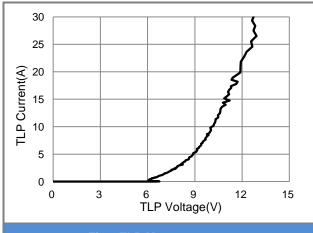


Fig.3 Typical Junction Capacitance



**Fig.4 TLP Measurement** 

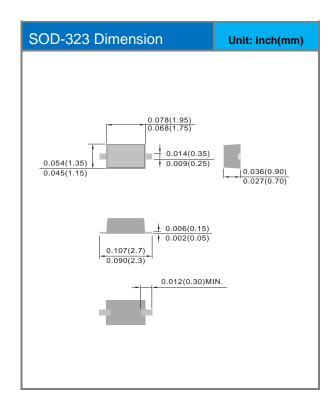


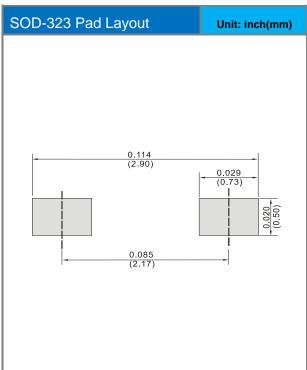


### **Part No Packing Code Version**

Part No Packing Code	Package Type	Packing Type	Marking	Version
PEC2605C1CS_R1_00001	SOD-323	5K / 7" Reel	2CS	Halogen Free

### **Packaging Information & Mounting Pad Layout**









### Disclaimer

- Reproducing and modifying information of the document is prohibited without permission from Panjit International Inc..
- Panjit International Inc. reserves the rights to make changes of the content herein the document anytime without notification. Please refer to our website for the latest document.
- Panjit International Inc. disclaims any and all liability arising out of the application or use of any product including damages incidentally and consequentially occurred.
- Panjit International Inc. does not assume any and all implied warranties, including warranties of fitness for particular purpose, non-infringement and merchantability.
- Applications shown on the herein document are examples of standard use and operation. Customers are
  responsible in comprehending the suitable use in particular applications. Panjit International Inc. makes no
  representation or warranty that such applications will be suitable for the specified use without further testing or
  modification.
- The products shown herein are not designed and authorized for equipments requiring high level of reliability or relating to human life and for any applications concerning life-saving or life-sustaining, such as medical instruments, transportation equipment, aerospace machinery et cetera. Customers using or selling these products for use in such applications do so at their own risk and agree to fully indemnify Panjit International Inc. for any damages resulting from such improper use or sale.
- Since Panjit uses lot number as the tracking base, please provide the lot number for tracking when complaining.