

DC COMPONENTS CO., LTD.

RECTIFIER SPECIALISTS

BY396 THRU BY399

FEATURES

- * Fast switching
- * Low Iwakage
- * Low forward voltage drop
- * High current capability
- * High current surge
- * High reliability

MECHANICAL DATA

* Case: Molded plastic

* Epoxy: UL 94V-0 rated flame retardant

* Lead: MIL-STD-202E, Method 208 guaranteed

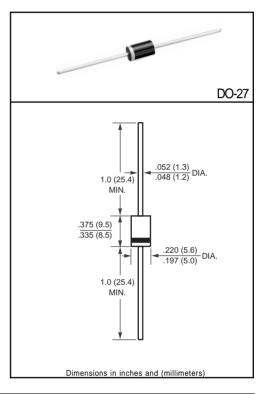
* Mounting position: Any

* Weight: 1.18 gram approx.

MAXIMUM RATINGS AND ELECTRICAL CHARACTERISTICS

Ratings at 25 °C ambient temperature unless otherwise specified. Single phase, half wave, 60 Hz, resistive or inductive load.

For capacitive load, derate current by 20%.



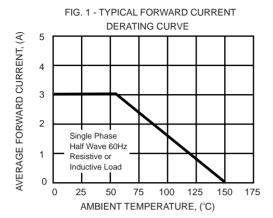
	SYMBOL	BY396	BY397	BY398	BY399	UNITS
Maximum Recurrent Peak Reverse Voltage	VRRM	100	200	400	800	Volts
Maximum RMS Voltage	VRMS	70	140	280	560	Volts
Maximum DC Blocking Voltage	VDC	100	200	400	800	Volts
Maximum Average Forward Rectified Current at TA = 55°C	lo	3.0				Amps
Peak Forward Surge Current 8.3 ms single half sine-wave superimposed on rated load (JEDEC Method)	IFSM	200				Amps
Maximum Instantaneous Forward Voltage at 3.0A DC	VF	1.3				Volts
Maximum DC Reverse Current at Rated DC Blocking Voltage TA=25°C	10					— μAmps
Maximum Full Load Reverse Current Average, Full Cycle .375"(9.5mm) lead length at T L = 55°C		150				
Maximum Reverse Recovery Time (Note 1)	trr	150		500	nSec	
Typical Junction Capacitance (Note 2)	CJ	65				pF
Operating and Storage Temperature Range	TJ, TSTG	-65 to +150				٥C

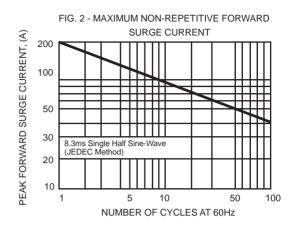
NOTES: 1. Test Conditions: IF = 0.5A, IR = 1.0A, IRR = 0.25A

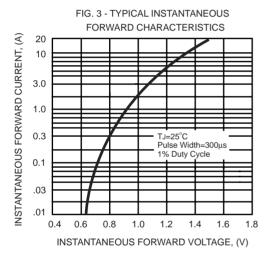
2. Measured at 1MHz and applied reverse voltage of 4.0 volts

REV-3,MAR,2017 1 www.dccomponents.com

RATING AND CHARACTERISTIC CURVES (BY396 THRU BY399)







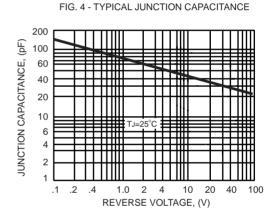
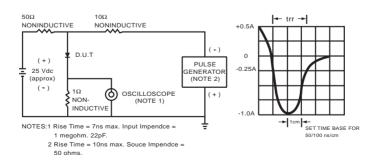


FIG. 5 - TEST CIRCUIT DIAGRAM AND REVERSE RECOVERY TIME CHARAC TERISTIC



Disclaimer

Any Customer or user of this document or products described herein in such applications shall assume all risks of such use and will agree to hold *DC COMPONENTS* are harmless against all damages.

DC COMPONENTS' disclaims any and all liability arising out of the application or use of any product, including consequential or incidental damages. Statement regarding the suitability of products for certain types of applications are based on DC COMPONENTS's knowledge of typical requirements that are often placed on DC COMPONENTS products in generic applications. Such statements are not binding statements about the suitability of products for aparticular application. It is the customer's responsibility to validate that a particular product with the properties described in the product specification is suitable for use in a particular application.

DC COMPONENTS' reserve the right to make modifications, enhancements, improvements, corrections or other changes without further notice to this document and any product described herein, and disclaim any and all liability for any errors, inaccuracies or incompleteness contained in any datasheet or in any other disclosure relating to any product. Parameters provided in datasheets and specifications may vary in different applications and performance may vary over time. All operating parameters, including typical parameters, must be validated for each customer application by the customer's technical experts. Product specifications do not expand or otherwise modify DC COMPONENTS's terms and conditions of purchase, including but not limited to the warranty expressed therein.

Unless otherwise in writing, *DC COMPONENTS* products are intended for use as general electronic components in standard applications (eg: Consumer electronic, Computer equipment, Office equipment, etc.), and not recommended for use in a high specific application where a failure or malfunction of the device could result in human injury or death (eg: Aerospace equipment, Submarine cables, Combustion equipment, Safety devices, Life support systems, etc.)

Customers using or selling *DC COMPONENTS* products not expressly indicated for use in such applications do so at their own risk. If customer intended to use *DC COMPONENTS* standard quality grade devices for applications not envisioned by *DC COMPONENTS*, please contact our sales representatives in advance.

