

CertaDrive

LED driver



Datasheet

CertaDrive Linear Isolated LED Drivers Single Current

CertaDrive 72W 1.2/1.4A 51V DS 230V

9290 021 41680

Single current LED drivers for essential lighting applications.

CertaDrive LED drivers are designed to fulfill the market need for essential lighting with reliable performance. The CertaDrive LED drivers offer basic specifications with specific current and voltage settings which are easy to use for high volume applications. The CertaDrive range is optimal to operate mid-power LEDs from different manufacturers.

Benefits

- Low profile LED-drivers enabling ample luminaire design freedom
- Easy to use
- Design optimized to meet essential lighting needs

Features

- SELV output for simpler approval process and easy design-in
- Specific current and voltage
- 50,000 hours life time
- All T5 form factors but various lengthsFast Time to Market

Application

- Recessed, surface and suspended luminaires in offices
- Waterproof luminaires

Electrical input data

Specification item	Value	Unit	Condition
Rated input voltage range	220240	V _{ac}	Performance range
Rated input voltage	230	V _{ac}	
Rated input frequency range	5060	Hz	Performance range
Rated input current	0.36	А	@ rated output power @ rated input voltage
Rated input power	80	w	@ rated output power @ rated input voltage
Power factor	0.9		@ rated output power @ rated input voltage
Total harmonic distortion	20	%	@ rated output power @ rated input voltage
Efficiency	89	%	@ rated output power @ rated input voltage @max. Uout
Input voltage AC range	202254	V _{ac}	Operational range
Input frequency AC range	47.563	Hz	Operational range
Isolation input to output	SELV		

Electrical output data

Specification item	Value	Unit	Condition
Regulation method	Constant Current		
Output voltage	2351	V _{dc}	
Output voltage max.	60	V	Maximum output voltage (rms)
Output current	1.2/1.4	A	
Output current tolerance	± 8	%	
Output current ripple LF	≤ 30	%	Ripple = peak / average, < 3kHz
Output current ripple HF	≤ 30	%	
Output P _{st} ^{LM}	≤ 1		In entire operating window
Output SVM	≤ 1.6		In entire operating window
Output power	27.671.4	W	

Electrical data controls input

Specification item	Value	Unit	Condition
Control method	Fixed		
Isolation controls input to output	SELV		acc. IEC61347-1

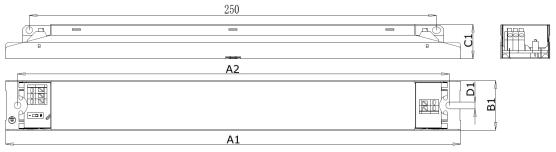
Wiring and Connections

Specification item	Value	Unit	Condition
Input wire cross-section	0.51.5	mm ²	Type250, solid / stranded wire
	1620	AWG	Type250, solid / stranded wire
Input wire strip length	89	mm	
Output wire cross-section	0.51.5	mm ²	Type250, solid / stranded wire
	1620	AWG	Type250, solid / stranded wire
Output wire strip length	89	mm	
Maximum cable length	2000	mm	Total length of wiring including LED module, one way

lout	Pin	LED +
1.2A	OFF	
1.4A	ON	

Dimensions and weight

Specification item	Value	Unit	Condition	
Length (A1)	279.5	mm		
Width (B1)	30.2	mm		
Height (C1)	21	mm		
Fixing hole diameter (D1)	4.1	mm		
Fixing hole distance (A2)	265	mm		
Weight	221	gram		



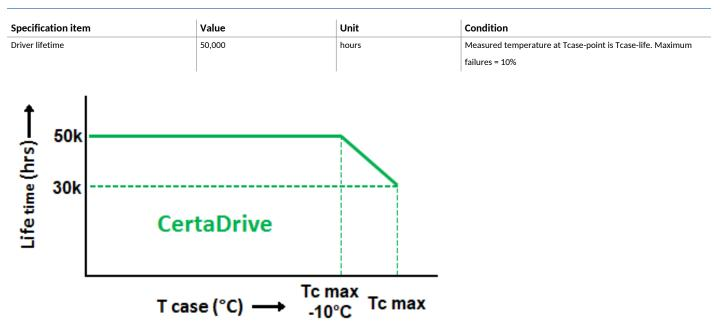
Logistical data

Specification item	Value
Product name	CertaDrive 72W 1.2/1.4A 51V DS 230V
Logistic code 12NC	9290 021 41680
Pieces per box	20

Operational temperatures and humidity

Specification item	Value	Unit	Condition
Ambient temperature	-20+50	°C	Higher ambient temperature allowed as long as Tcase-max is not
			exceeded
Tcase-max	75	°C	Maximum temperature measured at T _{case} -point
Tcase-life	65	°C	Measured at T _{case} -point
Maximum housing temperature	110	°C	In case of a failure, inherent by design
Relative humidity	1090	%	Non-condensing

Lifetime



Storage temperature and humidity

Specification item	Value	Unit	Condition
Ambient temperature	-25+85	°C	
Relative humidity	595	%	Non-condensing

Programmable features

Specification item	Available	Default setting	Condition
Set Adjustable Output Current (AOC)	No	1200 mA	
LED Module Temperature Protection (MTP)	No		
Constant Lumen Over Lifetime (CLO)	No		
DC emergency dimming (DCemDim)	No		

Features

Specification item	Value	Remark	Condition
Open load protection	Yes		Automatic recovering
Short circuit protection	Yes		Automatic recovering
Over power protection	Yes		
Hot wiring	No		
Suitable for fixtures with protection class	I and II		per IEC60598

Inrush current

		Unit		Condition
ush current I _{peak} 29.7	A	A		Input voltage 230V
ush current T _{width} 82.5	μs			Input voltage 230V, measured at 50% $\mathrm{I}_{\mathrm{peak}}$
vers / MCB 16A type B ≤ 28	pcs	s		Indicative value
		MCB	Rating	Relative number of LED drivers
T /\		В	4A	25%
		В	6A	40%
Ipeak		В	10A	63%
Twidth		В	13A	81%
		В	16A	100% (stated in datasheet)
		В	20A	125%
		В	25A	156%
		В	32A	200%
		В	40A	250%
		С	4A	42%
		с	6A	63%
		с	10A	104%

С

С

С

С

С

С

13A

16A

20A

25A

32A

40A

135%

170%

208%

260%

340%

415%

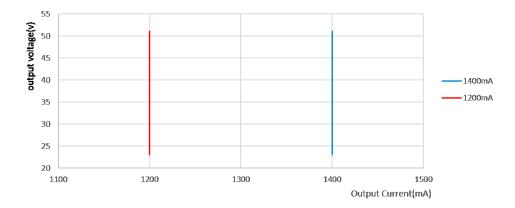
Surge immunity

Specification item	Value	Unit	Condition
Mains surge immunity (diff. mode)	1	kV	Acc. IEC61000-4-5. 2 Ohm, 1.2/50us, 8/20us
Mains surge immunity (comm. mode)	2	kV	Acc. IEC61000-4-5. 12 Ohm 1.2/50us,8/20us

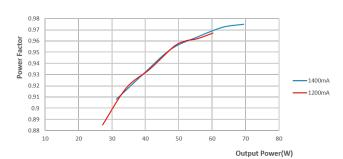
Application Info

Specification item	Value	
Approval marks	CB / CCC / CE / ENEC / RCM / SELV / TISI	
Ingress Protection classification (IP)	20	

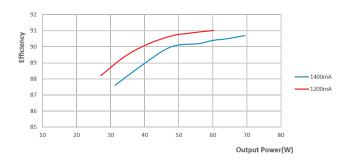
Operating window



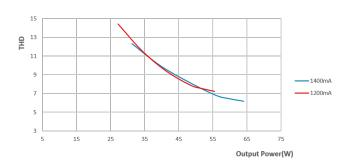
Power factor versus output power



Efficiency versus output power



THD versus output power





©2021 Signify Holding, IBRS 10461, 5600 VB, NL. All rights reserved.

The information provided herein is subject to change without notice. Signify does not give any representation or warranty as to the accuracy or completeness of the information included herein and shall not be liable for any action in reliance thereon. The information presented in this document is not intended as any commercial offer and does not form part of any quotation or contract, unless otherwise agreed by Signify.

Philips and the Philips Shield Emblem are registered trademarks of Koninklijke Philips N.V. All other trademarks are owned by Signify Holding or their respective owners. Date of release: August 31, 2021

www.philips.com/oem