

# **Magnetic Sounder**

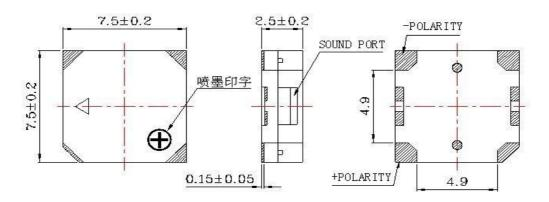
YX7525P03



#### **Electrical Characteristics**

Model No.	Unit	YX7525P03	
Rated Voltage	Vo-p	3	
Operating Voltage	Vo-p	2~5	
Rated Current	mA	90 at rated voltage	
Min. Sound Output at 10cm	dB	≥80	
Resonant Frequency	Hz	2730	
Coil Resistance	Ω	16±3	
Operating Temperature	°C	-20~+70	
Storage Temperature	°C	-30~+80	
Material		LCP	
ROHS		YES	
Storage life	month	6 months preservation at room temp.	

## **Dimensions : (Unit: mm)**



Tol : ± 0.3 Unit: mm

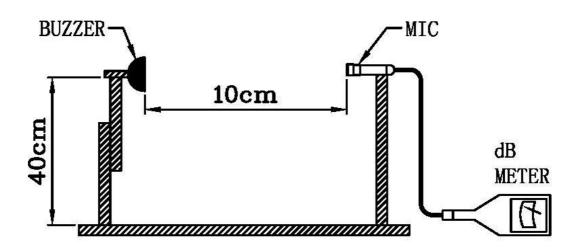
## **A:TESTING METHOD**

#### **Standard Measurement :**

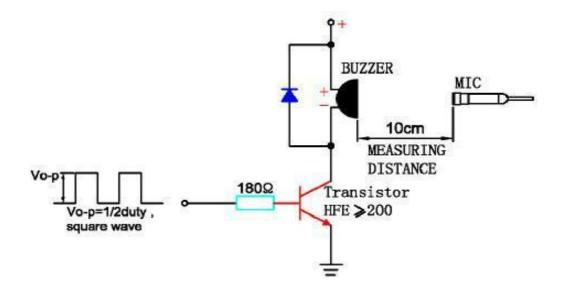
Temperature:25±2°C Humidity:45-65%

#### **Acoustic Characteristics:**

The oscillation frequency, current consumption and sound pressure are measured by the measuring instruments shown below



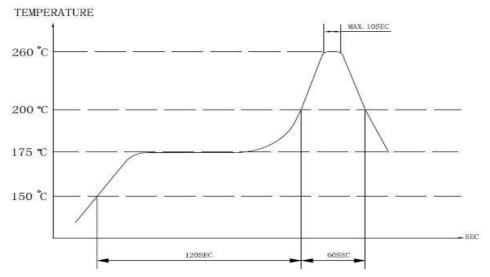
In the measuring test, buzzer is placed as follows:



#### **B: SOLDERING CONDITION**

(1)Recommendable reflow soldering condition is as follows (Reflow soldering is twice)

**Note**: It is requested that reflow soldering should be executed after heat of product goes down to normal.



Heat resistant line Used when heat resistant reliability test is performed

(2)Manual soldering

Manual soldering temperature  $350^{\circ}$ C within 5 sec

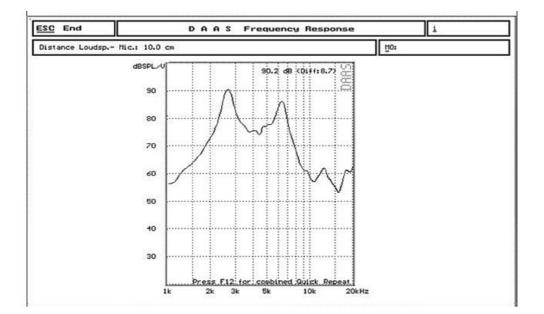
#### **C. MECHANICAL CHARACTERISTICS**

NO.	item	Test Condition	Evaluation standard 90% min. lead terminals shall be wet with solder. (Except the edge of terminal)		
1	Solder ability	Lead terminals are immersed in rosin for 5 seconds and then immersed in solder bath of +270±5 for 3±1 seconds.			
2	Soldering Heat Resistance	No interference in operation			
3	Terminal Mechanical Strength	The force 10 seconds of 9.8N (1.0kg) is applied to each terminal in axial direction.	No damage and cutting off		
4	Vibration	Buzzer shall be measured after being applied vibration of amplitude of 0.75mm with 10 to 55hz band of vibration frequency to each of 3per-pendicular directions for 0.5 hours.	The value of oscillation frequency/current consumption should be in 10% compared with		
5	Drop test	The part only shall be dropped from a height of 70cm onto a 10mm thick wooden board 3 times in 3 axes (X.Y.Z). (a total of 9 times).	initial ones .The SPL should be in ± 10dB compared with initial one.		

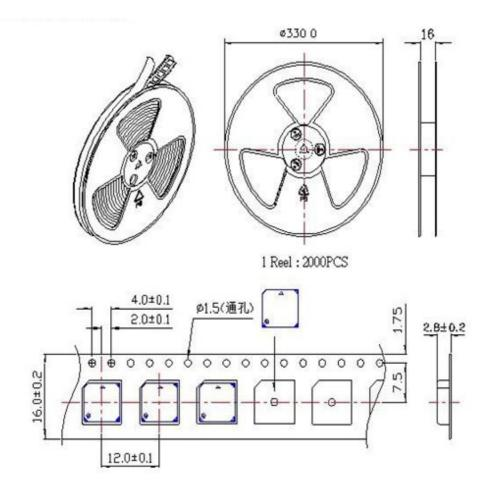
### **D. ENVIRONMENT TEST**

NO.	item	Test Condition					Evaluation standard
1	High temp. test	After	being placed				
2	Low temp. test	After	being placed	in a chamb	Being placed for 4 hours at +25, buzzer shall be		
3	Humidity test	111111111111111111111111111111111111111	being placed lity for 96 ho		measured. The value of oscillation frequency/ current consumption should be in ±		
	Temp. cycle test	The part shall be subjected to 5 cycles. One cycle shall be consist				onsist 10%	
		of:	+80±2°C				compared with initial ones.The
4				+25±5°C	30min	+25±5°C	SPL should be in ±10dB compared with initial one.
-			-30±5°C			10min	
			30min				
			_	1 0			

#### F.FREQUENCY RESPONSE:



#### G. PACKING FORMAT (UNIT: mm)



#### Yue Xin Electronics Co., Ltd.

Add: People Industrial Park Chenbao Town Xinghua City Jiangsu province China Tel: +86 0523 83722059 Fax:+86 0523 83722259 Mob:+8615952695023 Mail: anna@xhyxdz.com Web: www.xhyxdz.com