

#### OVERVIEW

APDI-55-3G-K is the InGaAs avalanche photodiode coupled to an optical fiber and packaged into a hermetic case

#### **MAIN FEATURES**

- Bandwidth 3 GHz
- Spectral range: 800 1650 nm
- Typical responsivity: 1.0 A/W at 1310 nm and M = 1
- Package types: coaxial with or without bracket
- Low dark current typ. 3-5 nA @ 0.95 V<sub>BR</sub>

#### **APPLICATIONS**

- · Optical fiber communication systems
- OTDR

### ORDERING INFORMATION

	APDI-55-3G-K- <u>X</u> - <u>X</u> -7- <u>X</u> - <u>X</u> -X
Optical matching	
RM: back reflection -30 dB, optical	matching
Case type U: compact coaxial B: compact coaxial with double-sid T: 14 pins DIL with thermal stability E: 14 pins DIL with thermal stability	
SM1: SM, G.657.A1, Corning SMF	
Connector type	
<b>FA</b> : FC/APC (SM1,SM3, SMT) <b>SA</b> : SC/APC (SM1) <b>N</b> : no connector Other type: on request	FU: FC/UPC (SM1, SM3, SMT, MM5, MM6) SU: SC/UPC (SM1)
Fiber length	

**0.5**: 500+/-50 mm **1.0**: 1000+/-100 mm Other length: on request

Version 20.4

### ABSOLUTE MAXIMUM RATINGS

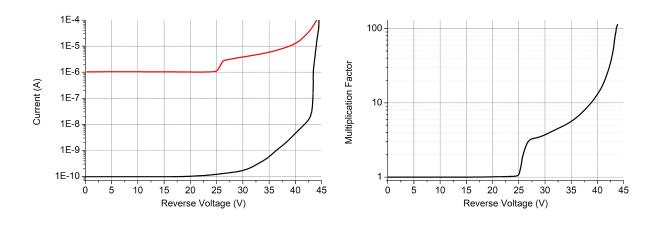
Parameter		Value	Unit	Conditions
Reverse current	I <sub>R</sub>	2	mA	
Forward current	I <sub>F</sub>	10	mA	
Operating temperature	T <sub>op</sub>	-40 ÷ +85	°C	Package U, B
Operating temperature	T <sub>op</sub>	-40 ÷ +50	°C	Package T, E
Storage temperature	T <sub>stg</sub>	-40 ÷ +85	°C	
Soldering temperature	T <sub>sold</sub>	260	°C	Max. 5 seconds

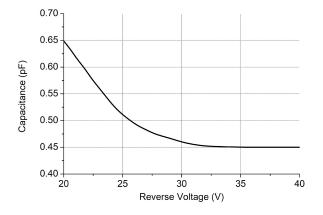
### ELECTRICAL-OPTICAL CHARACTERISTICS (T = 25 °C)

Parameter		Min	Тур	Max	Unit	Conditions
Operating wavelength		800		1650	nm	
Responsivity @ M=1	R	0.95	1.05		A/W	λ = 1310 nm
Responsivity @ 0.95 V <sub>BR</sub>	R	10	25			λ = 1310 nm, V <sub>R</sub> = 0.95 V <sub>BR</sub>
Return loss	RL	25	30		dB	
Breakdown voltage	V <sub>BR</sub>	40	45	50		l <sub>d</sub> = 100 μA
Breakdown voltage temperature coefficient ΔV <sub>вв</sub> /ΔΤ	δ	0.08	0.10	0.12	V/°C	T = 25 °C
Dark current	ا <sub>ط</sub>		4	10	nA	V <sub>R</sub> = 0.95 V <sub>BR</sub>
Total capacitance	C <sub>t</sub>		0.68	0.8	pF	f = 1 MHz
Chip capacitance	C <sub>chip</sub>		0.38	0.5	pF	f = 1 MHz
Bandwidth	BW		3		GHz	M = 10



## CHARACTERISTICS (T = 25 °C)

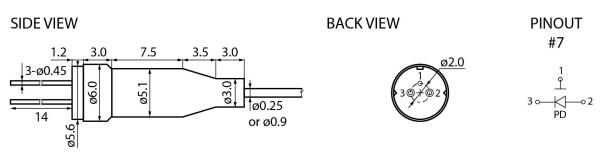






### PACKAGE TYPE AND ELECTRICAL PINOUT

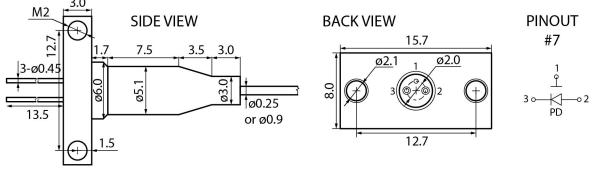
## PACKAGE U



Connector FC/UPC, FC/APC, no connector, or by request

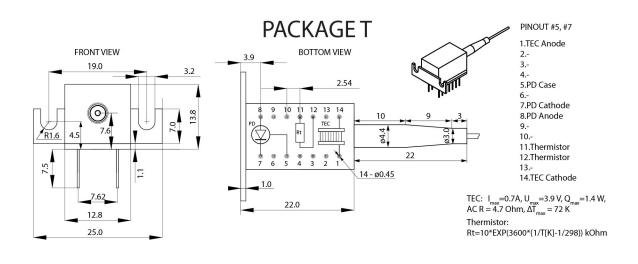
Fiber length 500+/-50, 1000+/-100, or by request

PACKAGE B



Connector FC/UPC, FC/APC, no connector, or by request

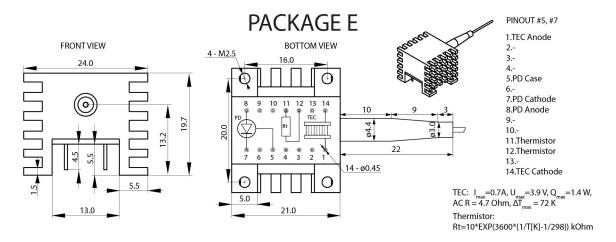
Fiber length 500+/-50, 1000+/-100, or by request



info@laserscom.com



### PACKAGE TYPE AND ELECTRICAL PINOUT



### PHOTODIODE



## APDI-55-3G-K

Characteristics, data, materials and structures specified in this datasheet are subject to change without notice. Please refer to the latest specification before use of the products.

#### Safety and handling cautions

1. Avoid smashing and burning of the module. Avoid storing and using the module in conditions where water, organic solvents or aggressive acids or bases may contact the module or where there is a possibility of exposure to corrosive gases, explosive gases, dust, salinity or other harsh conditions. The module should be disposed as special industrial waste.

2. Exceeding absolute maximal ratings even for a short time can cause permanent damage of the module.

3. The module is sensitive to and can be broken by ESD (static electricity).

#### **Conflict Minerals Policy Statement**

LasersCom LLC achieves business objectives and customer needs with social responsibility. We do not support or contribute to the violence and human rights violations associated with the mining of conflict minerals coming from Conflict Regions according to US "Dodd-Frank Act". When possible, our suppliers' conflict mineral statements are reviewed. We do not directly purchase Conflict Minerals from any source and do not knowingly procure any parts and products containing Conflict Minerals from Conflict Regions.

#### **RoHS Compliance Statement**

Restriction of Hazardous Substances (RoHS) directive (Directive 2011/65/EC amended with Directive (EU) 2015/863) is the directive aimed at reducing the harmful environmental impact of waste electrical equipment by restricting the use of known dangerous substances. Based on information received from our supply sources, LasersCom LLC hereby states that the banned substances listed in the RoHS directive are not found in the parts and materials used above the threshold level listed other than exceptions approved by the European Commission.

#### **REACH Compliance Statement**

Registration, Evaluation, Authorisation and Restriction of Chemicals (REACH) is a European Union regulation 1907/2006/EC that addresses the production and use of chemical substances, and their potential impacts on human health and the environment. Based on information received from our supply sources, LasersCom LLC hereby states compliance of the parts and materials used in manufacturing to REACH regulation. LasersCom LLC does not manufacture or import any substances or preparations as defined under REACH.