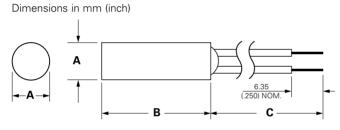


59020 Miniature Firecracker Reed Sensor + 57020 Actuator



Dimensions



	A Nom.	B Nom.	C Nom.
57020 Actuator	5.10 (.201)	15.24 (.600)	-
59020 Sensor	5.10 (.201)	15.24 (.600)	300 (11.81)± 10.00 (.393)

Description

The 59020 Firecracker Reed Sensor is a miniature cylindrical reed sensor 15.24mm x 5.10mm (0.600" x 0.201") with a normally open contact. It is capable of switching up to 170Vdc at 10W. It has a variety of cable lengths and connector options. It functions best with the 57020-000 actuator.

Note: The 57020 Actuator is sold separately.

Features

- Magnetically operated proximity sensor
- Normally open contact

Benefits

 Hermetically sealed, magnetically operated contacts continue to operate long after optical and other technologies fail due to contamination

Applications

- Position and Limit Sensing
- Security Systems

- Customer defined sensitivity option
- Choice of cable length and connector
- Quick and easy to install
- No standby power requirement
 Operates through non-ferrous materials such as wood, plastic or aluminium
- Level Sensing
- Linear Actuators

© 2019 Littelfuse Revised: 02/08/19 Specifications are subject to change without notice.





59020 Miniature Firecracker Reed Sensor + 57020 Actuator

Electrical Ratings

Contact Type			Normally Open	
Switch Type			1	
Contact Rating ¹		VA/Watt - max.	10	
Voltage 4	Switching ² Breakdown ³	Vdc - max. Vdc - min.	170 175	
Current ⁴	Switching ² Carry	Adc - max. Adc - max.	0.25 0.5	
Resistance ⁵	Contact, Initial Insulation	Ω - max. Ω - min.	0.2 10 ¹⁰	
Capacitance	Contact	pF - typ.	0.2	
Temperature	Operating	°C	-40 to +105	
Product Characteristics				
Operate Time 6		ms - max.	1.0	
Release Time 6		ms - max.	1.0	
Shock 7	11ms ½ sine	G - max.	100	
Vibration ⁷	50-2000 Hz	G - max.	30	

Notes: 1. Contact rating - Product of the switching voltage and current should never exceed the wattage rating. Contact Littlefuse for additional load/life information.

2. When switching inductive and/or capacitive loads, the effects of transient voltages and/or currents should be considered. Refer to Application Notes AN108A and AN107 for details. 3. Breakdown Voltage - per MIL-STD-202, Method 301.

4. Electrical Load Life Expectancy - Contact Littelfuse with voltage, current values along with type of load.

5. This resistance value is for 11.81mm wire length. Resistance changes when wire lengthens

6. Operate (including bounce)/Release Time - per EIA/NARM RS-421-A, diode suppressed coil (Coil II).

7. Shock and Vibration - per EIA/NARM RS-421-A and MIL-STD-202.

8. For custom modifications to the wire length or size, or adding a special connector, please contact Littelfuse

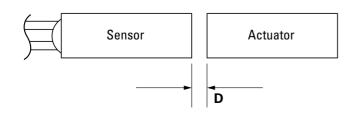
Sensitivity Options (Using 57020 Actuator)

Select Option		S		
	Switch Type	Pull-In AT Range	Activate Distance – D mm (inch) Average	
1	Normally Open	6-10	6.0 (.236)	

Note:

1. Pull-In AT Range: These AT values are the bare reed switch AT before modification.

2. The activation distance is average value on the final sensor assembly.





59020 Miniature Firecracker Reed Sensor + 57020 Actuator

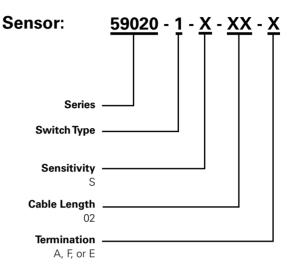
Cable Length Specification

Part	Num	bering	System
------	-----	--------	--------

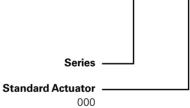
Cable Type: 24 AWG 7/32 PVC 105°C UL1430/UL1569		
Select Option	Cable Length mm (inch)	
02	300 (11.81)	

Termination Specification

Termination Options			
Select Option	Description (Two-wire versions illustrated)		
А	Tinned leads (6.4±0.76)mm		
F	Untinned leads (6.4±0.76)mm		
E	JST type XHP 2.5mm pitch		



Actuator: <u>57020</u> - <u>000</u>



Note: The 57020 Actuator is sold separately.

Packaging

Packaging Option	Packaging Specification	Quantity	Quantity & Packaging Code	Taping Width
Bulk	Bulk	500	N/A	N/A

Disclaimer Notice - Information furnished is believed to be accurate and reliable. However, users should independently evaluate the suitability of and test each product selected for their own applications. Littelfuse products are not designed for, and may not be used in, all applications. Read complete Disclaimer Notice at http://www.littelfuse.com/disclaimer-electronics.