

Datasheet

Xitanium Outdoor LED Drivers Independent 1-10V Xi LP 220W 0.5-1.5A S1 TWE I230

Philips Xitanium Lite Programmable LED drivers are value engineered to deliver a carefully selected feature set and high-end performance, making it a preferred choice for many outdoor applications. The portfolio offers high flexibility with a customizable operating window, enabling differentiation in LED lighting designs via system tuning and being prepared for LED efficacy upgrades.

In this product family Philips introduces new drivers in a stretched form factor with a balanced feature set, which offer high value for both OEM customers and end-users. The products can replace the existing programmable outdoor LED drivers and will bring significant improvement in programming, assembly into a luminaire and electrical performance. One of the key features is SimpleSet®, an easy and fast way to configure the driver without the need to power the driver.

Benefits

- Ultimate robustness, offering peace of mind and lower maintenance costs
- Energy savings through high efficiency and via a choice of dimming options
- Balanced configurable feature set covering the most common applications
- Consistent waterproof performance through the lifecycle
- Easy to design-in, configure and install for Class I applications

Features

- · SimpleSet®, wireless configuration interface
- High surge protection
- Long lifetime and robust protection against moisture, vibration and temperature
- · Configurable operating windows (AOC)
- External control interface (1-10V) available
- Digital Configuration Interface (DCI) via MultiOne Interface
- Autonomous or Fixed time based (FTBD) dimming via integrated 5-step DynaDimmer
- Programmable Constant Light Output (CLO)
- Integrated Driver Temperature protection

Application

- · Residential areas
- Road and street lighting
- · Area and flood lighting
- Tunnel lighting
- · High-bay lighting

Electrical input data

Specification item	Value	Unit	Condition
Rated input voltage range	110277	V _{ac}	Performance range
Rated input voltage	220	V _{ac}	
Rated input frequency range	4763	Hz	Performance range
Power factor	≥ 0.95		@ rated output power @ rated input voltage
Total harmonic distortion	≤ 10	%	@ rated output power @ rated input voltage
Efficiency	≤ 93	%	@ rated output power @ rated input voltage
Input voltage AC range	85305	Vac	Safety operational range
Input frequency AC range	4566	Hz	Operational range
Isolation Input to Output	Basic		

Electrical output data

Specification item	Value	Unit	Condition
Regulation method	Constant Current		
Output voltage	73210	V _{dc}	
Output voltage max	350	V	Peak voltage at open load
Output current	0.11.5	А	Full output current setting
Output current min programmable	500	mA	
Output current min dimming	100	mA	
Output current tolerance	± 5	%	
Output current ripple LF	≤ 4	%	Ripple = peak/average @ ≤1KHz
Output current ripple HF	≤ 15	%	
Output power	7.3220	W	Full output

Electrical data controls input

Specification item	Value	Unit	Condition
Control method	1-10V		
Dimming range	10100	%	Default range
Galvanic Isolation	Basic		

Logistical data

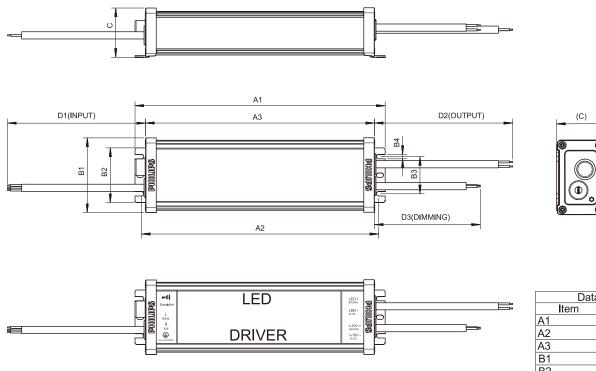
Specification item	Value
Product name	Xi LP 220W 0.5-1.5A S1 TWE I230
Logistic code 12NC	9290 014 25080

Wiring & Connections

Specification item	Value	Unit	Condition	
Input wire cross-section	1.04	mm ²	Waterproof cable	
Output wire cross-section	1.04	mm ²	Waterproof cable	
Dimming wire cross-section	1.04	mm ²	Waterproof cable	

Dimensions and weight

Specification item	Value	Unit	Condition	
Length (A1)	230	mm		
Width (B1)	68.2	mm		
Width (B2)	50	mm		
Height (C1)	45	mm		
Fixing hole distance (B4)	4	mm		
Fixing hole distance (A2)	218	mm		
Input cable length (D1)	450	mm		
Output cable length (D2)	450	mm		
Control cable length (D3)	300	mm		



Data Sheet		
Item	Dimensions	
A1	230 +0/-2.5	
A2	218 +0.5/-2	
A3	210 +0.5/-2	
B1	68.2 +0.5/-0.5	
B2	50 +0.3/-0.3	
B3	34 +0.3/-0.3	
B4	4 +0.3/-0.3	
С	45 +0.5/-0.5	
D1	450 +30/-30	
D2	450 +30/-30	
D3	300 +30/-30	

Operational temperatures and humidity

Specification item	Value	Unit	Condition
* Ambient Temperature	-40 +55	°C	Higher ambient temperature allowed as long
			as T _{case} -max is not exceeded
Tcase-max	85	°C	Maximum temperature measured at Tcase-point
Tcase-life	85	°C	Measured at Tcase-point
Maximum housing temperature	90	°C	In case of a failure
Relative humidity	1090	%	Non-condensing

^{*} Ta: -40...+48°C @ Vin=110V

Storage temperature and humidity

Specification item	Value	Unit	Condition
Ambient temperature	-25+80	°C	
Relative humidity	5 95	%	Non-condensing

Lifetime

Specification item	Value	Unit	Condition
Driver lifetime	50,000	hours	Measured temperature at Tcase-point is
			Tcase-max.
			Maximum failures = 10%

Programmable features

Specification item	Value	Remark	Condition
Set output current (AOC)	SimpleSet	See	Default output current: = 1000 mA
		Design-in guide	
LED module temperature derating (MTP)	No		
Constant Lumen Over Lifetime (CLO)	Yes		
DC emergency dimming (DCemDIM)	No		
Corridor mode	No		
Energy metering	No		
Diagnostics	Yes		
Dynadimmer	Yes		
Lumistep	No		
Ampdim	No		
LineSwitch single-step	No		
Adjustable Start-up Time (AST)	No		
End of life EOL	No		

Ta: -40...+55°C @ Vin=220-240V/277V

Features

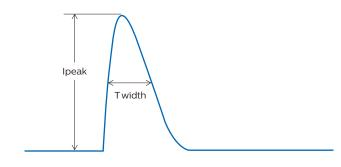
Specification item	Value	Remark	Condition
Open load protection	Yes		Automatic recovering
Short circuit protection	Yes		Automatic recovering
Over power protection	Yes		Automatic recovering
Hot wiring	No		
Over temperature protection driver	Yes		Automatic recovering
Overheating protection	Yes		Automatic recovering

Certificates and Standards

Specification item	Value
Approval Marks	CB / CCC / CE / ENEC / RU
Ingress Protection Rating	IP66 / IP67

Inrush current

Specification item	Value	Unit	Condition
Inrush Current Ipeak	88.5	А	Input voltage 230V
Inrush Current Twidth	220	μs	Input voltage 230V, measured at 50% Ipeak
Drivers / MCB 16A Type B	5	pcs	



MCB	Rating	Relative number of LED drivers
В	10A	63%
В	13A	81%
В	16A	100% (stated in datasheet)
В	20A	125%
В	25A	156%
С	10A	104%
С	13A	135%
С	16A	170%
С	20A	208%
С	25A	260%

Driver touch current / protective conductor current

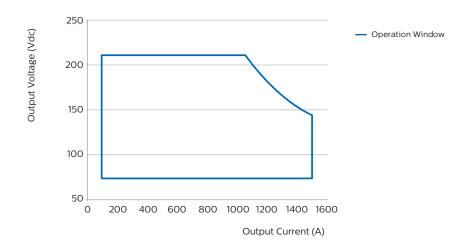
Specification item	Value	Unit	Condition
Typical protective conductor current	< 0.6	mA rms	Acc. IEC61347-1. LED module contribution not
(ins. Class I)			included

Surge immunity

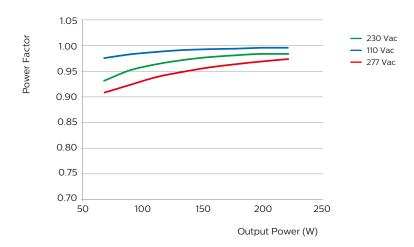
Specification item	Value	Unit	Condition
Mains surge immunity (diff. mode)	6	kV	L-N, acc. IEC61000-4-5. 2 Ohm, 1.2/50us, 8/20us
Mains surge immunity (comm. mode)	10	kV	L/N - GND acc. EN61547 12 Ohm, 1.2/50us,8/20us
Control surge immunity (diff. mode)	0.5	kV	Acc. IEC61000-4-5. 2 Ohm, 1.2/50us, 8/20us
Control surge immunity (comm. mode)	6	kV	Acc. IEC61000-4-5. 12 Ohm, 1.2/50us, 8/20us

Graphs

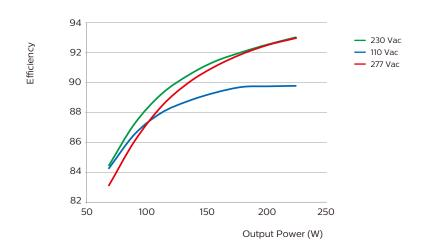
Operating window



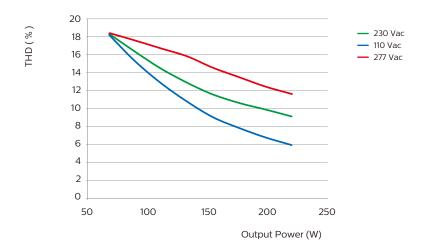
Power factor versus output power



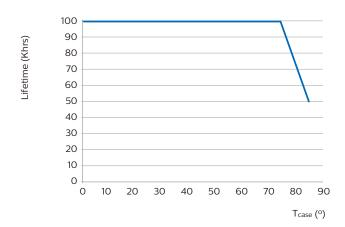
Efficiency versus output power



THD versus output power



Lifetime vs Tcase





©2017 Philips Lighting Holding B.V. All rights reserved

All rights reserved. Reproduction in whole or in part is prohibited without the prior written consent of the copyright owner. The information presented in this document does not form part of any quotation or contract, is believed to be accurate and reliable and may be changed without notice. No liability will be accepted by the publisher for any consequence of its use. Publication thereof does not convey nor imply any license under patent- or other industrial or intellectual property rights. Data subject to change.

Date of release: December 27, 2017