

Electronic Component Specification

Product :	RELAY (RoHS)
Code:	
P/N (Manufacturer):	HJR-3FF-S-Z-3T/12VDC
Supplier:	Ningbo Tianbo Ganglian Electroncis Co.,Ltd
Manufacturer:	Ningbo Tianbo Ganglian Electroncis Co.,Ltd
File No:	

Written:	Weiwei Yi	
Verified:	Jianming Wang	
Signed:		海洋被带成电子存储
Approved:	Wanxin Chen	研发部
Date:	2021.01.28	30212100 29 225

Note:

1. This specification will come into force after being signed by both parties. This specification is a total of <u>11</u> pages;

2. This specification is made in duplicate and the version is jointly maintained by the user and the supplier;

3. Any change to the content must be agreed by both parties and issued in written form.

File No:	Electronic	Component	Specification	∎Secret	Confidential	•Top-secret
1 110 1 101		oomponom	opoomoution			

Revision History

Date	Version	Desciption	writer
2021-01-28	V1.0	New compilation	Weiwei Yi

Material List

Material Code	Product	Code	P/N (Manufacter)	remark
	Relay		HJR-3FF-S-Z-3T/12VDC	

The version number of the file consists of "V×.×", in which:

a) the X before the decimal point is the main version number, and the value range is "0-9". When the document is significantly revised, the main version number increases by 1;

b) the X after the decimal point is the minor version number, and the value is "0-9, A-Z". When a file is modified once, the version number of the second version is increased by 1; when the main version number is changed, the version number of the second version is reset to 0;

c) the version number of the document not approved for release is v0. X version, and v1.0 version when approved for release. When the major version number changes, only the previous revision records with different minor version number can be deleted

All rights reserved, page 2 of 11

Content

1 basic information	4
2 techinical information	4
2.1 appearance	4
2. 2 overall and PCB mounting dimension	5
2.3 fundamental structure	5
2.4 ordering code	6
2.5 printing mark	7
2. 6 techinical parameters	7
2. 6. 1 basic parameters	
2. 6. 2 key parameters	8
2. 6. 3 Parameter characteristic curve	9
2.7 application notice	10
2.8 Device X-ray	10
3 packing, transportation, storage	10
3.1 packing method	10
3.2 transport regulations	11
3.3 storage environment and conditions	
4 inpection items	11

File No:	Electronic	Component	Specification	∎Secret	Confidential	•Top-secret

1 Basic information

Product	RELAY
Code	
P/N (manufactuer)	HJR-3FF-S-Z-3T /12VDC
Environmental	Compliance with BallS BEACH
requirements	Compliance with RoHS,REACH
Material code	
Brand	TIANBO
Location	NO.305, Qishan Rd, Hengxi Town, Yinzhou District, Ningbo, Zhejiang
Material grade	
Antistatic grade	
Certificate Number	CQC:CQC08002028071
	UL: E173485
	TUV: R50116163
	VDE: 40005471
Note 1:	

2 Technical information

2.1 appearance



front



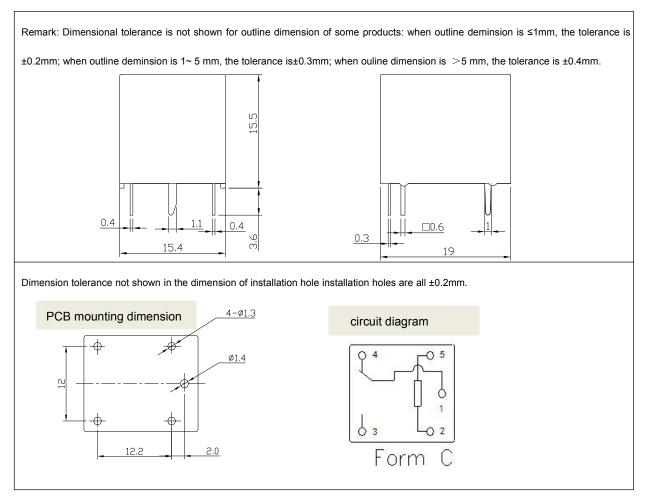
bottom



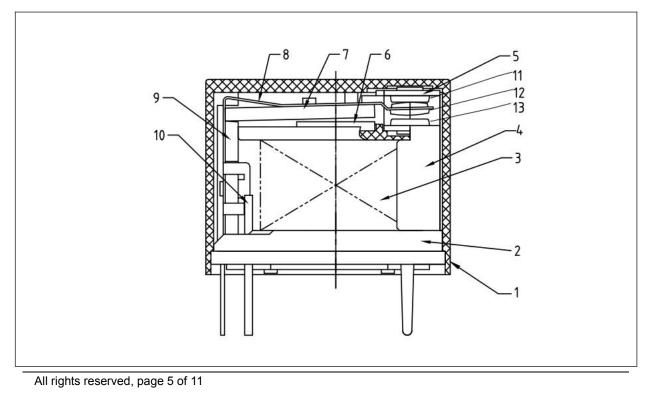
top

File No: Electronic Component Specification Secret OConfident

2.2 Overall and mounting dimension



2.3 fundamental structure



File No:	Electronic	Component	Specification	∎Secret	Confidential	•Top-secret

Item No.	Part Name	ltem No.	Part Name
1	cover	8	Moving spring
2	bobbin	9	yoke
3	wire	10	terminal
4	NO static spring	11	Static contact
5	NC static spring	12	Moving contact
6	core	13	Static contact
7	armature		

No.	Part Name	Material name	Parameter	Rema rk
1	cover	PBT	94 V-0	
2	bobbin	PBT	94 V-0	
3	wire	3UEW/155	wire diameter: 0.065 mm	
4	NO stactic spring	Brass H65	thickness: 0.4 mm	
5	NC stactic spring	Brass H65	thickness: 0.4 mm	
6	core	DT4C	-	
7	armature	DT4E	thickness: 1.0 mm	
8	Moving spring	Cu Alloy	thickness: 0.15 mm	
9	yoke	DT4E	thickness: 1.0 mm	
10	terminal	CP WIRE	0.55×0.55 mm	
11	Static contact	AgSnO/Cu	diameter :3.0 mm ;thickness : 0.5 mm	
12	Moving contact	AgSnO/Cu /AgSnO	diameter :2.8 mm ;thickness : 0.5 mm	
13	Static contact	AgSnO/Cu	diameter :3.0 mm ;thickness : 0.5 mm	


2.4 Ordering Code

_

<u>HJR-3FF</u> - <u>S</u> - <u>Z</u> - <u>3T</u> / <u>12VDC</u>	
1 2 3 4 5	
1. Relay Model	
2. S: sealed	
3. Contact form	
Z: Form C	
4.Contact code: compound AgSnO contact	
5.Coil Nominal Voltage :12VDC	

File No:	Electronic	Component	Specification	∎Secret	Confidential	•Top-secret
----------	------------	-----------	---------------	---------	--------------	-------------

2.5 Printing mark



2.6 Techinical parameters

2. 6. 1 basic parameters

Performance Parameter	Technical Requirement	Remark
Rated voltage of NO contact	240VAC	
Rated current of NO contact	7A	
Rated current of NC contact	7A	
Coil power	0.36W	
Coil resistance	400Ω±10% at 23℃	
Operate voltage	≤9V at 23 ℃	
Release voltage	≥0.6V at 23°C	
Insulation resistance	100MΩ Min. (500VDC)	
Operata time	≤10ms at 23℃	
Release time	≤5ms at 23℃	
-	Between open contacts: 750VAC/min-1mA	
Dielectric strength	Between contacts and coil : 1500VAC/min-1mA	
Contact resistance	100mΩ Max.	
Contact life	See 2.6.2 life requirements	
Contact type	Z	
Contact rated load	7A 240VAC	
Working temperature	-40∼85 ℃	
Working humidity	5%~95%RH	
Storage conditions	-20℃~+40℃、20~85%RH	
airtightness	RTII	

All rights reserved, page 7 of 11

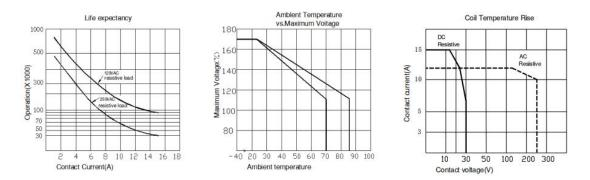
File No:	Electronic	Component	Specification	■Secret	Confidential	•Top-secret
	LICCUOINC	Component	opeemeation		Connacinati	

2. 6. 2 key parameters

	Rated voltage: 12VDC
Coil data	Coil resistance: 400Ω±10%
	Coil power: 0.36W
	Max. Coil voltage: 15.6V
	Contact rating: 7A 240VAC
Contact data	Max. switching current: 7A
	Max. Switching power: 1680VAC
	Min. load: 1A 6VDC
Mechanical	Contact gap: 0.25~0.45mm
parameters	Follow: 0.10~0.22mm
	Downward pressure: ≥0.08N
	Contact resistance: $\leq 100 \text{m}\Omega$ (1A 6VDC)
Operational	Operate voltage: ≤9VDC
performance	Release voltage: ≥0.6VDC
	Operate time: ≤10ms at 23°C
	Release time: ≤5ms at 23°C
Life	Electrical life: 30,000 ops (normal temperature and humidity, resistive load,random phases;
requirements	operate frequency: 30 ops/mins,on/off rate :50%, 1s on, 1s off)
	Menchanical life: 1,000,000ops(no load, operate frequency: 300ops/mins)
	Insulation between contacts, between contacts and coil: $100M\Omega$ min.(500VDC)
	Dielectric Strenght
	between open contacts: 750VAC(50/60Hz) (1mA) 1 min
	Between contacts and coil: 1500VAC (50/60Hz) (1mA) 1 min
	(1)vibration resistance
	endurance vibration When the vibration is in the state of double amplitude 1.5mm
	and no excitation, and the vibration frequency of 10-55hz / min is used for 2h in each
	direction of XYZ, the contact resistance shall not be more than twice of the initial resistance,
Safaty and	and the appearance, structure and other electrical performance shall meet the specifications
Safety and environmental	(2)impact resistance
performance requirements	impact resistance When there is no excitation and the acceleration is 1000m/s ² ,
	three times (18 times in total) will be conducted in each direction of XYZ. There is no obvious
	damage to the appearance and structure after the test; the electrical performance meets the
	specification requirements after the test.
	maloperation impact In the excitation state, when the acceleration is under 100m/s ² , three
	times (18 times in total) shall be conducted in each direction of XYZ, and there shall be no
	mal operation in the test (the contact maloperation shall not exceed $10\mu s$). After the test, the
	appearance, structure and electrical performance meet the requirements of the
	specification.

File No:	Electronic Component Specification Secret OConfidential OTop-secret						
	(3)low temperature resistance						
	Put the relay in a constant temperature bath with a temperature of 40 $\pm 2^{\circ}$ for 48 hou						
	move it to a place with normal temperature and humidity, wipe off the water drop, and place						
	it for 1-2 hours, then check that its structure, operation, insulation resistance and dielectric						
	performance meet the requirements of the specification.						
	(4)high temperature resistance Put the relay in a constant temperature bath with a temperature of 85±2℃ for 48						
	hours, then move it to a place with normal temperature and humidity for 1-2 hours, and ther						
	check that its structure, operation, insulation resistance and dielectric performance meet the						
	requirements of the specification.						
	(5)moisture resistance						
	Put the relay in an environment with a temperature of 40±2 $^\circ\!\!\mathbb{C}$ and a relative humidity of						
	93±2% for 48 hours, move it to a place with normal temperature and humidity for 1-2 hours						
	and then check that its structure, operation and dielectric performance meet the						
	requirements of the specification, and the insulation resistance is greater than $2m\Omega$.						
	(6)soldering						
	solderability inspection. Immerse the relay terminal in the 260 $\pm5^\circ$ C tin bath for 2~3s, the						
	distance between the body and the molten solder is 1.6mm, and check that the tin coard						
	on the terminal area is more than 95%.						
	solder heat resistance : Immerse the relay terminal in the $270\pm5^{\circ}$ C tin bath for $10\pm1s$						
	and the distance between the body and the molten solder is 1.6mm. In the place of normatemperature and humidity, the appearance, structure and performance of the relay shall be						
	normal after being placed for 1 hour.						
	(7)terminal tensile strength						
	The relay terminal shall bear the specified pulling force in the direction of 10N axis for						
	1min; there shall be no abnormality in the appearance, structure and performance of the						
	relay.						
	(8)fire resistance						
	flame rating:94V-0						

2. 6. 3 Parameter characteristic curve



File No:	Electronic	Component	Specification	∎Secret	•Confidential	•Top-secret

2.7 Application notice

Voltage: The working voltage of the product should not be higher than 250 VAC. Load: The max. contact over current should not exceed 7A. Position: Put terminal down Environment: not to be used in corrosive gases.

2.8 Device X-ray

None

3 packing, transportation, storage

3.1 packing

The inner package is packed in cartons, and the outer package is packed in strong cartons.

1、 plastic tray packing:



Each plastic tray packed with 100 pcs, each inner carton is packed with 500 pcs relays, and each outer carton is packed with 2 inner boxes (1000 pcs relay).

File No:	Electronic	Component	Specification	∎Secret	Confidential	•Top-secret
1 110 1 10.		oomponom	opoomoution			

3.2 transport regulations

During the transportation of products, attention shall be paid to prevent heavy pressure, dropping, moisture-proof and heat-proof

The packing carton shall be placed on the top of the wooden card board and fixed on the periphery and the top of the goods with a film.

During transportation, when the drop height is \geq 0.5m, the relay shall be scrapped. Packing cartons, in case of fracturing, collapse, etc., the relay shall be scrapped.

3.3 Storage environment and conditions

temperature: $-20^{\circ}C$ ~+ $40^{\circ}C$, humidity: 20%~85%RH.

4 inspection items

All inspection items need to meet the requirements of Tianbo standard; including coil resistance, coil power, contact resistance, unction test, operate time, release time, dielectric withstand voltage, insulation resistance, pin strength bending, pin strength tensile resistance, solderability, solder heat resistance, coil temperature rise, hot wire test, flame test, ball indentation test, electrical life, overload, mechanical life, high and low temperature cycle, vibration test, high temperature storage Storage, steady-state damp heat, low-temperature storage, ROHS compliance and REACH compliance.

Note: for undated references, the latest version is applicable to this standard.