Enabling the Electronics Revolution

### **PS-15 / PSC-15** 15-mm carbon / cermet SMD potentiometer

The PS-15 and PSC-15 potentiometers offer control where frequent adjustment is required. The shaftless design allows for employment of different engagement mechanisms, such as a customized shaft, a motor control or a human interface adjustment. This potentiometer can also control variable outputs including frequency, change in motor speed or volume.



#### **KEY FEATURES**

- ► Excellent performance (up to 3% linearity)
- Carbon or cermet resistive element
- ▶ Polyester / Alumina substrate
- ▶ Up to 38 mechanical detents for tactile feedback
- ▶ Up to 100.000 life cycles
- ▶ IP54 protection
- ▶ Embossed tape packaging according to IEC 60286-3:2007
- ▶ Wiper positioned at initial, 50% or fully clockwise
- ► Linear, logarithmic and antilogarithmic tapers (PSC-15)
- Self extinguishable plastic (UL 94V-0) available
- ► Locating pins for accurate PCB positioning
- ► Low torque version available
- On request
- Shaft and knobs
- ► Long life models for control potentiometer applications

ELECTRICAL SPECIFICATION	LECTRICAL SPECIFICATIONS		
	PS-15	PSC-15	
Taper <sup>1</sup>	Lin	Lin, Log, Alog	
Range of values <sup>1</sup> Lin Log, Alog	1KΩ≤Rn ≤1MΩ n/a	100Ω ≤ Rn ≤ 5MΩ 1KΩ ≤ Rn ≤ 5MΩ	
Tolerance <sup>1</sup> $100\Omega \le Rn \le 1M\Omega$ $1M\Omega < Rn \le 5M\Omega$	± 30% n/a	± 20% ± 30%	
Max. Voltage Lin Log, Alog	250 Vdc n/a	250 Vdc 125 Vdc	
Nominal power Lin Log, Alog	50°C (122°F) 0.25 W n/a	70°C (158°F) 0.50 W 0.25 W	
Residual resistance <sup>1</sup>	≤ 0.5% Rn (5Ω min.)		
Equivalent noise resistance	≤ 3% Rn (3Ω min.)		
Operating temperature <sup>1</sup>	-40°C to +85°C [-40°F to +185°F]	-40°C to +90°C [-40°F to +194°F]	

1 Others available on request

#### APPLICATIONS

- ► Appliance program selection
- Thermostat adjustment
- ▶ Timer and control relays
- ► Consumer electronics
- ▶ Power tool controls

► Test and measurement equipment

### 15-mm carbon / cermet SMD potentiometer

### MECHANICAL SPECIFICATIONS PS-15 PSC-15 Mechanical rotation angle1 265° ± 5° Electrical rotation angle2 240° ± 20° Torque Rotational Stop 0.5 to 2.5 Ncm (0.7 to 3.4 in-oz) > 10 Ncm (>14 in-oz) Life2 Up to 100k cycles Up to 10k cycles

1 Endless rotation available: STS-15 2 Others check availability

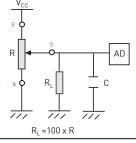
#### ENVIRONMENTAL TESTING

	Test method (CEI 393-1)	PS-15 ∆R(%)- typical test results	PSC-15 ΔR(%) - typical test results	
Electrical life	1.000h at 50°C; 0.15W 1.000h at 70°C; 0.33W	±10% n/a	n/a ±5%	
Mechanical life	1000 cycles at 10 to 15 cpm	±10% (Rn < 1M)	±3% (Rn < 1 M)	
Temperature coefficient	-40°C; +90°C -40°C; +85°C -25°C; +70°C	n/a ±1500 ppm/°C ±1000 ppm/°C	±100 ppm/°C(Rn < 100K) n/a n/a	
Thermal cycling	16h at 90°C and 2h at -40°C	±5%	±2.5%	
Damp heat	500h at 40°C and 95% relative humidity (RH)	±15%	±5%	
Vibration	2h each plane at 10Hz - 55Hz	±3%	±2%	
Storage	6 month at 23°C ±2°C and 50% RH	±5%	±5%	

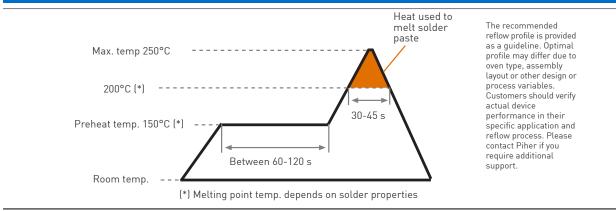
Out of range values may not comply with these results. Standard test conditions: temperature:23°C ±2°C and 45% to 70% RH

#### RECOMMENDED CONNECTIONS

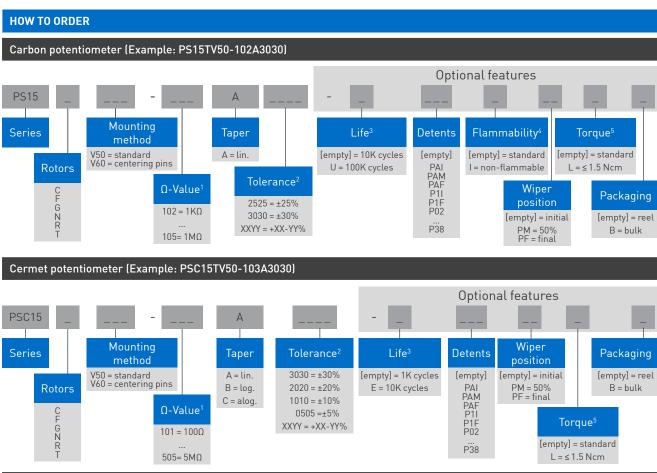
Recommended connection circuit for a position sensor or control application (voltage divider circuit electronic design).



#### RECOMMENDED REFLOW PROFILE



### 15-mm carbon / cermet SMD potentiometer



1. Ω- Value: XXX - First two digits of Ω-value; XXX - Number of zeros

2. Tolerance: For custom tolerance, please check availability: info@piher.net

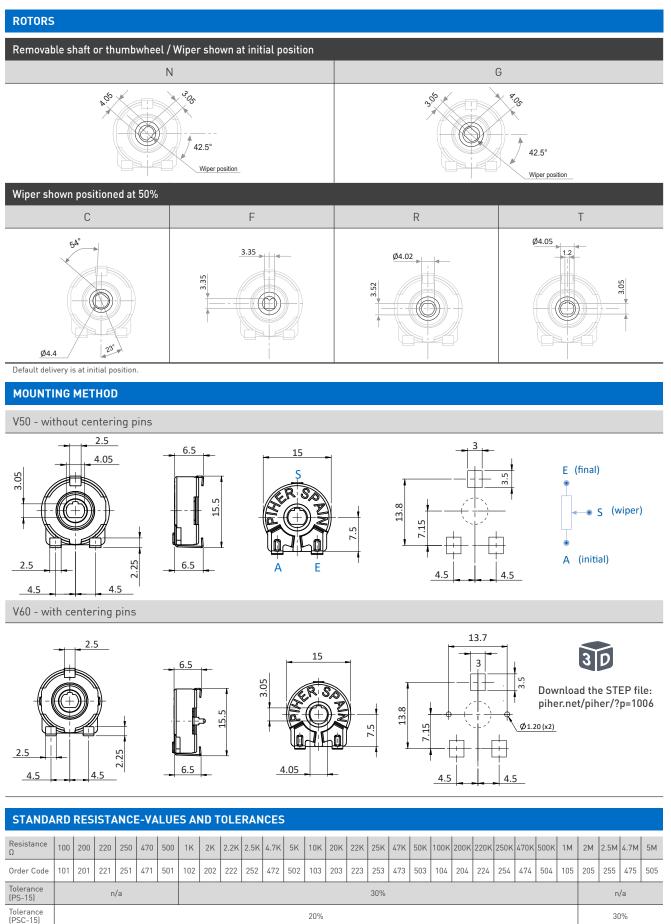
3. Life: Higher available. To be studied on request.

- 4. Non-flammable according to UL 94V-0: housing and rotor. PSC-15 made of non-flammable material by standard.
- 5. Torque: No detent option available for low torque models.

#### STANDARD CONFIGURATION

	PS-15	PSC-15
Life	10.000 cycles	1.000 cycles
Non-flammable plastic	no	yes
Detents	none	
Packaging	reel	
Wiper Position	initial	
Housing color	dark grey	brown
Rotor color	dark grey	brown
Torque	0.4 to 2 Ncm	
Linearity	not controlled	
Shafts/thumb wheels	Available separately, see PT-15 datasheet for possible options	

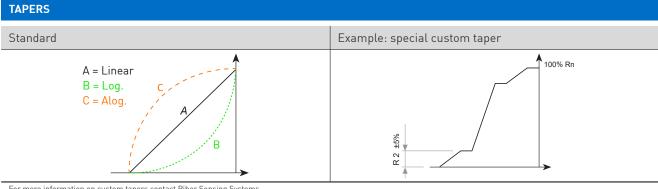
15-mm carbon / cermet SMD potentiometer



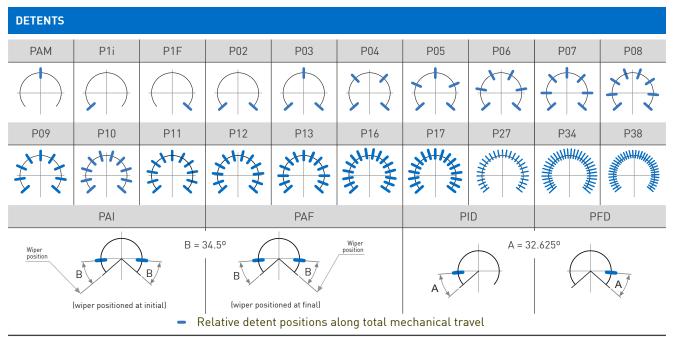
#### Page 4 of 7 **Amphenol Sensors**

30%

15-mm carbon / cermet SMD potentiometer



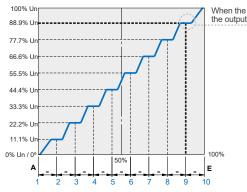
For more information on custom tapers contact Piher Sensing Systems.

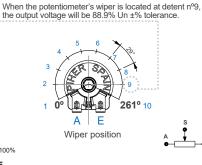


Standard mechanical life is 500 cycles.

Standard mechanical life is 500 cycles.
Long life versions are available upon request and have the following characteristics at T<sup>a</sup>: Potentiometers with 1 to 3 detents up to 10K cycles; Potentiometers with 4 and more detents up to 5K cycles
Please consult Piher Sensing Systems if unique non-overlapping values at each detent position or LOG/ALOG tapers are required.
Different output voltage values can be matched at each detent position [see next section].
Detent torque can vary from 1.2 to 2.5 times the standard potentiometer torque. For all detents versions of more than 13 detents the detent torque will be 0.5 to 3.5 Ncm

#### **STEPPED OUTPUTS / CONSTANT VALUE ZONES**





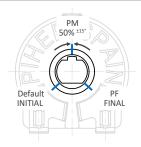
#### **IMPROVED REPEATABILITY**

Constant value zones can be combined with strategically located mechanical detents to provide exact alignment between the electrical output (flat areas) and the mechanical detent position. This provides clear mechanical positions that are not only repeatable, but perfectly aligned electrical outputs at each of the (detent) angles. The detents also prevent output values from changing due to vibration or accidental rotor movements. The result is a higher level of precision in controlling lighting, temperature, motor or other electronic control systems.

Contact Piher Sensing Systems for ordering information.

15-mm carbon / cermet SMD potentiometer

POSITIONING



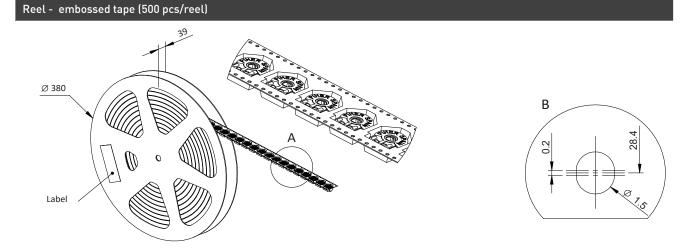
Special delivery positions available on request

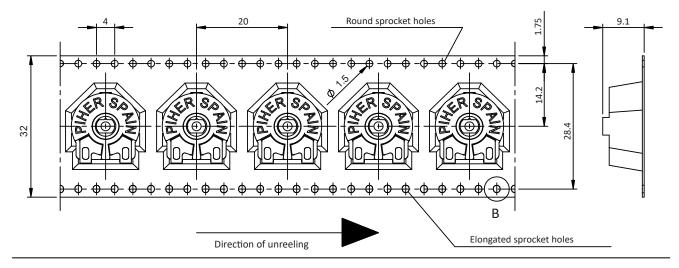
#### PACKAGING

Bulk (500 units per box)



Dimensions (mm): 185x85x80





### Amphenol Sensors

15-mm carbon / cermet SMD potentiometer

#### **OUR ADVANTAGE**

- Leading-edge innovative position sensing solutions
  - ▷ Contactless (Hall-effect and Inductive Technology)
  - ▷ Contacting (Potentiometers, Printed Electronics)
- Engineering design-in support
- All our products can be customized to fit target application and customer requirement
- Capability to move seamlessly from development to true high-volume production
- A global footprint with global engineering and commercial support
- One-stop shop not limited to position sensors (temperature, pressure, gas,...) through group collaboration
- Flexibility and entrepreneurship of a medium-sized company with the backing of Amphenol Corporation









Please always use the latest updated datasheets and 3D models published on our website.

#### Disclaimer

Uscanner: The product information in this catalog is for reference purposes. Please consult for the most up to date and accurate design information. Piher Sensors & Controls S.A., its affiliates, agents, and employees, and all persons acting on its or their behalf (collectively, "Piher"), disclaim any and all liability for any errors, inaccuracies or incompleteness contained herein or in any other disclosure relating to any product described herein. Piher disclaims any and all liability arising out of the use or application of any product described herein or of any information provided herein to the maximum extent permitted by law. The product specifications do not expand or otherwise modify Piher's terms and conditions of sale, including but not limited to the warranty expressed therein, which are high the there conducts.

apply to these products. No license apply to these products. No license, express or implied, by estoppel or otherwise, to any intellectual property rights is granted by this document or by any conduct of Piher. The products shown herein are not designed for use in medical, life-sustaining applications unless otherwise expressly indicated. Customers using or selling Piher products not expressly indicated for use in such applications do so entirely at their own risk and agree to tully indemnify Piher for any damages arising or resulting for such use or sale. Please contact authorized Piher personnel to obtain written terms and conditions regarding products designed for such applications. Product names and markings noted herein may be trademarks of their respective owners. Information contained in and/or attached to this catalog may be subject to export control regulations of the European Community. USA, or other countries. Each recipient of this document is responsible to ensure that usage and/or transfer of any information control regulations of the European Community. Note: All products / technologies are EARP9 Classified commodities. Exports from the United States are in accordance with the Export Administration Regulations. Diversion contrary to US law is prohibited. tior

#### CONTACT

**Piher Sensing Systems** Polígono Industrial Municipal Vial T2, Nº22 31500 Tudela Spain

#### sales@piher.net

Europe:	+34 948 820 450
Americas:	+1 636 251 0855
Asia Pacific:	+65 9641 8886
India:	+91 9538 686 586



Page 7 of 7 **Amphenol Sensors**