Enabling the Electronics Revolution

PS-10 / PSC-10 10-mm carbon / cermet SMD potentiometer

The PS-10 and PSC-10 SMD potentiometers offer control where frequent adjustment is required. The shaftless design allows for employment of different engagement mechanisms, such as a customized shaft, a motor control or a human interface adjustment. This potentiometer can also control variable outputs including frequency, change in motor speed or volume.



KEY FEATURES

- Carbon or cermet resistive element
- Polyester / Alumina substrate
- ▶ Up to 10.000 life cycles
- ▶IP54 protection
- ▶ Embossed tape packaging according to IEC 60286-3:2007
- ▶ Wiper positioned at initial, 50% or fully clockwise
- ► Linear, logarithmic and antilogarithmic tapers (PSC-10)
- Self extinguishable plastic (UL 94V-0) available
- ▶ Up to 16 mechanical detents for tactile feedback
- Locating pins for accurate PCB positioning
- ► Low torque version available

On request

- Shafts and knobs
- ► Long life models for control potentiometer applications

ELECTRICAL SPECIFICATIONS

	PS-10	PSC-10
Taper ¹	Lin	Lin, Log, Alog
Range of values ¹ Lin Log, Alog	1KΩ≤Rn ≤1MΩ n/a	100Ω ≤ Rn ≤ 5MΩ 1KΩ ≤ Rn ≤ 5MΩ
Standard tolerance¹ 100Ω ≤ Rn ≤ 1MΩ 1MΩ < Rn ≤ 5MΩ	± 30% n/a	± 20% ± 30%
Max. Voltage Lin Log, Alog	200 Vdc n/a	200 Vdc 100 Vdc
Nominal power	50°C (122°F) 0.15 W	70°C (158°F) 0.33 W
Residual resistance ¹	≤ 0.5% Rn (5Ω min.)	
Equivalent noise resistance		
Operating temperature ¹	-40°C to +85°C [-13°F to + 158°F]	-40°C to +90°C [-40°F to + 194°F]

1 Others available on request

APPLICATIONS

- ► Appliance program selection
- ► Thermostat adjustment
- ► Timer and control relays
- Consumer electronics
- ▶ Power tool controls
- ► Test and measurement equipment
- ▶ Small engines
- ▶ Robotics
- ► Medical Equipment Control

10-mm carbon / cermet SMD potentiometer

MECHANICAL SPECIFICATIONS PS-10 PSC-10 Mechanical rotation angle 235° ± 5° Electrical rotation angle 220° ± 20° Torque Rotational Stop 0.4 to 2 Ncm [0.6 to 2.7 in-oz] > 5 Ncm [>7 in-oz] Life¹ Up to 10k cycles

1 Others check availability

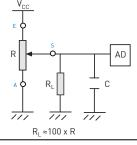
ENVIRONMENTAL TESTING

	Test method (CEI 393-1)	PS-10 ∆R(%)- typical test results	PSC-10 ∆R[%] - typical test results	
Electrical life	1.000h at 50°C; 0.15W 1.000h at 70°C; 0.33W	±10% n/a	n/a ±5%	
Mechanical life	1000 cycles at 10 to 15 cpm	±10%	±3% (Rn < 1MΩ)	
Temperature coefficient	-40°C; +90°C -40°C; +85°C -25°C; +70°C	n/a ±1.500 ppm/°C ±1.000 ppm/°C	±100 ppm/°C(Rn < 100KΩ) n/a n/a	
Thermal cycling	16h at 90°C and 2h at -40°C	±5%	±2.5%	
Damp heat	500h at 40°C and 95% relative humidity (RH)	±15%	±5%	
Vibration	2h each plane at 10Hz - 55Hz	±3%	±2%	
Storage	6 month at 23°C ±2°C and 50% RH	±5%	±5%	

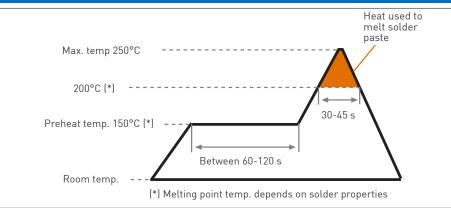
Out of range values may not comply with these results. Standard test conditions: temperature:23°C ±2°C and 45% to 70% RH

RECOMMENDED CONNECTIONS

Recommended connection circuit for a position sensor or control application (voltage divider circuit electronic design).



RECOMMENDED REFLOW PROFILE

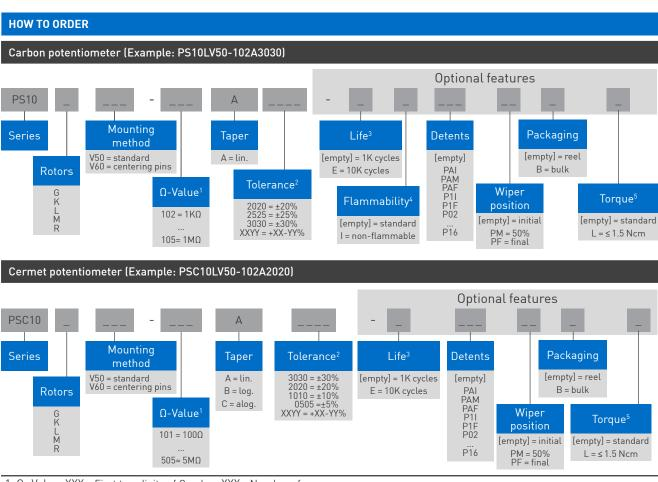


The recommended reflow profile is provided as a guideline. Optimal profile may differ due to oven type, assembly layout or other design or process variables. Customers should verify actual device performance in their specific application and reflow process. Please contact Piher if you require additional support.

PIHER sensing systems

Amphenol Sensors

10-mm carbon / cermet SMD potentiometer



1. Ω - Value: <u>XX</u>X - First two digits of Ω -value; XX<u>X</u> - Number of zeros

2. Tolerance: For custom tolerance, please check availability: info@piher.net

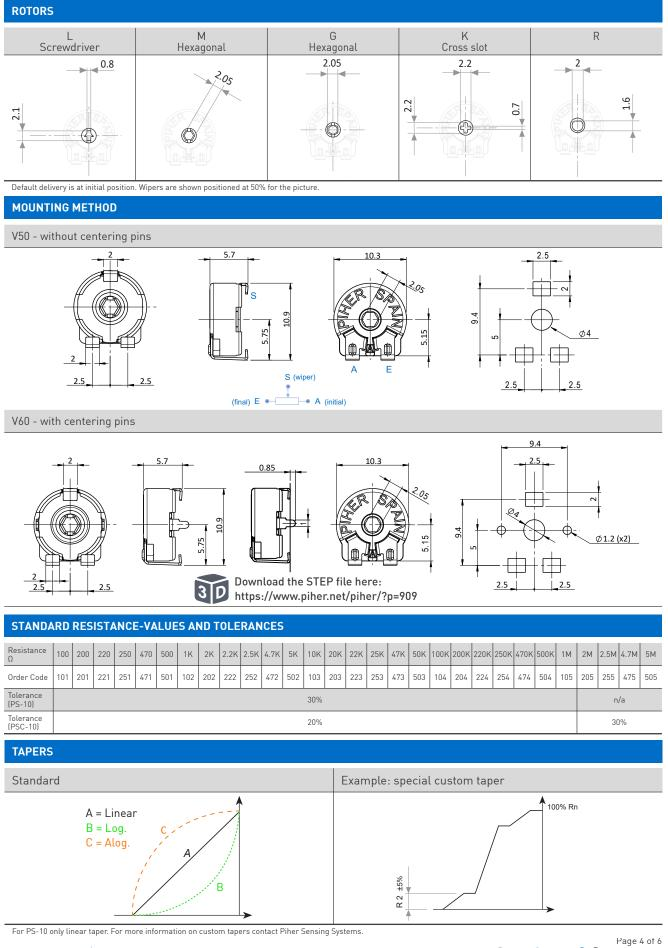
3. Life: Higher on request.

- 4. Non-flammable according to UL 94V-0: housing and rotor. PSC-10 made of non-flammable material by standard.
- 5. Torque: No detent option available for low torque models.

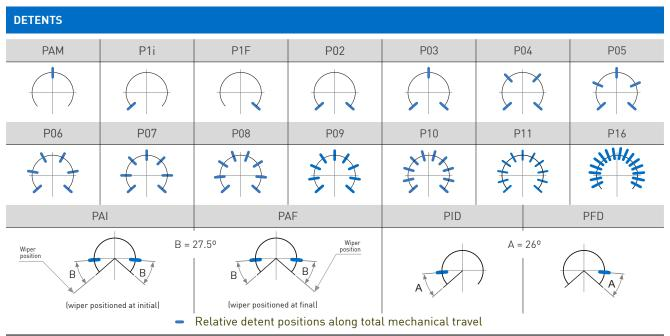
STANDARD CONFIGURATION

	PS-10	PSC-10
Life	1.000 cycles	
Non-flammable plastic	no	yes
Detents	none	
Packaging	reel	
Wiper Position	initial	
Housing color	dark grey	brown
Rotor color	dark grey	brown
Torque	0.4 to 2 Ncm	
Linearity	not controlled	
Shafts/thumb wheels	Available separately, see PT-10 datasheet for possible options	

10-mm carbon / cermet SMD potentiometer

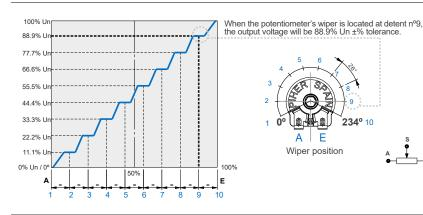


10-mm carbon / cermet SMD potentiometer



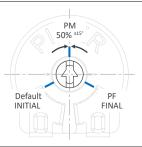
•Standard mechanical life is 500 cycles. •Long life versions are available upon request and have the following characteristics at T^a: Potentiometers with 1 to 3 detents up to 10K cycles; Potentiometers with 4 and more detents up to 5K cycles •Different output voltage values can be matched at each detent position (see next section). •Please consult your nearest Piher supplier if unique non-overlapping values at each detent position or LOG/ALOG tapers are required. •Detent torque can vary from 1.2 to 2.5 times the standard potentiometer torque. •For more than 16 detents or special detent positions please contact Piher Sensing Systems.

STEPPED OUTPUTS / CONSTANT VALUE ZONES



Contact Piher Sensing Systems for ordering information

POSITIONING



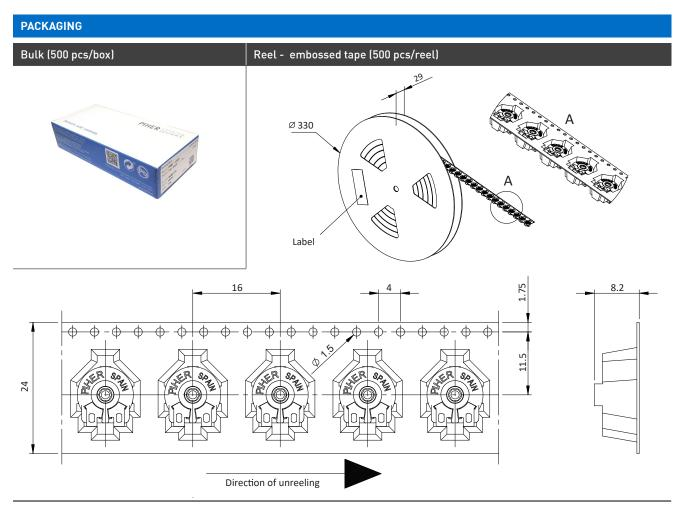
Wiper positioning on initial position is standard. Special delivery positions available on request.

IMPROVED REPEATABILITY

Constant value zones can be combined with strategically located mechanical detents to provide exact alignment between the electrical output (flat areas) and the mechanical detent position. This provides clear mechanical positions that are not only repeatable, but perfectly aligned electrical outputs at each of the (detent) angles. The detents also prevent output values from changing due to vibration or accidental rotor movements.

The result is a higher level of precision in controlling lighting, temperature, motor or other electronic control systems.

10-mm carbon / cermet SMD potentiometer



OUR ADVANTAGE

- Leading-edge innovative position sensing solutions
 - ▷ Contactless (Hall-effect and Inductive Technology)
 - ▷ Contacting (Potentiometers, Printed Electronics)
- Engineering design-in support
- All our products can be customized to fit target application and customer requirement
- Capability to move seamlessly from development to true high-volume production
- A global footprint with global engineering and commercial support
- One-stop shop not limited to position sensors (temperature, pressure, gas,...) through group collaboration
- Flexibility and entrepreneurship of a medium-sized company with the backing of Amphenol Corporation









Please always use the latest updated datasheets and 3D models published on our website.

Disclaimer

Uscanner: The product information in this catalog is for reference purposes. Please consult for the most up to date and accurate design information. Piher Sensors & Controls S.A., its affiliates, agents, and employees, and all persons acting on its or their behalf (collectively, "Piher"), disclaim any and all liability for any errors, inaccuracies or incompleteness contained herein or in any other disclosure relating to any product described herein. Piher disclaims any and all liability arising out of the use or application of any product described herein or of any information provided herein to the maximum extent permitted by law. The product specifications do not expand or otherwise modify Piher's terms and conditions of sale, including but not limited to the warranty expressed therein, which are high the there conducts.

apply to these products. No license, express apply to these products. No license, express or implied, by estoppel or otherwise, to any intellectual property rights is granted by this document or by any conduct of Piher. The products shown herein are not designed for use in such applications do so entirely at their own risk and agree to tully indemnify Piher for any damages arising or settling Piher products not expressly indicated for use in such applications do so entirely at their own risk and agree to tully indemnify Piher for any damages arising or resulting for such use or sale. Please contact authorized Piher personnel to obtain written terms and conditions regarding products designed for such applications. Product names and markings noted herein may be trademarks of their respective owners. Information contained in and/or attached to this catalog may be subject to export control regulations of the European Community. USA, or other countries. Each recipient of this document is responsible to ensure that usage and/or transfer of any information contained in this document complies with all relevant export control regulations. If you are in any doubt about the export control restrictions that apply to this information please contact the sender immediately. For any Pher Exports, Note: All products / technologies are EAR99 Classified commodities. Exports from the United States are in accordance with the Export Administration Regulations. Diversion contrary to US law is prohibited. tior

CONTACT

Piher Sensing Systems Polígono Industrial Municipal Vial T2, Nº22 31500 Tudela Spain

sales@piher.net

	-	
	Europe:	+34 948 820 450
4	Americas:	+1 636 251 0855
404	Asia Pacific:	+65 9641 8886
	India:	+91 9538 686 586

