Model EN11

Features:

- 11mm rotary encoder
- 2 bits gray code
- Incremental/Contacting type
- Metal bushing/shaft
- Push-on switch option
- RoHS compliant





Model Styles Available

Top adjust, with switch, threaded bushing	EN11-HSM
Top adjust, without switch, threaded bushing	EN11-HNM
Top adjust, with switch, plain bushing	EN11-HSB
Top adjust, without switch, plain bushing	EN11-HNB
Side adjust, with switch, threaded bushing	EN11-VSM
Side adjust, without switch, threaded bushing	EN11-VNM
Side adjust, with switch, plain bushing	EN11-VSB
Side adjust, without switch, plain bushing	EN11-VNB

Electrical¹

Pulses (per revolution)	15, 20
Encoder closed circuit resistance	3 Ohms, max.
Encoder contact rating	10mA/5Vdc
Operating current, maximum	10mA
Dielectric strength	300Vac/1mA, 1 minute
Insulation resistance, minimum	100M ohms at 250Vdc/ 1 mA
Sliding Noise (at 60 RPM)	2.0ms max.
Contact Bounce (at 15 RPM)	5.0ms max.
Operating speed (RPM)	100 RPM max.
Switch power rating	10mA/5Vdc
Switch contact resistance	100 miliohms
Actual electrical travel, nominal	Continuous

1 Specifications subject to change without notice

General Note

TT Electronics reserves the right to make changes in product specification without notice or liability. All information is subject to TT Electronics' own data and is considered accurate at time of going to print.

© TT electronics plc

BI Technologies

TT Electronics | BI Technologies 413 Rood Rd, Suite 7 Calexico, CA 92231 Ph: +1 714 447 2345

www.ttelectronics.com/bi-technologies

Model EN11



Mechanical

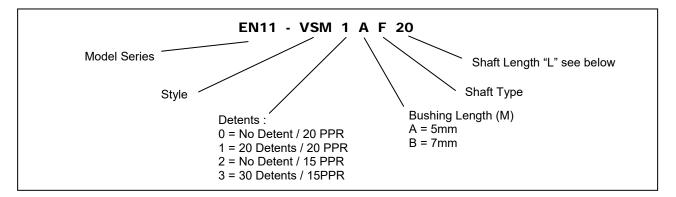
Total mechanical travel	Continuous
Detents (per reveolution)	0, 20 and 30
Rotational torque of detent, maximum	2.5 oz-in
Switch operating force	550 gf
Switch travel	0.5mm

Environmental

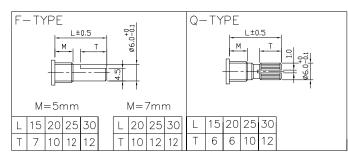
Rotational life

30,000 cycles

Ordering Information²



Shaft Types



2 Contact our customer service for custom designs and features.

General Note

TT Electronics reserves the right to make changes in product specification without notice or liability. All information is subject to TT Electronics' own data and is considered accurate at time of going to print.

© TT electronics plc

BI Technologies TT Electronics | BI Technologies 413 Rood Rd, Suite 7

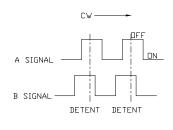
Ph: +1 714 447 2345 www.ttelectronics.com/bi-technologies

Issue C 02/2020 Page 2

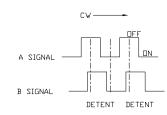
Calexico, CA 92231

Model EN11





For 20 PPR (B leads A)



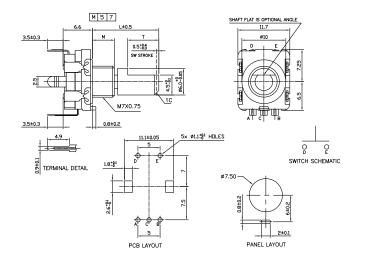


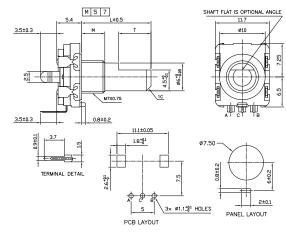
Outline Drawing

Circuit Diagram

MODEL EN11-HSM (Top Adjust, with Switch, Threaded Bushing)

MODEL EN11-HNM (Top Adjust, without Switch, Threaded Bushing)





General Note

TT Electronics reserves the right to make changes in product specification without notice or liability. All information is subject to TT Electronics' own data and is considered accurate at time of going to print.

© TT electronics plc

TT Electronics | BI Technologies 413 Rood Rd, Suite 7 Calexico, CA 92231

BI Technologies

Ph: +1 714 447 2345 www.ttelectronics.com/bi-technologies

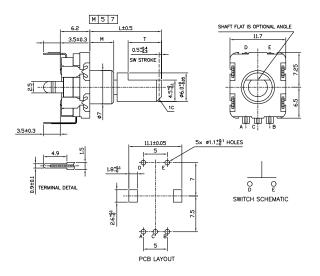
Issue C 02/2020 Page 3

Model EN11

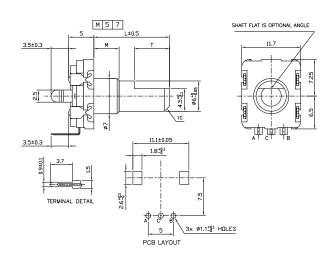


MODEL EN11-HSB

(Top Adjust, with Switch, Plain Bushing)

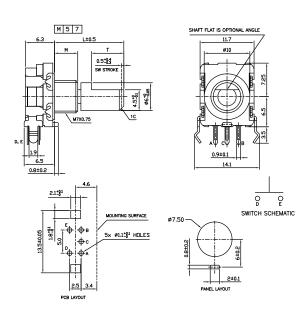


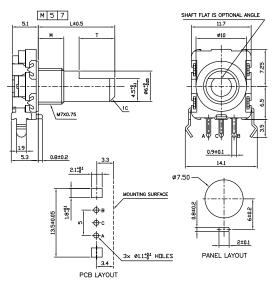
MODEL EN11-HNB (Top Adjust, without Switch, Plain Bushing)



MODEL EN11-VSM (Side Adjust, without Switch, Threaded Bushing)

MODEL EN11-VNM (Side Adjust, without Switch, Threaded Bushing)





General Note

TT Electronics reserves the right to make changes in product specification without notice or liability. All information is subject to TT Electronics' own data and is considered accurate at time of going to print.

BI Technologies

TT Electronics | BI Technologies 413 Rood Rd, Suite 7 Calexico, CA 92231

Ph: +1 714 447 2345 www.ttelectronics.com/bi-technologies

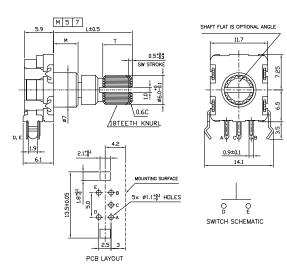
Issue C 02/2020 Page 4

Model EN11

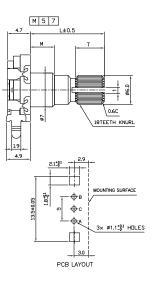


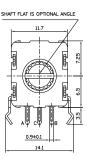
MODEL EN11-VSB

(Side Adjust, with Switch, Plain Bushing)



MODEL EN11-VNB (Side Adjust, without Switch, Plain Bushing)





General Note

TT Electronics reserves the right to make changes in product specification without notice or liability. All information is subject to TT Electronics' own data and is considered accurate at time of going to print.

© TT electronics plc

BI Technologies

TT Electronics | BI Technologies 413 Rood Rd, Suite 7 Calexico, CA 92231

Ph: +1 714 447 2345 www.ttelectronics.com/bi-technologies

Issue C 02/2020 Page 5