MK15 Series

Reed Sensors for SMD Mounting

MEDER electronic



APPLICATIONS

- Electronic PCB's where all components are surface mounted
- Telecommunication applications Hook switch in mobile and hard-wired phones
- Switching element in microphones

DESCRIPTION

MK15 are magnetically operated Reed proximity switches for SMD mounting.

- Lead design 1: Flat, straight leads for PCB slot mounting.
- Lead design 2: Flat, bent SMD leads.

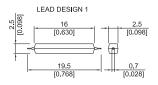
The sensors are supplied taped & reeled according to IEC 286/part 3 suitable for auto-placement. The special features of this series are the small dimensions of only $19.5 \times 2.5 \times 2.5$ mm and the simple internal structure (low-cost version).

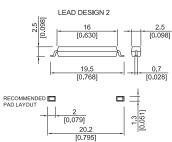
FEATURES

- · Excellent for low power operations
- · High power switches available
- · Six operate sensitivities available
- Tape and Reel available
- · No external power required for sensor operation
- UL approved

DIMENSIONS

All dimensions in mm [inches]





MAGNETIC SENSITIVITY

Sensitivity class	Pull In At Range
В	10 - 15
С	15 - 20
D	20 - 25
E	25 - 30
F	30 - 35
G	35 - 40

ORDER INFORMATION

Part Number Example

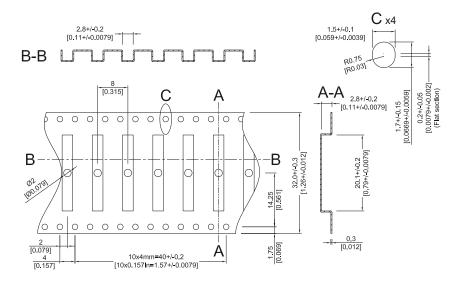
MK15 - B - 1

B is the magnetic sensitivity **1** is the lead design

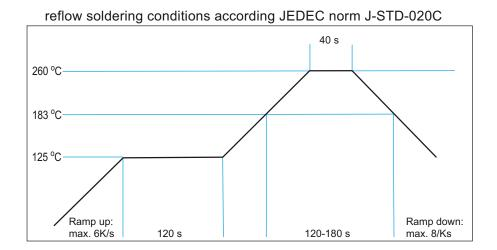
Series	Magnetic Sensitivity	Lead Design		
MK15 -	X -	х		
Options	B, C, D, E, F, G	1.2		

MK15 Series Reed Sensors for SMD Mounting

TAPE & REEL



SOLDERING INFORMATION



MEDER electronic

MK15 Series Reed Sensors for SMD Mounting

CONTACT DATA

All Data at 20° C	Contact Form \rightarrow	Form A			
Contact Ratings	Conditions	Min.	Тур.	Max.	Units
Switching Power	Any DC combination of V & A not to exceed their individual max.'s			10	w
Switching Voltage	DC or peak AC			200	V
Switching Current	DC or peak AC			0.5	А
Carry Current	DC or peak AC			1.25	А
Static Contact Resistance	w/ 0.5 V & 10 mA			150	mΩ
Dynamic Contact Resistance	Measured w/ 0.5 V & 50 mA , 1.5 ms after closure			200	mΩ
Insulation Resistance across Contacts	100 volts applied	10 ¹²			Ω
Breakdown Voltage across Contact	Voltage applied for 60 sec. min.	225			VDC
Operation Time incl. Bounce	Measured w/ 100 % overdrive			0.5	ms
Release Time	Measured w/ no coil suppression			0.1	ms
Capacitance	at 10 kHz cross contact		0.2		pF
Contact Operation *					
Must Operate Condition	Steady state field	10		30	AT
Must Release Condition	Steady state field	4		27	AT
Environmental Data					
Shock Resistance	1/2 sinus wave duration 11 ms			50	g
Vibration Resistance	From 10 - 2000 Hz			20	g
Ambient Temperature	10°C/ minute max. allowable	-40		85	°C
Stock Temperature	10°C/ minute max. allowable	-50		85	°C
Soldering Temperature	5 sec. dwell			260	°C

* These ranges refer to the uncut / unmodified Reed Switches described in our Reed Switch section. Consult factory if more detail is required.