

NPS40-M Series

60 Watts

Data Sheet

Total Power: 40 - 60 Watts **Input Voltage:** 90 - 264 Vac 127 - 300 Vdc

of Outputs: Single

SPECIAL FEATURES

- Medical and ITE safety approvals
- Universal input
- Less than 1U high
- 2" x 4" footprint
- Remote sense
- Overload and short circuit protection
- Adjustable output voltage
- High efficiency
- High MTBF
- Built in EMI filter (CISPR 22 Class B)
- International Efficiency Level V, Energy Star 2.0 & CeC compliant (except NPS42-M)
- Less than 300 mW no-load power consumption
- 0 °C to +80 °C operation
- Input power < 74 watts</p>
- Complies with EN61000-3-2
- Class I approved
- Class II approved (with Class A EMI)
- LPX100 enclosure kit available
- Dual AC fuses
- RoHS compliant

SAFETY

TUV: 60950, 60601-1
UL: 60950, 60601-1
CSA: 60950, 60601-1
NEMKO: 60950, 60601-1
CB: Certificate and report

CE: Mark (LVD)CQC: Mark

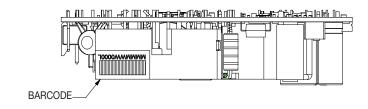


Electrical Specifications		
Input		
Input range	90 - 264 Vac (wide range) 127 - 300 Vdc	
Frequency	47 - 63 Hz	
Inrush current	< 50 A peak @ 230 Vac, cold start @ 25° C	
Input power	< 74 Watts	
Efficiency	87% average (as per Energy Star 2.0 standard) (NPS42-M, 80%)	
EMI/RFI	FCC Class B conducted; CISPR 22 Class B conducted; EN55022 Class B conducted, VDE0878PT3 Class B conducted	
Safety ground leakage current	275 μA @ 50/60 Hz; 264 Vac input	
Output		
Maximum power	45 W for convection (NPS42-M, 40 W). 60 W with 200LFM forced air (NPS42-M, 55 W)	
Adjustment range	±20% minimum (-10%, +20% for NPS42-M)	
Hold-up time	13/75 ms 115/230 Vac input line	
Overload protection	Short circuit protection on all outputs. Case overload protected @ 110-160% of normal rating	
Overvoltage protection	30-50% above nominal output	
Remote sense	Compensated for 0.5 V lead drop max. Will operate without remote sense connected. Reverse connection protected.	

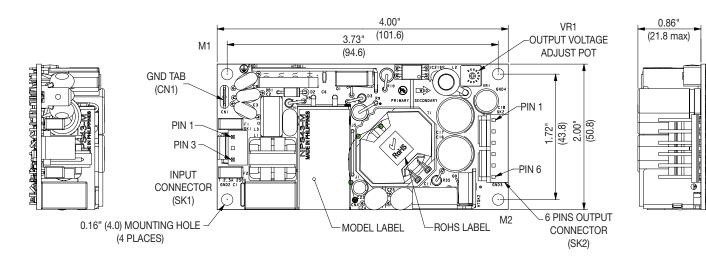


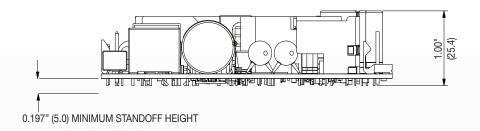
Environmental Specifications		
Operating temperature	Operating temperature 0° to 50 °C ambient derate each output at 2.5% per degree from 50° to 80 °C20 °C start up	
Storage temperature	-45 °C to +85 °C	
Electromagnetic susceptibility	Designed to meet EN61000-4; -2, -3, -4, -5, -6, -8, -11 Level 3	
Humidity	Operating; non-condensing 10% to 90% RH	
Vibration	IEC68-2-6 to the levels of IEC721-3-2	
MTBF demonstrated	> 550,000 hours at full load and 25 °C ambient conditions	

Mechanical Drawing



11 11 11





Ordering Information							
Model Number	Output Voltage	Minimum Load	Maximum Load with Convection Cooling	Maximum Load with 200LFM Forced Air	Peak Load ¹ Regulation ²		Ripple P/P (PARD)³
NPS42-M	5 V	0 A	8 A	11 A	13 A	± 2%	50 mV
NPS43-M	12 V	0 A	3.75 A	5 A	5.5 A	± 2%	120 mV
NPS44-M	15 V	0 A	3 A	4 A	4.4 A	± 2%	150 mV
NPS45-M	24 V	0 A	1.9 A	2.5 A	2.75 A	± 2%	240 mV
NPS48-M	48 V	0 A	0.94 A	1.25 A	1.38 A	± 2%	480 mV

- 1. Peak current lasting < 15 seconds with a maximum 10% duty cycle.
- 2. At 25 °C including initial tolerance, line voltage, load currents and output voltages adjusted to factory settings.

1 11 1

- 3. Peak-to-peak with 20 MHz bandwidth and 10 µF (tantalum capacitor) in parallel with a 0.1 µF capacitor at rated line voltage and load ranges.
- 4. This product is a Component Power Supply and is only for inclusion by professional installers within other equipment and must not be operated as a standalone product. EMC compliance to appropriate standards must be verified at the system level. This product is for sale to OEMs and System Integrators, including through Distribution Channels. It is not intended for sale to End Users.

Pin Assignments					
Connector	NPS42-M	NPS43-M	NPS44-M	NPS45-M	NPS48-M
SK1-1	Line	Line	Line	Line	Line
SK1-3	Neutral	Neutral	Neutral	Neutral	Neutral
CN1	Ground	Ground	Ground	Ground	Ground
SK2-1	+5 V	+12 V	+15 V	+24 V	+48 V
SK2-2	+5 V	+12 V	+15 V	+24 V	+48 V
SK2-3	Common	Common	Common	Common	Common
SK2-4	Common	Common	Common	Common	Common
SK2-5	-Sense	-Sense	-Sense	-Sense	-Sense
SK2-6	+Sense	+Sense	+Sense	+Sense	+Sense

Mating Connectors		
AC Input	Molex 09-50-8031 (USA) 09-91-0300 (UK) PINS: 08-52-0113	
DC Outputs	Molex 09-50-8061 (USA) 09-93-0600 (UK) PINS: 08-52-0113	
Artesyn Embedde the above	ed Power Connector Kit #70-841-006, includes all of	

Notes:

- 1. Specifications subject to change without notice.
- 2. All dimensions in inches (mm), tolerance is ±0.02" (±0.5mm)
- 3. Mounting holes M1 and M2 should be grounded for EMI purposes.
- 4. Mounting hole M1 is safety ground connection.
- 5. Specifications are for convection rating at factory settings at 115 VAC input, 25 °C unless otherwise stated.
- 6. For DC input an external DC safety rated fuse must be used
- 7. Warranty: 2 year
- 8. Weight: 0.26lbs/0.118kg

WORLDWIDE OFFICES

Americas

2900 South Diablo Way Suite B100 Tempe, AZ 85282, USA +1 888 412 7832

Europe (UK)

Ground Floor Offices, Barberry House 4 Harbour Buildings, Waterfront West Brierley Hill, West Midlands DY5 1LN, UK +44 (0) 1384 842 211

Asia (HK)

14/F, Lu Plaza 2 Wing Yip Street Kwun Tong, Kowloon Hong Kong +852 2176 3333



www.artesyn.com

For more information: www.artesyn.com
For support: productsupport.ep@artesyn.com