

Model No. FYLF-1130UA1C

Date / Rev. 2019.03.06 / A

PRODUCT SPECIFICATION

Model No.: FYLF-1130UA1C

Features:

- **■** Flux LED Type
- Size (mm):Φ5*7.62*7.62
- **■** Emitting Color:Amber
- Lens Type:Water clear
- ■Pb-free Reflow soldering application
- **■RoHS Compliant**



Applications:

- ■Indicators
- Automotive application
- **■** Decorative lighting
- **■**Illuminations









Zip:315103

| CUSTOMER APPROVED SIGNATURES | APPROVED BY | SALES BY | PREPARED BY |
|------------------------------|-------------|---------------------------------|---------------------------------|
| | | Foryard S011 2019. 03. 06 | Foryard E001 2019, 03, 06 |

NINGBO FORYARD OPTOELECTRONICS CO.,LTD

Add:No. 666 Jinghua Road, Hi-tech Park, Ningbo, Zhejiang, China

Tel: 0086-574-87933652 87927870 87922206

Fax: 0086-574-87927917

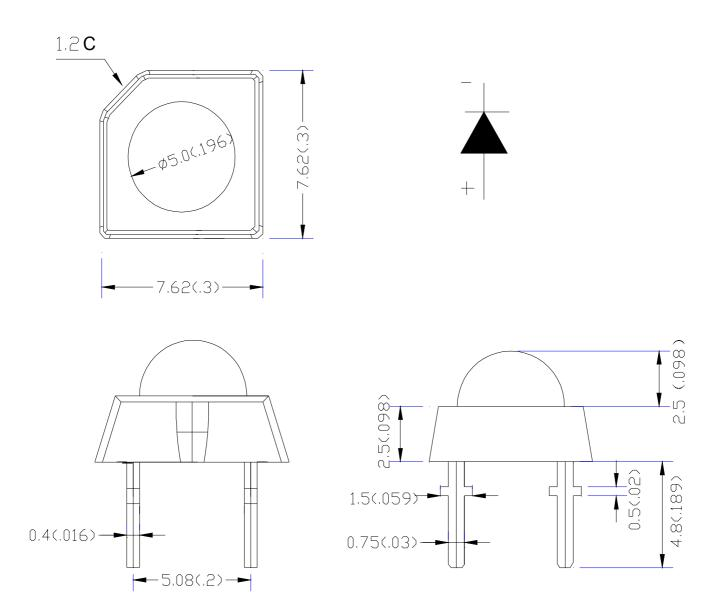
E-mail:Sales@foryard.com (General)

Http://www.foryard.com



| Model No. | FYLF-1130UA1C |
|-------------|----------------|
| Date / Rev. | 2019.03.06 / A |

Mechanical Dimensions



Notes:

- 1. Dimension in millimeter [inch], tolerance is ± 0.25 [.010] and angle is $\pm 1^{\circ}$ unless otherwise noted.
- 2. Bending≤Length*1%.
- 3. The specifications, characteristics and technical data described in the datasheet are subject to change without prior notice.



| Model No. | FYLF-1130UA1C |
|-------------|----------------|
| Date / Rev. | 2019.03.06 / A |

■ Absolute Maximun Ratings(Ta=25°C)

| Items | Symbol | Absolute maximum Rating | Unit |
|-----------------------|--------|-----------------------------|--------------|
| Forward Current(DC) | IF | 30 | mA |
| Peak Forward Current* | IFP | 100 | mA |
| Power Dissipation | PD | 120 | Mw |
| Operation Temperature | Topr | -40° C+85° C | $^{\circ}$ C |
| Storage Temperature | Tstg | -40°C+100°C | $^{\circ}$ C |
| Reverse Voltage | VR | 5 | V |
| Soldering Temperature | Tsol | Reflow Soldering:260°C/3sec | |

^{*}Pulse width ≦ 1msec duty ≦ 1/10

■ Typical Electrical &Optical Charcteristics(Ta=25°C)

| pical Electrical &Optical Charcteristics(Ta=25°C) | | | | | | |
|---|--------|-----------|---------|------|------|------|
| Items | Symbol | Condition | Min. | Тур. | Max | Unit |
| Forward Voltage | VF | IF = 20mA | T R1.70 | | 2.40 | V |
| Reverse Current | IR | VR = 5V | | | 10 | uA |
| Peak Emission | λр | IF = 20mA | | 610 | | nm |
| Dominant Wavelength | λd | IF = 20mA | 603 | | 613 | nm |
| Luminous Intensity | IV | IF = 20mA | | 900 | | mcd |
| 50% Power Angle | 2θ½ | IF = 20mA | | 90 | | Deg |

■ Material

| Item | Reflector | Wire | Encapsulate | Chip |
|----------|-----------|------|-------------|-------|
| Material | Copper | Gold | Ероху | InGaN |

Note:

Http://www.foryard.com

^{1.}Luminous Intensity is based on the Foryard standards.

^{2.}Pay attention about static for InGaN

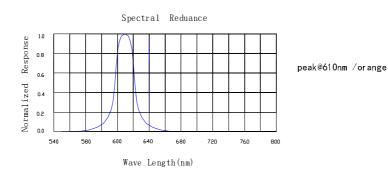


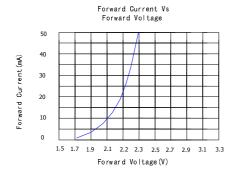
 Model No.
 FYLF-1130UA1C

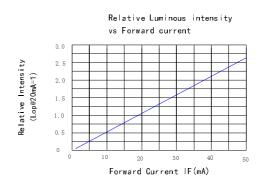
 Date / Rev.
 2019.03.06 / A

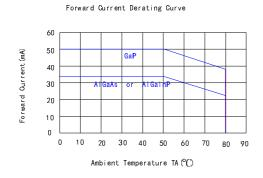
Model No.: FYLF-1130UA1C

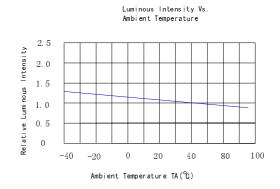
■ Typical Eletrical/Optical Characteristics Curves(Ta=25° C Unless Otherwise Noted)



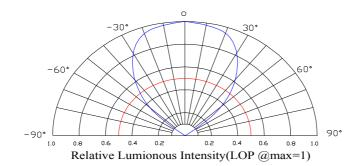








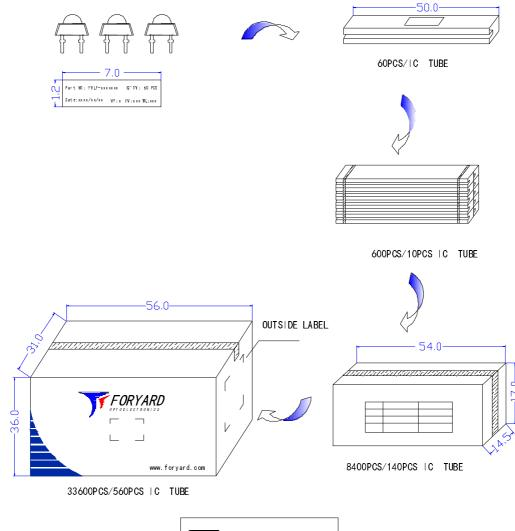
Radiation pattern.





| Model No. | FYLF-1130UA1C |
|-------------|----------------|
| Date / Rev. | 2019.03.06 / A |

■ Packing Diagram





OUTSIDE LABEL

Note: The specifications are subject to change without notice. Please contact us for updated information.



| Model No. | FYLF-1130UA1C |
|-------------|----------------|
| Date / Rev. | 2019.03.06 / A |

■ Precautions for use:

1. Storage

Any mechanical force or any excess vibration shall not be accepted to apply during cooling process to normal temperature after soldering.

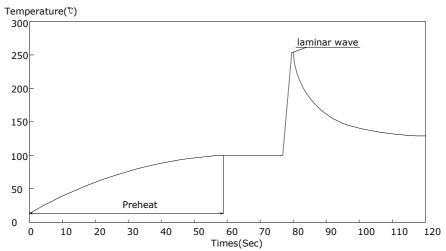
Avoid quick cooling.

Lead frames are silver plated copper alloy. The silver plate surface may be affected by environments which contains corrosive substances. Please avoid conditions which may cause the LEDs to corrode, tarnish or discolour.

2. Soldering

| Manual Soldering | | Solder Dipping | | |
|------------------|--|--------------------|--|--|
| Soldering Iron | 35W max. | Preheat | 110℃ max | |
| Temperature | 280°C max(63/37 Solder) | Preheat time | 60 seconds max. | |
| | 300℃ max(Pb free solder | Solder temperature | 63/37 Solder:235°C (245°C max | |
| Soldering Time | 3 seconds max. | DETRONIC | Pb-free solder:255°C (260°C ma | |
| Position | Not less than 3mm from the base of the epoxy | Dipping Time | 3 seconds max. | |
| | | Position | Not less than 3mm from the base of the epoxy | |

Recommended soldering profile:



| Solder=Sn 63-Pb 37 | Solder= Pb-Free |
|--|--|
| Peak preheat temperature:100-110℃ | Peak preheat temperature:100-110℃ |
| Total preheat time:50-60seconds | Total preheat time:50-60seconds |
| Peak profile fit temperature:235°C (max 245°C) | Peak profile fit temperature:260°C max |
| well time above 200°C should not exceed 3 second | Dwell time above 200 $^\circ \! \mathbb C$ should not exceed 3 seconds |



| Model No. | FYLF-1130UA1C |
|-------------|----------------|
| Date / Rev. | 2019.03.06 / A |

Caution:

The LEDs must not be repositioned after soldering. Do not apply any stress to the lead particularly when heat.

3. Static Electricity

Static Electricity and surge voltage damage the LEDs. So it is recommended that an ESD wrist band, ESD shoe strap or an anti-electrostatic glove be used when handling the LEDs.

All devices, equipment and machinery must be properly grounded.

4. Others

Reverse voltage should not exceed the absolute maximum rating on the data sheet.

The LED leads may become tarnished if they contact hydrogen sulphide or other gaseous chemicals.

The colour of the LEDs is changed slightly an operating current and thermal.

This device should not be used in any type of fluid such as water, oil, organic solvent and etc.

When washing is required, IPA (Isopropyl Alcohol) should be used.

The influence of ultrasonic cleaning on the leds depends on factors such as ultrasonic power and the way. Gallium arsenide is used in some of the products listed in this publication. These products are dangerous if they are burned or smashed in the process of disposal, It is also dangerous to drink the liquid or inhale the generated by such products when chemically disposed.

High-brightness LED light may injure human eyes. Avoid looking directly into lighted LED.

The appearance and specifications of the product may be modified for improvement without notice.

Http://www.foryard.com Page: 7/7