

VOLTAGE

**FEATURES** 

· Low profile package

• High surge capacity

**MECHANICAL DATA** 

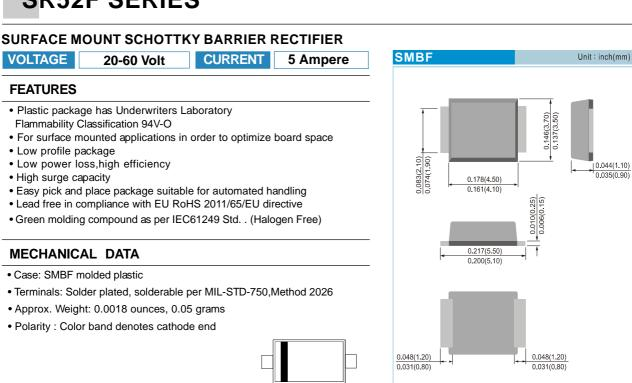
• Case: SMBF molded plastic

## **SR52F SERIES**

Flammability Classification 94V-O

· Low power loss, high efficiency

20-60 Volt



MAXIMUM RATINGS AND ELECTRICAL CHARACTERISTICS (TA=25°C unless otherwise noted)

Anode

Cathode

PARAMETER	SYMBOL	SR52F	SR53F	SR54F	SR55F	SR56F	UNITS
Recurrent Peak Reverse Voltage	V <sub>rrm</sub>	20	30	40	50	60	V
RMS Voltage	V <sub>rms</sub>	14	21	28	35	42	V
DC Blocking Voltage	V <sub>R</sub>	20	30	40	50	60	V
Average Forward Current	I <sub>F(AV)</sub>	5.0					А
Peak Forward Surge Current : 8.3ms single half sine-wave superimposed on rated load	I <sub>fsm</sub>	100					А
Forward Voltage at 5.0A	V <sub>F</sub>	0.55 0.7			V		
DC Reverse Current at Rated T <sub>j</sub> =25°C DC Blocking Voltage	I <sub>R</sub>	0.1				mA	
Typical Junction capacitance VR=4V,1MHz	C	235 190		90	pF		
Typical Thermal Resistance ,Junction to Lead (Note 1) Junction to Ambient (Note 2)	R <sub>ejl</sub> R <sub>eja</sub>	17 135				°C / W	
Operating Junction Temperature and Storage Temperature Range		-55 to +150				°C	

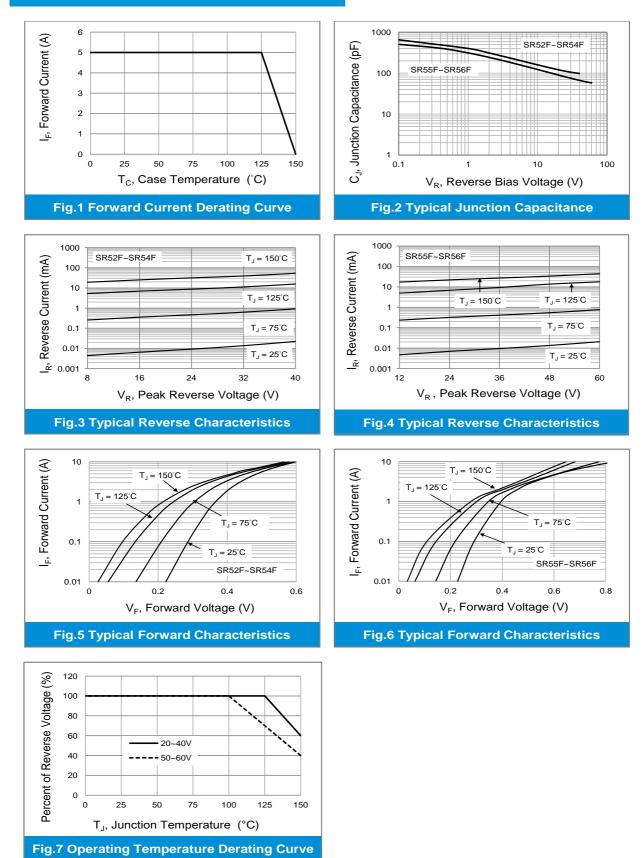
#### NOTES :

1.Mounted on a FR4 PCB, single-sided copper, with 48cm<sup>2</sup>copper pad area. 2.Mounted on a FR4 PCB, single-sided copper, mini pad.

0.044(1.10) 0.035(0.90)

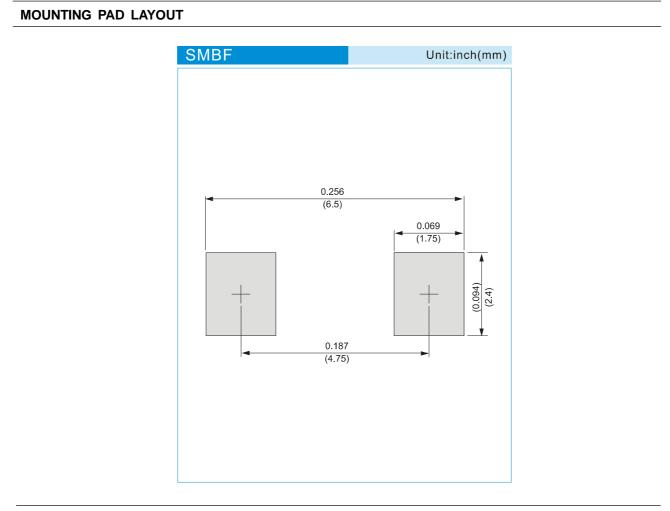
## **SR52F SERIES**

### **RATING AND CHARACTERISTIC CURVES**





# SR52F SERIES



### **ORDER INFORMATION**

Packing information

T/R - 5K per 13" plastic Reel



## **SR52F SERIES**

### Part No\_packing code\_Version

SR52F\_R1\_00001 SR52F\_R2\_00001

### For example :

RB500V-40\_R2\_00001



- Serial number

• Version code means HF

- Packing size code means 13"
- Packing type means T/R

Packing Code XX					Version Code XXXXX				
Packing type	1 <sup>st</sup> Code	Packing size code	2 <sup>nd</sup> Code	HF or RoHS	1 <sup>st</sup> Code	2 <sup>nd</sup> ~5 <sup>th</sup> Code			
Tape and Ammunition Box (T/B)	A	N/A	0	HF	0	serial number			
Tape and Reel (T/R)	R	7"	1	RoHS	1	serial number			
Bulk Packing (B/P)	В	13"	2						
Tube Packing (T/P)	т	26mm	X						
Tape and Reel (Right Oriented) (TRR)	S	52mm	Y						
Tape and Reel (Left Oriented) (TRL)	L	PANASERT T/B CATHODE UP (PBCU)	U						
FORMING	F	PANASERT T/B CATHODE DOWN (PBCD)	D						







### Disclaimer

- Reproducing and modifying information of the document is prohibited without permission from Panjit International Inc..
- Panjit International Inc. reserves the rights to make changes of the content herein the document anytime without notification. Please refer to our website for the latest document.
- Panjit International Inc. disclaims any and all liability arising out of the application or use of any product including damages incidentally and consequentially occurred.
- Panjit International Inc. does not assume any and all implied warranties, including warranties of fitness for particular purpose, non-infringement and merchantability.
- Applications shown on the herein document are examples of standard use and operation. Customers are responsible in comprehending the suitable use in particular applications. Panjit International Inc. makes no representation or warranty that such applications will be suitable for the specified use without further testing or modification.
- The products shown herein are not designed and authorized for equipments requiring high level of reliability or relating to human life and for any applications concerning life-saving or life-sustaining, such as medical instruments, transportation equipment, aerospace machinery et cetera. Customers using or selling these products for use in such applications do so at their own risk and agree to fully indemnify Panjit International Inc. for any damages resulting from such improper use or sale.
- Since Panjit uses lot number as the tracking base, please provide the lot number for tracking when complaining.