



SMALL SIGNAL SCHOTTKY BARRIES SWITCHING DIODES

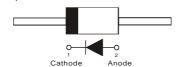
VOLTAGE 20 to 40 Volt CURRENT 0.35 Ampere

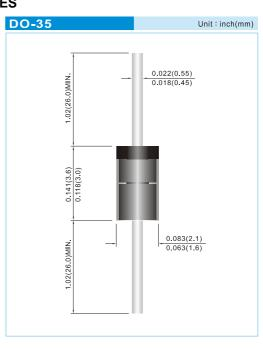
FEATURES

- Low Forward Voltage Drop
- Guard Ring Construction for Transient Protection
- Low Reverse Recovery Time
- Low Reverse Capacitance
- Lead free in compliance with EU RoHS 2011/65/EU directive

MECHANICAL DATA

- Case: Molded Glass DO-35
- Terminals: Solderable per MIL-STD-750, Method 2026
- Approx. Weight: 0.00465 ounces, 0.131 grams
- · Packing information
 - B 2K per Bulk box
 - T/R 10K per 15" plastic Reel
 - T/B 5K per horiz. tape & Ammo box





MAXIMUM RATINGS AND ELECTRICAL CHARACTERISTICS (TJ=25°C unless otherwise noted)

PARAMETER	SYMBOL	SD103A	SD103B	SD103C	UNITS
Marking Code	-	103A	103B	103C	-
Peak Repetitive Reverse Voltage	V _{RRM}	40	30	20	V
RMS Reverse Voltage	V _{RMS}	28	21	14	V
Max. Average Rectified Current	I _{F(AV)}		mA		
Peak Forward Surge Current, t ≤0.3ms	I _{FSM}		А		
Power Dissipation Derate Above 25°C	P _D		mW		
Maximum Forward Voltage, $I_F = 20 \text{mA}$ $I_F = 200 \text{mA}$	V _F		V		
Maximum Reverse Current	I _R	5@30V	5@20V	5@10V	μА
Typical Junction Capacitance (Note 1)	C		pF		
Typical Reverse Recovery (Note 2)	t _{rr}		ns		
Typical Thermal Resistance	R _{eJA}		°C / W		
Storage Temperature Range	T _{STG}		°C		
Operating Junction Temperature Range	T _J		°C		

NOTE:

- 1. CJ at VR=0, f=1MHZ
- 2. From IF=50mA to IR=200mA, RL=100 Ω





RATING AND CHARACTERISTIC CURVES

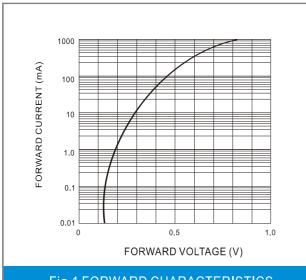


Fig.1 FORWARD CHARACTERISTICS

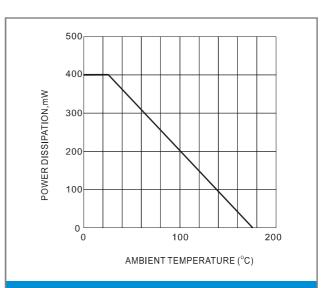
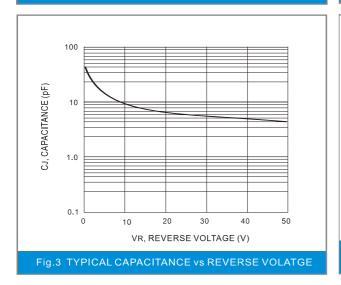


Fig.2 POWER DISSIPATION DERATING CURVE



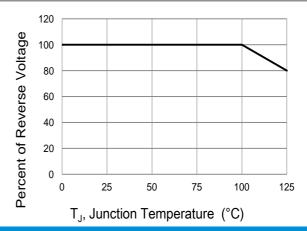


Fig.4 Operating Temperature Derating Curve

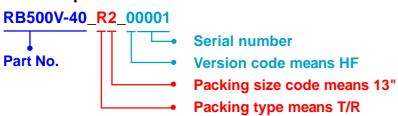




Part No_packing code_Version

SD103A_AX_10001 SD103A_AY_10001 SD103A_R2_10001 SD103A_B0_10001

For example:



Packing Code XX				Version Code XXXXX			
Packing type	1 st Code	Packing size code	2 nd Code	HF or RoHS	1st Code	2 nd ~5 th Code	
Tape and Ammunition Box (T/B)	Α	N/A	0	HF	0	serial number	
Tape and Reel (T/R)	R	7"	1	RoHS	1	serial number	
Bulk Packing (B/P)	В	13"	2				
Tube Packing (T/P)	Т	26mm	X				
Tape and Reel (Right Oriented) (TRR)	S	52mm	Y				
Tape and Reel (Left Oriented) (TRL)	L	PANASERT T/B CATHODE UP (PBCU)	U			-	
FORMING	F	PANASERT T/B CATHODE DOWN (PBCD)	D				





Disclaimer

- Reproducing and modifying information of the document is prohibited without permission from Panjit International Inc..
- Panjit International Inc. reserves the rights to make changes of the content herein the document anytime without notification. Please refer to our website for the latest document.
- Panjit International Inc. disclaims any and all liability arising out of the application or use of any product including damages incidentally and consequentially occurred.
- Panjit International Inc. does not assume any and all implied warranties, including warranties
 of fitness for particular purpose, non-infringement and merchantability.
- Applications shown on the herein document are examples of standard use and operation.
 Customers are responsible in comprehending the suitable use in particular applications.
 Panjit International Inc. makes no representation or warranty that such applications will be suitable for the specified use without further testing or modification.
- The products shown herein are not designed and authorized for equipments requiring high level of reliability or relating to human life and for any applications concerning life-saving or life-sustaining, such as medical instruments, transportation equipment, aerospace machinery et cetera. Customers using or selling these products for use in such applications do so at their own risk and agree to fully indemnify Panjit International Inc. for any damages resulting from such improper use or sale.
- Since Panjit uses lot number as the tracking base, please provide the lot number for tracking when complaining.