



SCHOTTKY BARRIER RECTIFIERS

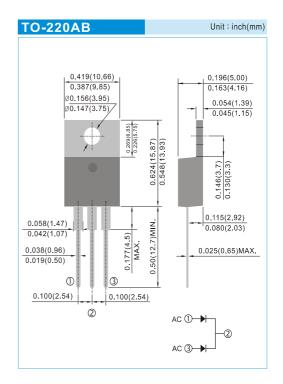
VOLTAGE 20 to 60 Volt CURRENT 25 Ampere

FEATURES

- Plastic package has Underwriters Laboratory Flammability Classification 94V-O.
 Flame Retardant Epoxy Molding Compound.
- · Low power loss, high efficiency.
- · Low forward voltage, high current capability
- · High surge capacity.
- For use in low voltage, high frequency inverters free wheeling, and polarlity protection applications.
- Lead free in compliance with EU RoHS 2011/65/EU directive
- Green molding compound as per IEC61249 Std. . (Halogen Free)

MECHANCEAL DATA

- Case: TO-220AB Molded plastic
- Terminals: Solder plated, solderable per MIL-STD-750, Method 2026
- · Polarity: As marked.
- · Standard packaging: Any
- Weight: 0.067 ounces, 1.89 grams



MAXIMUM RATINGS AND ELECTRICAL CHARACTERISTICS

Ratings at 25°C ambient temperature unless otherwise specified. Single phase, half wave, 60 Hz, resistive or inductive load. For capacitive load, derate current by 20%

PARAMETER	SYMBOL	SB2520CT	SB2530CT	SB2540CT	SB2545CT	SB2550CT	SB2560CT	UNITS
Maximum Recurrent Peak Reverse Voltage		20	30	40	45	50	60	V
Maximum RMS Voltage		14	21	28	31.5	35	42	V
Maximum DC Blocking Voltage		20	30	40	45	50	60	V
Maximum Average Forward Current	I _{F(AV)}	25						А
Peak Forward Surge Current : 8.3ms single half sine-wave superimposed on rated load	I _{FSM}	200						А
Maximum Forward Voltage at 12.5A per leg	V _F	0.55 0.75			75	V		
Maximum DC Reverse Current at $T_J=25$ °C Rated DC Blocking Voltage $T_J=100$ °C	I _R	0.2 100					mA	
Typical Thermal Resistance	R _{eJC}	2						°C / W
Operating Junction Temperature Range	T _J	-55 to +125 -55 to +150			°C			
Storage Temperature Range	T _{STG}	-55 to +150					С	

NOTE:

Both Bonding and Chip structure are available.

October 28,2016-REV.05 PAGE . 1





RATING AND CHARACTERISTIC CURVES

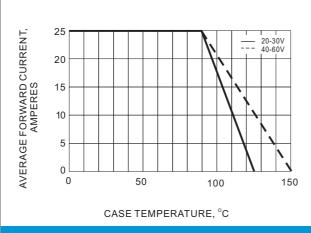


Fig.1- FORWARD CURRENT DERATING CURVE

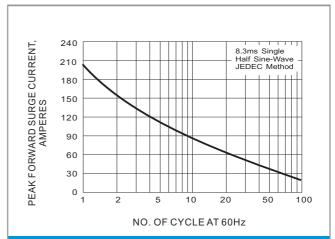


Fig.2- MAXIMUM NON - REPETITIVE SURGE **CURRENT**

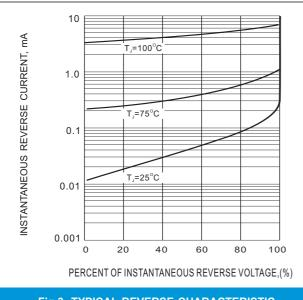


Fig.3- TYPICAL REVERSE CHARACTERISTIC

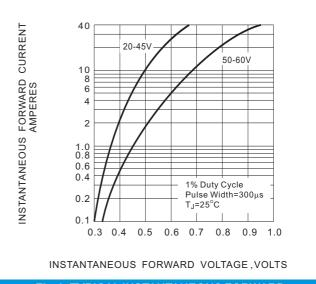


Fig.4- TYPICAL INSTANTANEOUS FORWARD CHARACTERISTIC

PAGE . 2 October 28,2016-REV.05





Part No_packing code_Version

SB2520CT_T0_00001

For example:



Packing Code XX					Version Code XXXXX			
Packing type	1 st Code	Packing size code	2 nd Code	HF or RoHS	1 st Code	2 nd ~5 th Code		
Tape and Ammunition Box (T/B)	Α	N/A	0	HF	0	serial number		
Tape and Reel (T/R)	R	7"	1	RoHS	1	serial number		
Bulk Packing (B/P)	В	13"	2					
Tube Packing (T/P)	Т	26mm	X					
Tape and Reel (Right Oriented) (TRR)	s	52mm	Y					
Tape and Reel (Left Oriented) (TRL)	L	PANASERT T/B CATHODE UP (PBCU)	U					
FORMING	F	PANASERT T/B CATHODE DOWN (PBCD)	D					

October 28,2016-REV.05 PAGE . 3





Disclaimer

- Reproducing and modifying information of the document is prohibited without permission from Panjit International Inc..
- Panjit International Inc. reserves the rights to make changes of the content herein the document anytime without notification. Please refer to our website for the latest document.
- Panjit International Inc. disclaims any and all liability arising out of the application or use of any product including damages incidentally and consequentially occurred.
- Panjit International Inc. does not assume any and all implied warranties, including warranties
 of fitness for particular purpose, non-infringement and merchantability.
- Applications shown on the herein document are examples of standard use and operation.
 Customers are responsible in comprehending the suitable use in particular applications.
 Panjit International Inc. makes no representation or warranty that such applications will be suitable for the specified use without further testing or modification.
- The products shown herein are not designed and authorized for equipments requiring high level of reliability or relating to human life and for any applications concerning life-saving or life-sustaining, such as medical instruments, transportation equipment, aerospace machinery et cetera. Customers using or selling these products for use in such applications do so at their own risk and agree to fully indemnify Panjit International Inc. for any damages resulting from such improper use or sale.
- Since Panjit uses lot number as the tracking base, please provide the lot number for tracking when complaining.

October 28,2016-REV.05 PAGE . 4