



SURFACE MOUNT SCHOTTKY DIODES

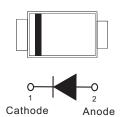
VOLTAGE 45 Volt CURRENT 100 mA

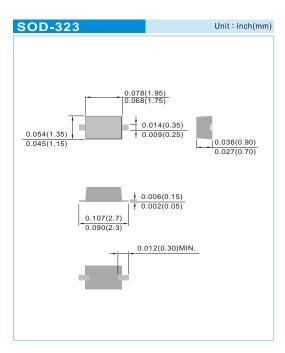
FEATURES

- Extremely Fast Switching Speed
- Very Low V_F : 0.37V (Typ) at I_F = 10mA
- Surface mount package ideally suited for autmatic insertion
- Lead free in compliance with EU RoHS 2011/65/EU directive
- Green molding compound as per IEC61249 Std. . (Halogen Free)

MECHANICAL DATA

- · Case: SOD-323, Plastic
- Terminals: Solderable per MIL-STD-750, Method 2026
- Appox Weight: 0.00014 ounces, 0.0041 grams
- · Polarity: Color band cathode
- Marking: 500





ABSOLUTE RATINGS

Parameter	Symbol	Value	Units	
Maximum Peak Reverse Voltage	V _{RRM}	45	V	
Reverse DC Voltage	V _R	30	V	
Maximum Forward Current	I _{F(AV)}	0.1	А	
Maximum Forward Peak Current at t=8.3ms	I FSM	1	А	
Power Dissipation (Note 1)	P _{TOT}	0.2	W	
Junction Temperature	T _J	-55 to + 125	°C	
Storage Temperature	T _{STG}	-55 to + 125	°C	

THERMAL CHARACTERISTICS

Parameter	Symbol	Value	Units
Thermal Resistance, Junction to Ambient (Note 1)	$R_{_{ heta_{\mathsf{JA}}}}$	700	°C/W

NOTE:

1. Mounted on an FR-4 PCB, single-sided copper, with 76.2x114.3 mm copper pad area.

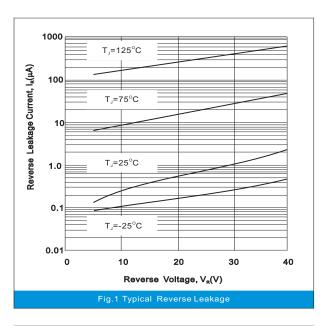


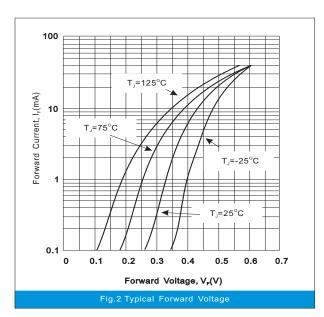


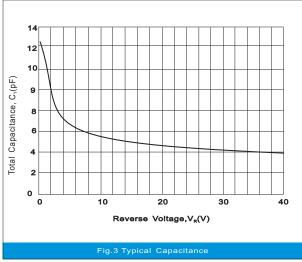
ELECTRICAL CHARACTERISTICS ($T_J = 25^{\circ}C$ unless otherwise noted)

Parameter	Symbol	Test Condition	MIN.	TYP.	MAX.	Units
Reverse Leakage Current	I _R	$V_R = 10 V$	-	-	1	μА
Forward Voltage	V _F	I _F =10mA	-	-	0.45	V
Total Capacitance	Ст	$V_R = 10V, F = 1MH_Z$	-	6	-	pF

ELECTRICAL CHARACTERISTICS CURVE







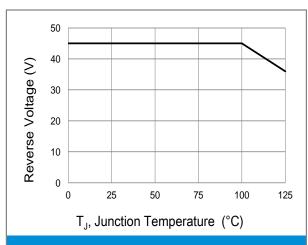
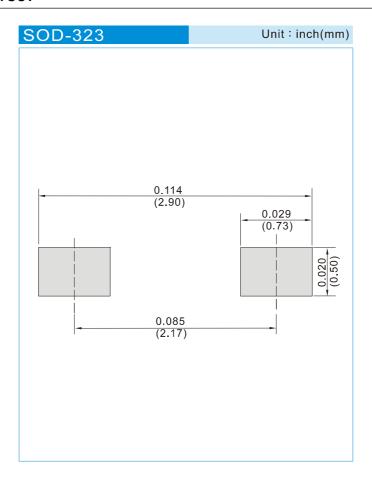


Fig.4 Operating Temperature Derating Curve





MOUNTING PAD LAYOUT



ORDER INFORMATION

• Packing information

T/R - 12K per 13" plastic Reel

T/R - 5K per 7" plastic Reel

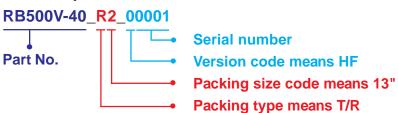




Part No_packing code_Version

RB500V-40_R1_00001 RB500V-40_R2_00001

For example:



Packing Code XX			Version Code XXXXX			
Packing type	1 st Code	Packing size code	2 nd Code	HF or RoHS	1 st Code	2 nd ~5 th Code
Tape and Ammunition Box (T/B)	Α	N/A	0	HF	0	serial number
Tape and Reel (T/R)	R	7"	1	RoHS	1	serial number
Bulk Packing (B/P)	В	13"	2			
Tube Packing (T/P)	Т	26mm	Х			
Tape and Reel (Right Oriented) (TRR)	S	52mm	Y			
Tape and Reel (Left Oriented) (TRL)	L	PANASERT T/B CATHODE UP (PBCU)	U			
FORMING	F	PANASERT T/B CATHODE DOWN (PBCD)	D			





Disclaimer

- Reproducing and modifying information of the document is prohibited without permission from Panjit International Inc..
- Panjit International Inc. reserves the rights to make changes of the content herein the document anytime without notification. Please refer to our website for the latest document.
- Panjit International Inc. disclaims any and all liability arising out of the application or use of any product including damages incidentally and consequentially occurred.
- Panjit International Inc. does not assume any and all implied warranties, including warranties
 of fitness for particular purpose, non-infringement and merchantability.
- Applications shown on the herein document are examples of standard use and operation.
 Customers are responsible in comprehending the suitable use in particular applications.
 Panjit International Inc. makes no representation or warranty that such applications will be suitable for the specified use without further testing or modification.
- The products shown herein are not designed and authorized for equipments requiring high level of reliability or relating to human life and for any applications concerning life-saving or life-sustaining, such as medical instruments, transportation equipment, aerospace machinery et cetera. Customers using or selling these products for use in such applications do so at their own risk and agree to fully indemnify Panjit International Inc. for any damages resulting from such improper use or sale.
- Since Panjit uses lot number as the tracking base, please provide the lot number for tracking when complaining.