

SURFACE MOUNT SCHOTTKY DIODES

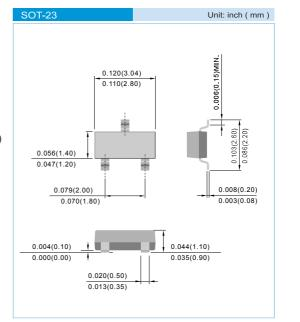
VOLTAGE 20 Volts CURRENT 200 mA

FEATURES

- Very Low VF: 0.32V (Typ) at IF = 1mA
- Low Capacitance: 2.5 pF (Max) at VR=0V
- Extremely Fast Switching Speed
- · Lead free in comply with EU RoHS 2002/95/EC directives.
- Green molding compound as per IEC61249 Std. . (Halogen Free)

MECHANICAL DATA

- · Case: SOT-23, Plastic
- Terminals: Solderable per MIL-STD-750, Method 2026
- Approx. Weight: 0.0084 gram



MAXIMUM RATINGS AND ELECTRICAL AHARACTERISTICS

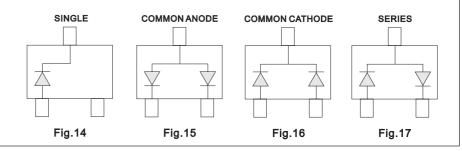
Ratings at 25°C ambient temperature unless otherwise specified.

Single phase, half wave, 60Hz, resistive or inductive load. For capacitive load, derate current by 20%

PARAMETER	Symbol	MMBD717	MMBD717A	MMBD717C	MMBD717S	Units
Marking Code	-	P70	P72	P73	P74	-
Maximum Reverse Voltage	V _R	20				V
Peak Reverse Voltage	V _{RRM}	20				V
Maximum Forward Current	I _F	0.2				А
Power Dissipation (Note 1)	P _{TOT}	200				mW
Thermal Resistance, Junction to Ambient	R _{eja}	556				°C/W
Junction Temperature	TJ	-55 to 150				°C
Storage Temperature at Temp=25°C	T _{stg}	-55 to 150				°C
Circuit Figure	-	SINGLE	COMMON ANODE	COMMON CATHODE	SERIES	-

Note:

1. FR-4 Board = 70 x 60 x 1mm.

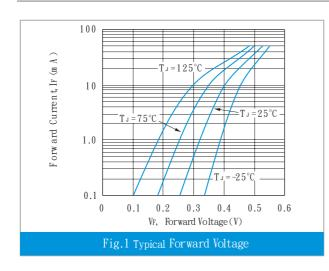


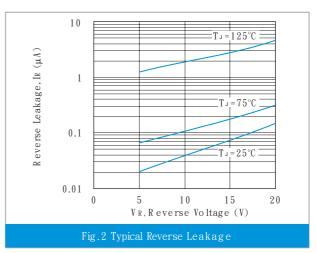


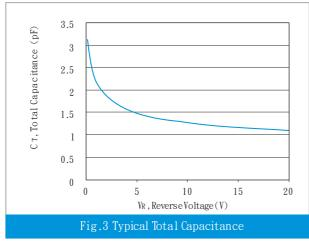
ELECTRICAL CHARACTERISTICS (each diode) (T₁ = 25°C unless otherwise noted)

Parameter	Symbol	Test Condition	Min.	Тур.	Max.	Units
Reverse Breakdown Voltage	V _(BR)	I _R =10μΑ	20	-	-	V
Reverse Leakage Current	l _R	V _R =10V	-	-	1.0	μΑ
Forword Voltage	V _F	I _F =1.0mA	-	-	0.37	V
Total Capacitance	C」	V _R =1V, f=1.0MHz	-	-	2.5	pF

ELECTRICAL CHARACTERISTICS CURVE

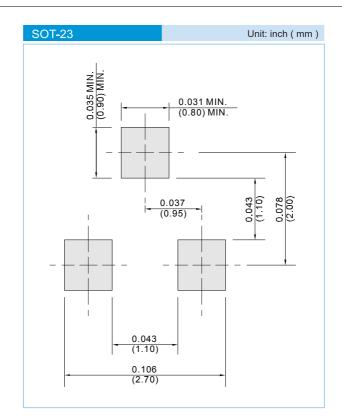








MOUNTING PAD LAYOUT



ORDER INFORMATION

Packing information
T/R - 12K per 13" plastic Reel
T/R - 3K per 7" plastic Reel



MMBD717 SE	RIE	S						
Part No_packing code MMBD717_R1_00001 MMBD717_R2_00001	_Versi	on						
For example : <u>RB500V-40_R2_00001</u> Part No. Version code means HF Packing size code means 13" Packing type means T/R								
	Packing Code XX			Version Code XXXXX		XXXXX		
Packing type	1 st Code	Packing size code	2 nd Code	HF or RoHS	1 st Code	2 nd ~5 th Code		
Tape and Ammunition Box (T/B)	Α	N/A	0	HF	0	serial number		
Tape and Reel (T/R)	R	7"	1	RoHS	1	serial number		
Bulk Packing (B/P)	В	13"	2					
Tube Packing (T/P)	Т	26mm	X					
Tape and Reel (Right Oriented) (TRR)	S	52mm	Y					

PANASERT T/B CATHODE UP

(PBCU) PANASERT T/B CATHODE DOWN (PBCD) U

D

Tape and Reel (Left Oriented) (TRL)

FORMING

L

F





Disclaimer

- Reproducing and modifying information of the document is prohibited without permission from Panjit International Inc..
- Panjit International Inc. reserves the rights to make changes of the content herein the document anytime without notification. Please refer to our website for the latest document.
- Panjit International Inc. disclaims any and all liability arising out of the application or use of any product including damages incidentally and consequentially occurred.
- Panjit International Inc. does not assume any and all implied warranties, including warranties of fitness for particular purpose, non-infringement and merchantability.
- Applications shown on the herein document are examples of standard use and operation. Customers are responsible in comprehending the suitable use in particular applications. Panjit International Inc. makes no representation or warranty that such applications will be suitable for the specified use without further testing or modification.
- The products shown herein are not designed and authorized for equipments requiring high level of reliability or relating to human life and for any applications concerning life-saving or life-sustaining, such as medical instruments, transportation equipment, aerospace machinery et cetera. Customers using or selling these products for use in such applications do so at their own risk and agree to fully indemnify Panjit International Inc. for any damages resulting from such improper use or sale.