



### ULTRA LOW IR SCHOTTKY BARRIER RECTIFIERS

Voltage

150 V

Current

3 A

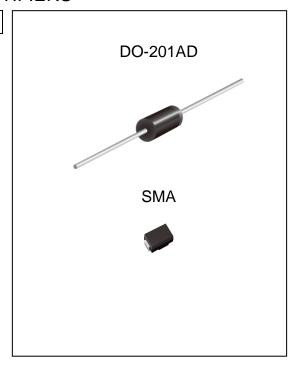
#### **Features**

- Plastic package has Underwriters Laboratory Flammability Classification 94V-O.
   Flame Retardant Epoxy Molding Compound.
- Low power loss, high efficiency.
- High current capability
- High junction temperature capability
- Lead free in compliance with EU RoHS 2011/65/EU directive
- Green molding compound as per IEC61249 Std. . (Halogen Free) (SMA)

#### Mechanical Data

- Case: SMA, DO-201AD package
- Terminals: solder plated, solderable per MIL-STD-750, Method 2026
- SMA Weight: 0.0024 ounces, 0.068 grams.
- DO-201AD Weight: 0.0403 ounces, 1.142 grams.
- Marking: Part number

	150V
SMA	SX3H15
DO-201AD	MBR3H150SS



### Maximum Ratings And Electrical Characteristics (T<sub>A</sub>=25°C unless otherwise noted)

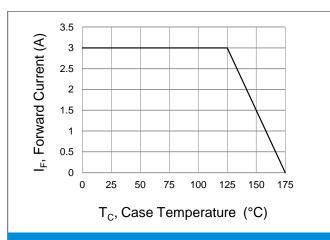
PARAMETER		SYMBOL	150V	UNIT	
Maximum repetitive peak reverse voltage		Vrrm	150	V	
Maximum rms voltage		VRMS	105	V	
Maximum dc blocking voltage		VR	150	V	
Maximum average forward rectified current		<b>I</b> F(AV)	3	Α	
Peak forward surge current: 8.3ms single half sine- wave superimposed on rated load		İFSM	80	А	
Maximum forward voltage at 3A		VF	0.85	V	
Maximum dc reverse current	T <sub>J</sub> =25°C		0.5	μΑ	
at rated dc blocking voltage	T <sub>J</sub> =125°C	l <sub>R</sub>	1	mA	
Typical thermal resistance	SMA(Note 1)		22	°C/W	
	DO-201AD(Note 2)	R <sub>eJC</sub>	17		
Operating junction temperature range		TJ	-55 to +175	°C	
Storage temperature range		Тѕтс	-55 to +175	°C	

Note: 1. Mounted on a FR4 PCB, single-sided copper, with  $100 cm^2$  copper pad area

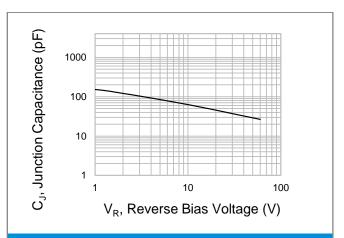
2. The testing condition of the thermal resistance (junction to case) is based on 10 mm lead length between two 10cm x 10cm copper pad



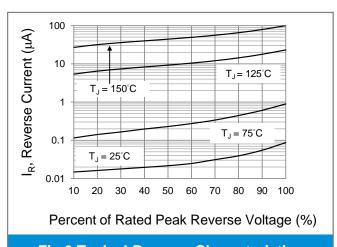




**Fig.1 Forward Current Derating Curve** 



**Fig.2 Typical Junction Capacitance** 



**Fig.3 Typical Reverse Characteristics** 

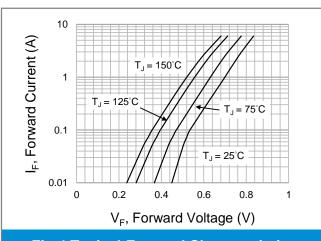
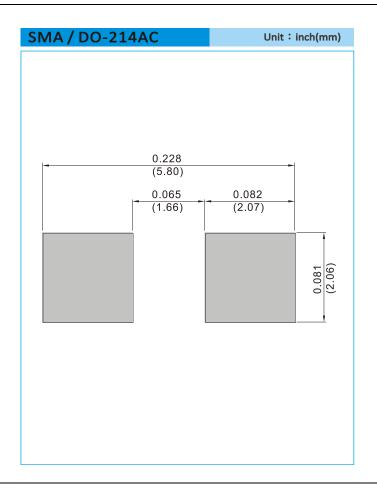


Fig.4 Typical Forward Characteristics





#### **MOUNTING PAD LAYOUT**



#### ORDER INFORMATION

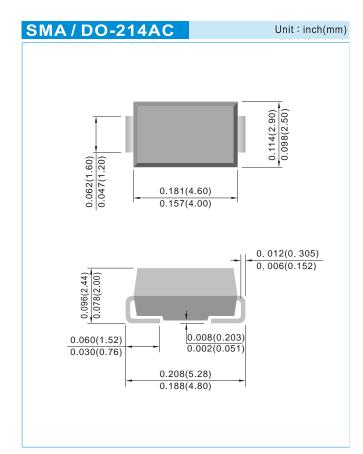
• Packing information

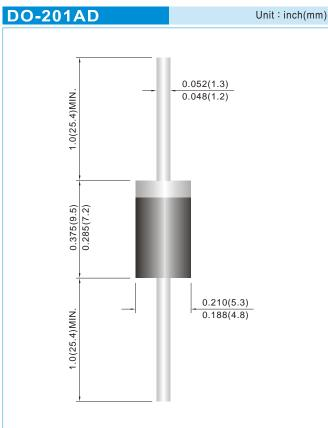
T/R - 7.5K per 13" plastic Reel

T/R - 1.8K per 7" plastic Reel













### Part No\_packing code\_Version

SX3H15\_R1\_00001

SX3H15\_R2\_00001

MBR3H150SS\_AY\_00001

MBR3H150SS\_AY\_10001

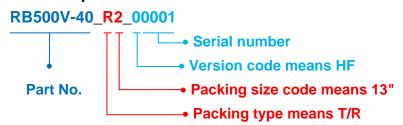
MBR3H150SS\_B0\_00001

MBR3H150SS\_B0\_10001

MBR3H150SS\_R2\_00001

MBR3H150SS\_R2\_10001

### For example:



Packing Code XX				Version Code XXXXX		
Packing type	1 <sup>st</sup> Code	Packing size code	2 <sup>nd</sup> Code	HF or RoHS	1 <sup>st</sup> Code	2 <sup>nd</sup> ~5 <sup>th</sup> Code
Tape and Ammunition Box (T/B)	A	N/A	0	HF	0	serial number
Tape and Reel (T/R)	R	7"	1	RoHS	1	serial number
Bulk Packing (B/P)	В	13"	2			
Tube Packing (T/P)	Т	26mm	X			
Tape and Reel (Right Oriented) (TRR)	S	52mm	Y			
Tape and Reel (Left Oriented) (TRL)	L	PANASERT T/B CATHODE UP (PBCU)	U			
FORMING	F	PANASERT T/B CATHODE DOWN (PBCD)	D			

February 2,2015-REV.00 Page 5





### Disclaimer

- Reproducing and modifying information of the document is prohibited without permission from Panjit International Inc..
- Panjit International Inc. reserves the rights to make changes of the content herein the document anytime without notification. Please refer to our website for the latest document.
- Panjit International Inc. disclaims any and all liability arising out of the application or use of any product including damages incidentally and consequentially occurred.
- Panjit International Inc. does not assume any and all implied warranties, including warranties of fitness for particular purpose, non-infringement and merchantability.
- Applications shown on the herein document are examples of standard use and operation. Customers are
  responsible in comprehending the suitable use in particular applications. Panjit International Inc. makes no
  representation or warranty that such applications will be suitable for the specified use without further testing or
  modification.
- The products shown herein are not designed and authorized for equipments requiring high level of reliability or relating to human life and for any applications concerning life-saving or life-sustaining, such as medical instruments, transportation equipment, aerospace machinery et cetera. Customers using or selling these products for use in such applications do so at their own risk and agree to fully indemnify Panjit International Inc. for any damages resulting from such improper use or sale.
- Since Panjit uses lot number as the tracking base, please provide the lot number for tracking when complaining.