EVERLIGHT EVERLIGHT ELECTRONICS CO.,LTD.

Technical Data Sheet

1206 Package Chip LED (1.1 mm Height)

15-21/G6C-AN1P2/2T

Features

- Package in 8mm tape on 7" diameter reel.
- Compatible with automatic placement equipment.
- Compatible with infrared and vapor phase reflow solder process.
- Mono-color type.
- Pb-free.
- The product itself will remain within RoHS complaint version

Descriptions

- The 15-21 SMD Taping is much smaller than lead frame type components, thus enable smaller board size, higher packing density, reduced storage space and finally smaller equipment to be obtained.
- Besides, lightweight makes them ideal for miniature applications. etc.

Applications

- Telecommunication: indicator and backlighting in telephone and fax.
- Flat backlight for LCD, switch and symbol.
- General use.

Device Selection Guide

Davi Na		Lana Calan	
Part No.	Material	Emitted Color	Lens Color
15-21/G6C-AN1P2/2T	AlGaInP	Brilliant Yellow Green	Water Clear

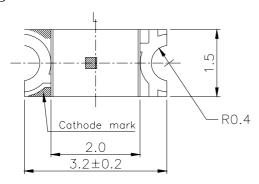


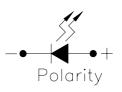
Page: 1 of 10

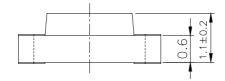
Rev 1



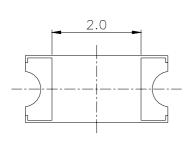
Package Outline Dimensions

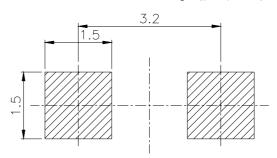






For reflow soldering (propose)





Note: Tolerances Unless Dimension ± 0.1 mm, Unit = mm

Everlight Electronics Co., Ltd. Device No:SZDSE-151-G17

http://www.everlight.com Prepared date:11-Apr.-2006 Rev 1

Page: 2 of 10

Absolute Maximum Ratings (Ta=25°C)

Parameter	Symbol	Rating	Unit	
Reverse Voltage	V_R	5	V	
Forward Current	I_{F}	25	mA	
Operating Temperature	Topr	-40 ~ +85	$^{\circ}\!\mathbb{C}$	
Storage Temperature	Tstg	-40 ~ +90	$^{\circ}\!\mathbb{C}$	
Electrostatic Discharge	ESD	2000	V	
Power Dissipation	Pd	60	mW	
Peak Forward Current (Duty 1/10 @1KHz)	IFP	60	mA	
Soldering Temperature	Tsol	Reflow Soldering : 260°C for 10sec. Hand Soldering : 350°C for 3 sec.		

Electro-Optical Characteristics (Ta=25°C)

Parameter	Symbol	Min.	Тур.	Max.	Unit	Condition
Luminous Intensity	Iv	28.5		72	mcd	
Viewing Angle	2 \theta 1/2		140		deg	
Peak Wavelength	λρ		575		nm	. 20 4
Dominant Wavelength	λd	569.5		577.5	nm	$I_F = 20 \text{mA}$
Spectrum Radiation Bandwidth	Δλ		20		nm	
Forward Voltage	V_{F}	1.70		2.40	V	
Reverse Current	I_R			10	μ A	$V_R = 5V$

Notes:

- 1.Tolerance of Luminous Intensity ±10%
- 2.Tolerance of Dominant Wavelength ±1nm

Everlight Electronics Co., Ltd.

Device No:SZDSE-151-G17

http://www.everlight.com Prepared date:11-Apr.-2006 Rev 1

Page: 3 of 10

Bin Range Of Dom. Wavelength

Group	Bin	Min	Max	Unit	Condition	
A	C16	569.5	571.5			
	C17	571.5	5735		1 20 4	
	C18	573.5	575.5	nm	I _F =20mA	
	C19	575.5	577.5			

Bin Range Of Luminous Intensity

		<u> </u>			
Bin	Min	Max	Unit	Condition	
N1	28.5	36.0			
N2	36.0	45.0		I 20 A	
P1	45.0	57.0	mcd	$I_F=20mA$	
P2	57.0	72.0			

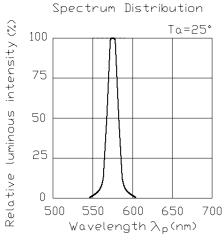
Notes:

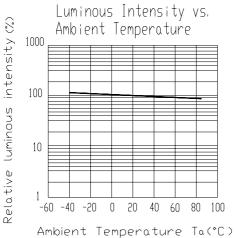
- 1.Tolerance of Luminous Intensity ±10%
- 2.Tolerance of Dominant Wavelength ±1nm

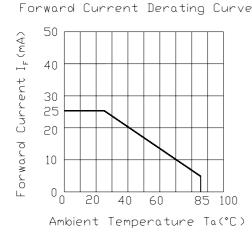
Everlight Electronics Co., Ltd. Device No:SZDSE-151-G17

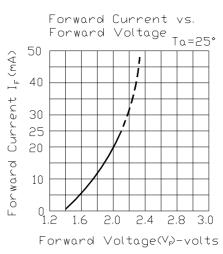
http://www.everlight.com Prepared date:11-Apr.-2006 Rev 1 Page: 4 of 10
Prepared by: Zhang Cheng

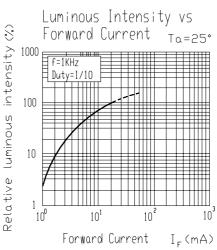
Typical Electro-Optical Characteristics Curves

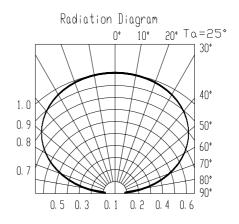












Label explanation

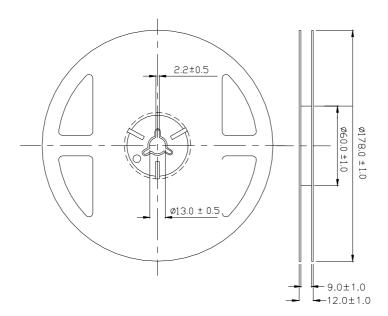
CAT: Luminous Intensity Rank

HUE: Dom. Wavelength Rank

REF: Forward Voltage Rank



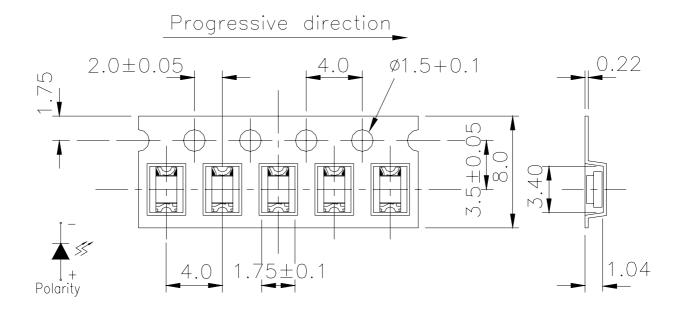
Reel Dimensions



Note: Tolerances Unless Dimension ± 0.1 mm, Unit = mm

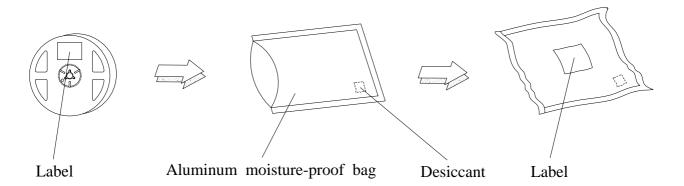
Page: 6 of 10

Carrier Tape Dimensions: Loaded quantity 2000 PCS per reel



Note: Tolerances Unless Dimension ± 0.1 mm, Unit = mm

Moisture Resistant Packaging



Reliability Test Items And Conditions

The reliability of products shall be satisfied with items listed below.

Confidence level: 90%

LTPD: 10%

No.	Items	Test Condition	Test Hours/Cycles	Sample Size	Ac/Re
1	Reflow Soldering	Temp. : 260°C±5°C Min 5 sec.	6 Min.	22 Pcs.	0/1
2	Temperature Cycle	H:+100°C 15min ∫ 5 min L:-40°C 15min	300 Cycles	22 PCS.	0/1
3	Thermal Shock	$H: +100^{\circ}\mathbb{C}$ 5min $\int 10 \sec$ $L: -10^{\circ}\mathbb{C}$ 5min	300 Cycles	22 PCS.	0/1
4	High Temperature Storage	Temp. : 100°€	1000 Hrs.	22 PCS.	0/1
5	Low Temperature Storage	Temp. : -40°℃	1000 Hrs.	22 PCS.	0/1
6	DC Operating Life	$I_F = 20 \text{ mA}$	1000 Hrs.	22 PCS.	0/1
7	High Temperature / High Humidity	85°C/85% RH	1000 Hrs.	22 PCS.	0/1

http://www.everlight.com

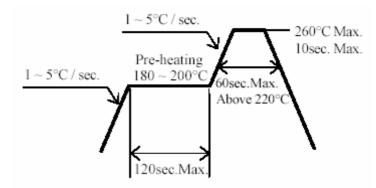
Precautions For Use

1. Over-current-proof

Customer must apply resistors for protection, otherwise slight voltage shift will cause big current change (Burn out will happen).

- 2. Storage
- 2.1 Do not open moisture proof bag before the products are ready to use.
- 2.2 Before opening the package: The LEDs should be kept at 30° C or less and 90%RH or less.
- 2.3 After opening the package: The LED's floor life is 1 year under 30 deg C or less and 60% RH or less. If unused LEDs remain, it should be stored in moisture proof packages.
- 2.4 If the moisture absorbent material (silica gel) has faded away or the LEDs have exceeded the storage time, baking treatment should be performed using the following conditions.

 Baking treatment: 60±5°C for 24 hours.
- 3. Soldering Condition
- 3.1 Pb-free solder temperature profile



- 3.2 Reflow soldering should not be done more than two times.
- 3.3 When soldering, do not put stress on the LEDs during heating.
- 3.4 After soldering, do not warp the circuit board.
- 4. Soldering Iron

Each terminal is to go to the tip of soldering iron temperature less than 350° C for 3 seconds within once in less than the soldering iron capacity 25W. Leave two seconds and more intervals, and do soldering of each terminal. Be careful because the damage of the product is often started at the time of the hand solder.

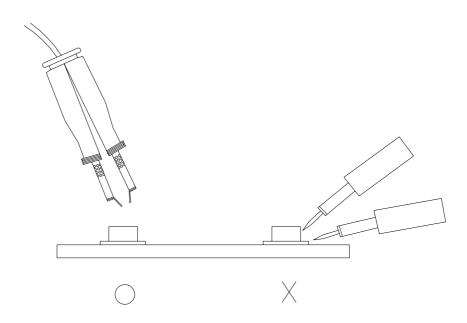
Everlight Electronics Co., Ltd. http://www.everlight.com Rev 1 Page: 9 of 10

Device No:SZDSE-151-G17 Prepared date:11-Apr.-2006 Prepared by: Zhang Cheng



5.Repairing

Repair should not be done after the LEDs have been soldered. When repairing is unavoidable, a double-head soldering iron should be used (as below figure). It should be confirmed beforehand whether the characteristics of the LEDs will or will not be damaged by repairing.



EVERLIGHT ELECTRONICS CO., LTD.

Office: No 355, Zhong Shan North Rd, WuJiang, Economy Development Zone(YunXi Area), SongLing Town, WuJiang City, Jiang Su PRC, China. Tel: 0512-63409123-1603 Fax: 0512-63409123-1510 http://www.everlight.com

Everlight Electronics Co., Ltd. Device No:SZDSE-151-G17

http://www.everlight.com Prepared date:11-Apr.-2006 Rev 1

Page: 10 of 10