# CREE ᆃ

# Cree<sup>®</sup> XLamp<sup>®</sup> CXA2530 LED



#### **PRODUCT DESCRIPTION**

The XLamp®CXA2530LED array expands Cree's family of high-flux, multi-die arrays, offering high performance in an easy-to-use platform. With XLamp LED lighting-class reliability, the CXA2530's uniform emitting surface enables both directional and non-directional lighting applications and luminaire designs. Available in 2-step and 4-step color consistency, and featuring a 19-mm optical source, the CXA2530 brings new levels of flux and efficacy to this form factor.

#### The CX Family LED Design Guide

provides basic information on the requirements to use the CXA2530 LED successfully in luminaire designs.

# **FEATURES**

- Available in 4-step, 3-step and 2-step EasyWhite<sup>®</sup> bins at 2700 K, 3000 K, 3500 K, 4000 K & 5000 K CCT and 4-step EasyWhite bins at 5700 K & 6500 K CCT
- Available in ANSI white bins at 4000 K, 5000 K, 5700 K & 6500 K CCT
- Available in 70-, 80-, 90- and 93-minimum CRI options
- Forward voltage option: 36-V class
- 85 °C binning and characterization
- Maximum drive current: 1600 mA
- 115° viewing angle, uniform chromaticity profile
- Top-side solder connections
- Thermocouple attach point
- NEMA SSL-3 2011 standard flux bins
- RoHS- and REACh-compliant
- UL<sup>®</sup> recognized component (E349212)

#### **TABLE OF CONTENTS**

Characteristics	2
Operating Limits	2
Flux Characteristics, EasyWhite® Order	
Codes and Bins	3
Flux Characteristics, ANSI White Order	
Codes and Bins	6
Relative Spectral Power Distribution	7
Electrical Characteristics	7
Relative Luminous Flux vs. Current	8
Typical Spatial Distribution	9
Performance Groups - Brightness	9
Performance Groups - Chromaticity	. 10
Cree EasyWhite <sup>®</sup> Bins Plotted on the	
1931 CIE Color Space	. 13
Cree ANSI White Bins Plotted on the	
1931 CIE Color Space	. 13
Bin and Order Code Formats	. 14
Mechanical Dimensions	. 14
Thermal Design	. 15
Notes	. 16
Packaging	. 17

# 

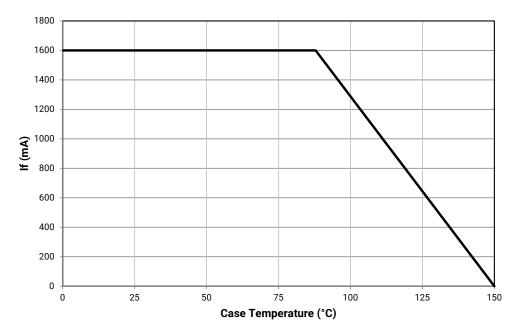
#### **CHARACTERISTICS**

Characteristics	Unit	Minimum	Typical	Maximum
Viewing angle (FWHM)	degrees		115	
ESD classification (HBM per Mil-Std-883D)	V			8000
DC forward current	mA			1600*
Reverse current	mA			0.1
Forward voltage (@ 800 mA, 85 °C)	V		36.4	
Forward voltage (@ 800 mA, 25 °C)	V			42

\* Refer to the Operating Limits section.

#### **OPERATING LIMITS**

The maximum current rating of the CXA2530 is dependent on the case temperature (Tc) when the LED has reached thermal equilibrium under steady-state operation. The graph shown below assumes that the system design employs good thermal management (thermal interface material and heat sink) and may vary when poor thermal management is employed. Please refer to the Mechanical Dimensions section on page 14 for the location of the Tc measurement point.





# FLUX CHARACTERISTICS, EASYWHITE® ORDER CODES AND BINS (I<sub>F</sub> = 800 mA, T<sub>J</sub> = 85 °C)

The following table provides order codes for XLamp CXA2530 LEDs. For a complete description of the order code nomenclature, please see the Bin and Order Code Formats section (page 14).

Nominal	C	RI	Minin	num Lumino	ous Flux		2-Step		3-Step		4-Step		
CCT	Min	Тур	Group	Flux (lm) @ 85 °C	Flux (lm) @ 25 °C*	Group	Order Code	Group	Order Code	Group	Order Code		
			T4	3440	3879						CXA2530-0000- 000N00T465F		
	70 75	70 75	75	U2	3680	4150					65F	CXA2530-0000- 000N00U265F	
6500 K							U4	3955	4596				
6500 K	80				T2	3200	3609						CXA2530-0000- 000N0HT265F
			T4	3440	3879					65F	CXA2530-0000- 000N0HT465F		
				U2	3680	4150						CXA2530-0000- 000N0HU265F	
	70 75		T4	3440	3879						CXA2530-0000- 000N00T457F		
		70 75	75	U2	3680	4150					57F	CXA2530-0000- 000N00U257F	
5700 K			U4	3955	4596						CXA2530-0000- 000N00U457F		
5700 K			T2	3200	3609						CXA2530-0000- 000N0HT257F		
	80	80		T4	3440	3879					57F	CXA2530-0000- 000N0HT457F	
			U2	3680	4150						CXA2530-0000- 000N0HU257F		
					T4	3440	3879		CXA2530-0000- 000N00T450H				CXA2530-0000- 000N00T450F
	70	75	U2	3680	4150	50H	CXA2530-0000- 000N00U250H			50F	CXA2530-0000- 000N00U250F		
			U4	3955	4596		CXA2530-0000- 000N00U450H				CXA2530-0000- 000N00U450F		
			T2	3200	3609		CXA2530-0000- 000N0HT250H				CXA2530-0000- 000N0HT250F		
5000 K	80		T4	3440	3879	50H	CXA2530-0000- 000N0HT450H	50G	CXA2530-0000- 000N0HT450G	50F	CXA2530-0000- 000N0HT450F		
			U2	3680	4150		CXA2530-0000- 000N0HU250H		CXA2530-0000- 000N0HU250G		CXA2530-0000- 000N0HU250F		
			R4	2600	2932		CXA2530-0000- 000N0UR450H				CXA2530-0000- 000N0UR450F		
	90	95	S2	2780	3135	50H	CXA2530-0000- 000N0US250H	50G	CXA2530-0000- 000N0US250G	50F	CXA2530-0000- 000N0US250F		
			S4	2990	3372		CXA2530-0000- 000N0US450H		CXA2530-0000- 000N0US450G		CXA2530-0000- 000N0US450F		

Notes

Cree maintains a tolerance of ±7% on flux and power measurements, ±0.005 on chromaticity (CCx, CCy) measurements and a tolerance of ±2 on CRI measurements. See the Measurements section (page 16).

• Cree XLamp CXA2530 LED order codes specify only a minimum flux bin and not a maximum. Cree may ship reels in flux bins higher than the minimum specified by the order code without advance notice. Shipments will always adhere to the chromaticity bin restrictions specified by the order code.

\* Flux values @ 25 °C are calculated and for reference only.

Nominal	C	RI	Minin	num Lumino	ous Flux		2-Step		3-Step		4-Step													
CCT	Min	Тур	Group	Flux (lm) @ 85 °C	Flux (lm) @ 25 °C*	Group	Order Code	Group	Order Code	Group	Order Code													
			T4	3440	3879		CXA2530-0000- 000N00T440H				CXA2530-0000- 000N00T440F													
	70 75	70 75	75	U2	3680	4150	40H	CXA2530-0000- 000N00U240H			40F	CXA2530-0000- 000N00U240F												
			U4	3955	4596		CXA2530-0000- 000N00U440H				CXA2530-0000- 000N00U440F													
	80	80	80	80	80	T2	3200	3609		CXA2530-0000- 000N0HT240H				CXA2530-0000- 000N0HT240F										
4000 K						80	80	80		Τ4	3440	3879	40H	CXA2530-0000- 000N0HT440H	40G	CXA2530-0000- 000N0HT440G	40F	CXA2530-0000- 000N0HT440F						
			U2	U2 3680 4150 CXA2530-0000- 000N0HU240H		CXA2530-0000- 000N0HU240G		CXA2530-0000- 000N0HU240F																
	90 95		R4	2600	2932		CXA2530-0000- 000N0UR440H				CXA2530-0000- 000N0UR440F													
		90	0 95	90 95	US (9) 9/80 3135 /00	CXA2530-0000- 000N0US240H	40G	CXA2530-0000- 000N0US240G	40F	CXA2530-0000- 000N0US240f														
			S4	2990	3372		CXA2530-0000- 000N0US440H		CXA2530-0000- 000N0US440G		CXA2530-0000- 000N0US440f													
	80															T2	3200	3609		CXA2530-0000- 000N00T235H				CXA2530-0000- 000N00T235F
			Τ4	3440	3879	35H	CXA2530-0000- 000N00T435H	35G	CXA2530-0000- 000N00T435G	35F	CXA2530-0000- 000N00T435F													
3500 K			U2	3680	4150		CXA2530-0000- 000N00U235H		CXA2530-0000- 000N00U235G		CXA2530-0000- 000N00U235F													
3000 K			R2	2420	2729		CXA2530-0000- 000N0YR235H				CXA2530-0000- 000N0YR235F													
	93	95	R4	2600	2932	35H	CXA2530-0000- 000N0YR435H	35G	CXA2530-0000- 000N0YR435G	35F	CXA2530-0000- 000N0YR435F													
		90 90	S2	2780	3135		CXA2530-0000- 000N0YS235H		CXA2530-0000- 000N0YS235G		CXA2530-0000- 000N0YS235F													

#### FLUX CHARACTERISTICS, EASYWHITE® ORDER CODES AND BINS (I<sub>F</sub> = 800 mA, T<sub>1</sub> = 85 °C) - CONTINUED

Notes

- Cree maintains a tolerance of ±7% on flux and power measurements, ±0.005 on chromaticity (CCx, CCy) measurements and a tolerance of ±2 on CRI measurements. See the Measurements section (page 16).
- Cree XLamp CXA2530 LED order codes specify only a minimum flux bin and not a maximum. Cree may ship reels in flux bins higher than the minimum specified by the order code without advance notice. Shipments will always adhere to the chromaticity bin restrictions specified by the order code.
- \* Flux values @ 25 °C are calculated and for reference only.

Nominal	с	RI	Minin	num Lumino	ous Flux		2-Step		3-Step		4-Step				
CCT	Min	Тур	Group	Flux (lm) @ 85 °C	Flux (lm) @ 25 °C*	Group	Order Code	Group	Order Code	Group	Order Code				
			S4	2990	3372		CXA2530-0000- 000N00S430H				CXA2530-0000- 000N00S430F				
	80		T2	3200	3609	30H	CXA2530-0000- 000N00T230H	30G	CXA2530-0000- 000N00T230G	30F	CXA2530-0000- 000N00T230F				
			T4	3440	4150		CXA2530-0000- 000N00T430H		CXA2530-0000- 000N00T430G		CXA2530-0000- 000N00T430F				
			Q4	2260	2549		CXA2530-0000- 000N0UQ430H				CXA2530-0000- 000N0UQ430F				
3000 K	90	95	R2	2420	2729	30H	CXA2530-0000- 000N0UR230H	30G	CXA2530-0000- 000N0UR230G	30F	CXA2530-0000- 000N0UR230F				
			R4	2600	2932		CXA2530-0000- 000N0UR430H		CXA2530-0000- 000N0UR430G		CXA2530-0000- 000N0UR430F				
			Q4	2260	2549		CXA2530-0000- 000N0YQ430H				CXA2530-0000- 000N0YQ430F				
	93	3 95	R2	2420	2729 30H	30H	CXA2530-0000- 000N0YR230H	30G	CXA2530-0000- 000N0YR230G	30F	CXA2530-0000- 000N0YR230F				
			R4	2600	2932		CXA2530-0000- 000N0YR430H		CXA2530-0000- 000N0YR430G		CXA2530-0000- 000N0YR430F				
	80	80	80		S4	2990	3372		CXA2530-0000- 000N00S427H				CXA2530-0000- 000N00S427F		
				80	80	80		T2	3200	3609	27H	CXA2530-0000- 000N00T227H	27G	CXA2530-0000- 000N00T227G	27F
				Τ4	3440	4150		CXA2530-0000- 000N00T427H		CXA2530-0000- 000N00T427G		CXA2530-0000- 000N00T427F			
2700 K			90	95	Q2	2100	2368	27H	CXA2530-0000- 000N0UQ227H	27G	CXA2530-0000- 000N0UQ227G	27F	CXA2530-0000- 000N0UQ227F		
2700 K	90	95	Q4	2260	2932	2/11	CXA2530-0000- 000N0UQ427H	276	CXA2530-0000- 000N0UQ427G	275	CXA2530-0000- 000N0UQ427F				
	93 95		Q2	2100	2368		CXA2530-0000- 000N0YQ227H				CXA2530-0000- 000N0YQ227F				
		93 95	93 95	93	93 95	93 95	Q4	2260	2549	27H	CXA2530-0000- 000N0YQ427H	27G	CXA2530-0000- 000N0YQ427G	27F	CXA2530-0000- 000N0YQ427F
			R2	2420	2729		CXA2530-0000- 000N0YR227H		CXA2530-0000- 000N0YR227G		CXA2530-0000- 000N0YR227F				

#### FLUX CHARACTERISTICS, EASYWHITE<sup>®</sup> ORDER CODES AND BINS (I<sub>F</sub> = 800 mA, T<sub>1</sub> = 85 °C) - CONTINUED

Notes

- Cree maintains a tolerance of ±7% on flux and power measurements, ±0.005 on chromaticity (CCx, CCy) measurements and a tolerance of ±2 on CRI measurements. See the Measurements section (page 16).
- Cree XLamp CXA2530 LED order codes specify only a minimum flux bin and not a maximum. Cree may ship reels in flux bins higher than the minimum specified by the order code without advance notice. Shipments will always adhere to the chromaticity bin restrictions specified by the order code.
- \* Flux values @ 25 °C are calculated and for reference only.



# FLUX CHARACTERISTICS, ANSI WHITE ORDER CODES AND BINS (I<sub>F</sub> = 800 mA, T<sub>J</sub> = 85 °C)

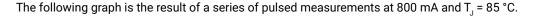
The following table provides order codes for XLamp CXA2530 LEDs. For a complete description of the order code nomenclature, please see the Bin and Order Code Formats section (page 14).

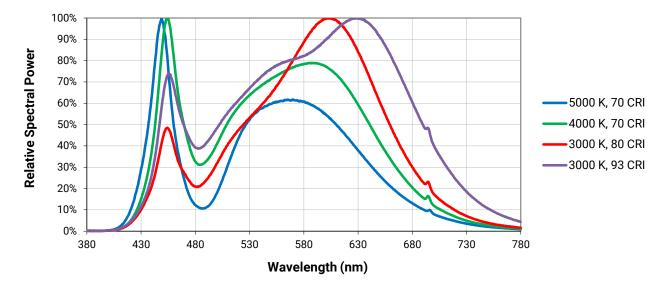
	C	RI	М	inimum Luminous	Flux		
Nominal CCT	Min	Тур	Group	Flux (lm) @ 85 °C	Flux (lm) @ 25 °C*	Chromaticity Regions	Order Code
			T4	3440	3879		CXA2530-0000-000N00T40E1
	70	75	U2	3680	4150	1A0, 1B0, 1C0, 1D0, 65F	CXA2530-0000-000N00U20E1
6500 K			U4	3955	4596		CXA2530-0000-000N00U40E1
0500 K			T2	3200	3609		CXA2530-0000-000N0HT20E1
	80		T4	3440	3879	1A0, 1B0, 1C0, 1D0, 65F	CXA2530-0000-000N0HT40E1
			U2	3680	4150		CXA2530-0000-000N0HU20E1
			T4	3440	3879		CXA2530-0000-000N00T40E2
	70	75	U2	3680	4150	2A0, 2B0, 2C0, 2D0, 57F	CXA2530-0000-000N00U20E2
5700 K			U4	3955	4596		CXA2530-0000-000N00U40E2
5700 K			T2	3200	3609		CXA2530-0000-000N0HT20E2
	80		T4	3440	3879	2A0, 2B0, 2C0, 2D0, 57F	CXA2530-0000-000N0HT40E2
			U2	3680	4150		CXA2530-0000-000N0HU20E2
			T4	3440	3879		CXA2530-0000-000N00T40E3
	70	75	U2	3680	4150	3A0, 3B0, 3C0, 3D0, 50F	CXA2530-0000-000N00U20E3
5000 K			U4	3955	4596		CXA2530-0000-000N00U40E3
5000 K			T2	3200	3609		CXA2530-0000-000N0HT20E3
	80		T4	3440	3879	3A0, 3B0, 3C0, 3D0, 50F	CXA2530-0000-000N0HT40E3
			U2	3680	4150		CXA2530-0000-000N0HU20E3
			T4	3440	3879		CXA2530-0000-000N00T40E5
4000 K	70	75	U2	3680	4150	5A0, 5B0, 5C0, 5D0, 40F	CXA2530-0000-000N00U20E5
			U4	3955	4596		CXA2530-0000-000N00U40E5

Notes

- Cree maintains a tolerance of ±7% on flux and power measurements, ±0.005 on chromaticity (CCx, CCy) measurements and a tolerance of ±2 on CRI measurements. See the Measurements section (page 16).
- Cree XLamp CXA2530 LED order codes specify only a minimum flux bin and not a maximum. Cree may ship reels in flux bins higher than the minimum specified by the order code without advance notice. Shipments will always adhere to the chromaticity bin restrictions specified by the order code.
- \* Flux values @ 25 °C are calculated and for reference only.

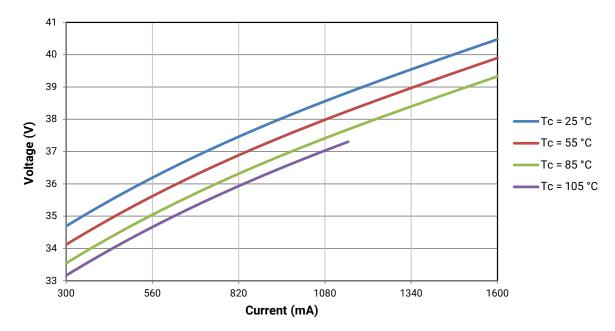
#### **RELATIVE SPECTRAL POWER DISTRIBUTION**





# **ELECTRICAL CHARACTERISTICS**

The following graph is the result of a series of steady-state measurements.

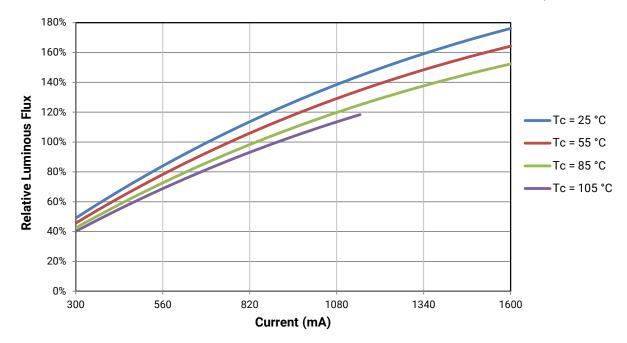


# **RELATIVE LUMINOUS FLUX VS. CURRENT (T<sub>J</sub> = 85 °C)**

The relative luminous flux values provided below are the ratio of:

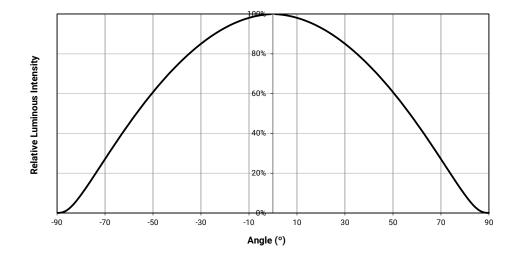
- · Measurements of CXA2530 at steady-state operation at the given conditions, divided by
- Flux measured during binning, which is a pulsed measurement at 800 mA at T<sub>1</sub> = 85 °C.

For example, at steady-state operation of Tc = 85 °C,  $I_F = 1080$  mA, the relative luminous flux ratio is 120% in the chart below. A CXA2530 LED that measures 3200 lm during binning will deliver 3840 lm (3200 \* 1.2) at steady-state operation of Tc = 85 °C,  $I_F = 1080$  mA.





## **TYPICAL SPATIAL DISTRIBUTION**



#### PERFORMANCE GROUPS - BRIGHTNESS (I<sub>F</sub> = 800 mA, T<sub>J</sub> = 85 °C)

XLamp CXA2530 LEDs are tested for luminous flux and placed into one of the following bins.

Group Code	Minimum Luminous Flux	Maximum Luminous Flux
Q2	2100	2260
Q4	2260	2420
R2	2420	2600
R4	2600	2780
S2	2780	2990
S4	2990	3200
T2	3200	3440
T4	3440	3680
U2	3680	3955
U4	3955	4230
V2	4230	4545



# **PERFORMANCE GROUPS - CHROMATICITY (T<sub>J</sub> = 85 °C)**

XLamp CXA2530 LEDs are tested for chromaticity and placed into one of the regions defined by the following bounding coordinates.

EasyV	Vhite Color Ter	nperatures – 2	-Step
Code	ССТ	x	у
		0.3429	0.3507
50H	5000 K	0.3434	0.3571
JUH	2000 K	0.3475	0.3604
		0.3469	0.3539
		0.3784	0.3741
40H	4000 K	0.3804	0.3818
40H	4000 K	0.3867	0.3857
		0.3844	0.3778
		0.4030	0.3857
35H	3500 K	0.4061	0.3941
300		0.4132	0.3976
		0.4099	0.3890
		0.4291	0.3973
30H	3000 K	0.4333	0.4062
3011	3000 K	0.4395	0.4084
		0.4351	0.3994
		0.4528	0.4046
27H	2700 K	0.4578	0.4138
2/H	2700 K	0.4638	0.4152
		0.4586	0.4060

	EasyWhite Color Temperatures - 3-Step Ellipse								
	OOT	Center Point		Major Axis	Minor Axis	Rotation Angle			
Bin Code	ССТ	x	у	а	b	(°)			
50G	5000 K	0.3447	0.3553	0.00840	0.00312	65.0			
40G	4000 K	0.3818	0.3797	0.00939	0.00402	53.7			
35G	3500 K	0.4073	0.3917	0.00927	0.00414	54.0			
30G	3000 K	0.4338	0.4030	0.00834	0.00408	53.2			
27G	2700 K	0.4577	0.4099	0.00834	0.00420	48.5			



# **PERFORMANCE GROUPS - CHROMATICITY (T<sub>J</sub> = 85 °C) - CONTINUED**

EasyV	Vhite Color Ten	nperatures – 4	-Step
Code	ССТ	x	у
		0.3097	0.3196
65F	6500 K	0.3079	0.3297
0.51	0300 K	0.3164	0.3382
		0.3176	0.3275
		0.3253	0.3325
57F	5700 K	0.3249	0.3439
575	5700 K	0.3331	0.3514
		0.3330	0.3393
		0.3407	0.3459
50F	5000 K	0.3415	0.3586
301	2000 K	0.3499	0.3654
		0.3484	0.3521
		0.3744	0.3685
40F	4000 K	0.3782	0.3837
40F	4000 K	0.3912	0.3917
		0.3863	0.3758
		0.3981	0.3800
35F	3500 K	0.4040	0.3966
30F	3200 K	0.4186	0.4037
		0.4116	0.3865
		0.4242	0.3919
30F	3000 K	0.4322	0.4096
30F	3000 K	0.4449	0.4141
		0.4359	0.3960
		0.4475	0.3994
275	0700 K	0.4573	0.4178
27F	2700 K	0.4695	0.4207
		0.4589	0.4021

Copyright © 2012-2016 Cree, Inc. All rights reserved. The information in this document is subject to change without notice. Cree<sup>®</sup>, XLamp<sup>®</sup> and EasyWhite<sup>®</sup> are registered trademarks and the Cree logo is a trademark of Cree, Inc. UL<sup>®</sup> and the UR logo are registered trademarks of UL LLC.



# **PERFORMANCE GROUPS - CHROMATICITY (T**<sub>J</sub> = 85 °C) - **CONTINUED**

	ANSI White Bins								
Code	ССТ	Bin Code	x	у					
			0.3048	0.3207					
		1A0	0.3130	0.3290					
		TAU	0.3144	0.3186					
			0.3068	0.3113					
		1B0	0.3028	0.3304					
	6500 K		0.3115	0.3391					
			0.3130	0.3290					
051			0.3048	0.3207					
0E1		1C0	0.3115	0.3391					
			0.3205	0.3481					
		100	0.3213	0.3373					
			0.3130	0.3290					
			0.3130	0.3290					
		100	0.3213	0.3373					
		1D0	0.3221	0.3261					
			0.3144	0.3186					

			0.3290	0.3417
			0.3290	0.3417
		0.00	0.3371	0.3490
		2D0	0.3366	0.3369
			0.3290	0.3300
	AN	ISI White Bi	ns	
Code	ССТ	Bin Code	x	у
			.3670	.3578
		5A0 5B0	.3702	.3722
			.3825	.3798
			.3783	.3646
			.3702	.3722
			.3736	.3874
			.3869	.3958
0E5	4000 K		.3825	.3798
ULJ	4000 K		.3825	.3798
		5C0	.3869	.3958
			.4006	.4044
			.3950	.3875
			.3783	.3646
		5D0	.3825	.3798
			.3950	.3875
			.3898	.3716

ANSI White Bins Bin Code

2A0

2B0

2C0

у

0.3350

0.3417

0.3300

0.3243

0.3462

0.3538

0.3417

0.3350

0.3538

0.3616

0.3490

0.3215

0.3290

0.3290

0.3222

0.3207

0.3290

0.3290

0.3215

0.3290

0.3376

0.3371

Code

0E2

ССТ

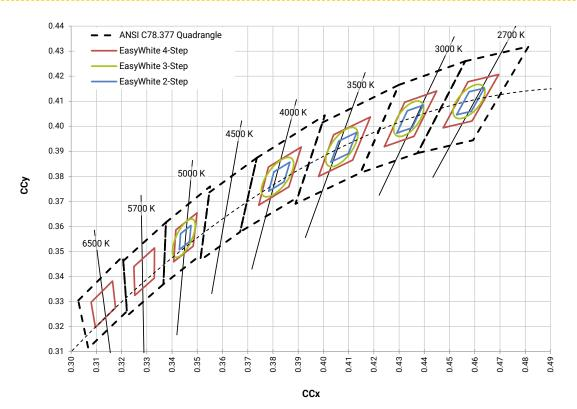
5700 K

ANSI White Bins				
Code	ССТ	Bin Code	x	у
0E3	5000 K	3A0	.3371	.3490
			.3451	.3554
			.3440	.3427
			.3366	.3369
		3B0	.3376	.3616
			.3463	.3687
			.3451	.3554
			.3371	.3490
		3C0	.3463	.3687
			.3551	.3760
			.3533	.3620
			.3451	.3554
		3D0	.3451	.3554
			.3533	.3620
			.3515	.3487
			.3440	.3427

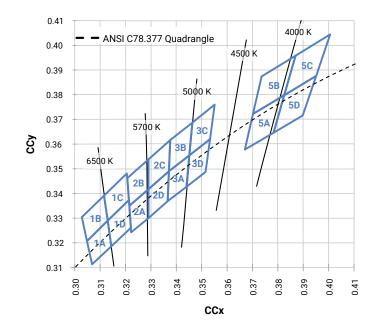
XLAMP<sup>®</sup> CXA2530 LED



# CREE EASYWHITE® BINS PLOTTED ON THE 1931 CIE COLOR SPACE (T<sub>j</sub> = 85 °C)



# CREE ANSI WHITE BINS PLOTTED ON THE 1931 CIE COLOR SPACE (T, = 85 °C)

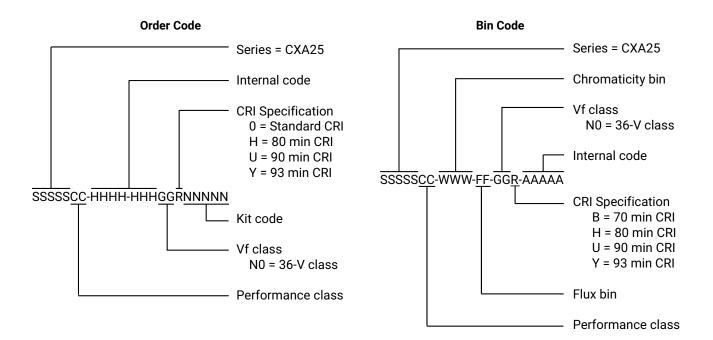


Copyright © 2012-2016 Cree, Inc. All rights reserved. The information in this document is subject to change without notice. Cree®, XLamp® and EasyWhite® are registered trademarks and the Cree logo is a trademark of Cree, Inc. UL® and the UR logo are registered trademarks of UL LLC.

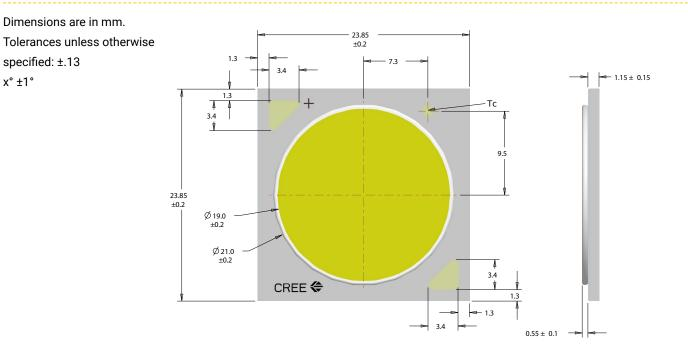
CREE 🔶

# **BIN AND ORDER CODE FORMATS**

Bin codes and order codes are configured as follows:



#### **MECHANICAL DIMENSIONS**

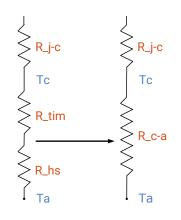


#### THERMAL DESIGN

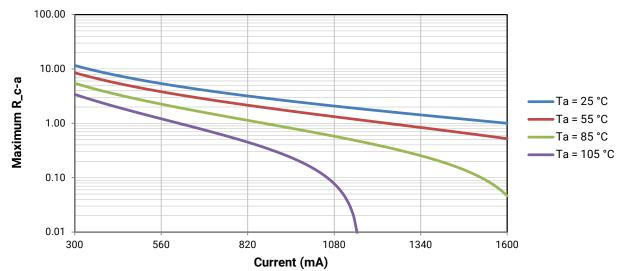
The CXA family of LED arrays can include over a hundred different LED die inside one package, and thus over a hundred different junction temperatures ( $T_j$ ). Cree has intentionally removed junction-temperature-based operating limits and replaced the commonplace maximum  $T_j$  calculations with maximum ratings based on forward current ( $I_F$ ) and case temperature (Tc). No additional calculations are required to ensure the CXA LED is being operated within its designed limits. Please refer to page 2 for the Operating Limit specification.

There is no need to calculate for  $T_J$  inside the package, as the thermal management design process, specifically from solder point ( $T_{sp}$ ) to ambient ( $T_a$ ), remains identical to any other LED component. For more information on thermal management of Cree XLamp LEDs, please refer to the Thermal Management application note. For CXA soldering recommendations and more information on thermal interface materials (TIM) and connection methods, please refer to the Cree XLamp CX Family LEDs soldering and handling document. The CX Family LED besign Guide provides basic information on the requirements to use Cree XLamp CXA LEDs successfully in luminaire designs.

To keep the CXA2530 LED at or below the maximum rated Tc, the case to ambient temperature thermal resistance (R\_c-a) must be at or below the maximum R\_c-a value shown on the following graph, depending on the operating environment. The y-axis in the graph is a base 10 logarithmic scale.



As the figure at right shows, the R\_c-a value is the sum of the thermal resistance of the TIM (R\_tim) plus the thermal resistance of the heat sink (R\_hs).



#### **NOTES**

#### Measurements

The luminous flux, radiant power, chromaticity and CRI measurements in this document are binning specifications only and solely represent product measurements as of the date of shipment. These measurements will change over time based on a number of factors that are not within Cree's control and are not intended or provided as operational specifications for the products. Calculated values are provided for informational purposes only and are not intended as specifications.

#### **Pre-Release Qualification Testing**

Please read the LED Reliability Overview for details of the qualification process Cree applies to ensure long-term reliability for XLamp LEDs and details of Cree's pre-release qualification testing for XLamp LEDs.

#### Lumen Maintenance

Cree now uses standardized IES LM-80-08 and TM-21-11 methods for collecting long-term data and extrapolating LED lumen maintenance. For information on the specific LM-80 data sets available for this LED, refer to the public LM-80 results document.

Please read the Long-Term Lumen Maintenance application note for more details on Cree's lumen maintenance testing and forecasting. Please read the Thermal Management application note for details on how thermal design, ambient temperature, and drive current affect the LED junction temperature.

#### **RoHS Compliance**

The levels of RoHS restricted materials in this product are below the maximum concentration values (also referred to as the threshold limits) permitted for such substances, or are used in an exempted application, in accordance with EU Directive 2011/65/EC (RoHS2), as implemented January 2, 2013. RoHS Declarations for this product can be obtained from your Cree representative or from the Product Documentation sections of www.cree.com.

#### **REACh Compliance**

REACh substances of very high concern (SVHCs) information is available for this product. Since the European Chemical Agency (ECHA) has published notice of their intent to frequently revise the SVHC listing for the foreseeable future, please contact a Cree representative to insure you get the most up-to-date REACh SVHC Declaration. REACh banned substance information (REACh Article 67) is also available upon request.

#### **UL® Recognized Component**

Level 4 enclosure consideration. The LED package or a portion thereof has been investigated as a fire and electrical enclosure per ANSI/ UL 8750.

#### Vision Advisory

WARNING: Do not look at an exposed lamp in operation. Eye injury can result. For more information about LEDs and eye safety, please refer to the LED Eye Safety application note.

#### PACKAGING

Cree CXA2530 LEDs are packaged in trays of 20. Five trays are sealed in an anti-static bag and placed inside a carton, for a total of 100 LEDs per carton. Each carton contains 100 LEDs from the same performance bin.

Dimensions are in inches. Tolerances:  $\pm$ .13 x°  $\pm$ 1°

