Common mode filters For high-speed differential signal line, general differential signal line ACM series



公TDK

ACM2012 type



FEATURES

O Downsized wound type chip common mode filter that maintains required common mode filter characteristics.

- Impedance for common mode noise can clear 1500 Ω [100MHz], and has excellent EMC suppression.
- O Differential mode impedance is suppressed, so there is virtually no affect on high speed signals.

○ Operating temperature range: -40 to +85°C

APPLICATION

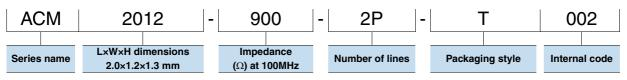
O Common mode noise countermeasure for high-speed differential signals where influence to the signal is a concern.

○ USB line for PCs and peripheral devices.

○ IEEE1394 lines and ETHERNET lines for PCs, STBs, etc.

CLCD panel LVDS and Panel Link lines.

PART NUMBER CONSTRUCTION



CHARACTERISTICS SPECIFICATION TABLE

Impedance		DC resistance	Rated voltage	Rated current	Part No.
[100MHz]		[per 1 line]			
(Ω)min .	(Ω)typ.	(Ω)max.	(V)max.	(A)max.	
65	90	0.19	50	0.4	ACM2012-900-2P-T002
90	120	0.22	50	0.37	ACM2012-121-2P-T002
150	200	0.25	50	0.35	ACM2012-201-2P-T002
270	360	0.5	50	0.22	ACM2012-361-2P-T002
1500	2000	2.5	50	0.15	ACM2012-202-2P-T002

Measurement equipment

Measurement item	Product No.	Manufacturer
Common mode impedance	4991A	Keysight Technologies
DC resistance	4338A	Keysight Technologies
Insulation resistance	4339A	Keysight Technologies

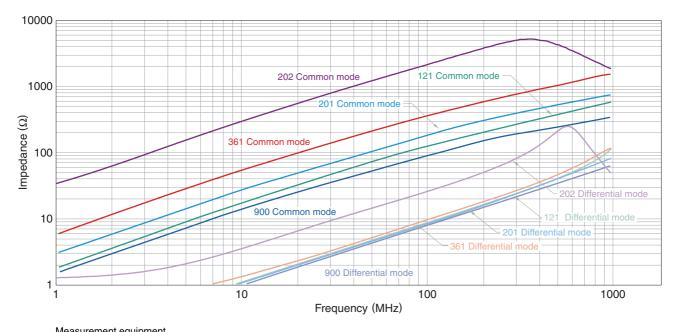
* Equivalent measurement equipment may be used.



20220113

ACM2012 type

■ IMPEDANCE VS. FREQUENCY CHARACTERISTICS



measurement equipment		
Product No.	Manufacturer	
4991A	Keysight Technologies	

* Equivalent measurement equipment may be used.

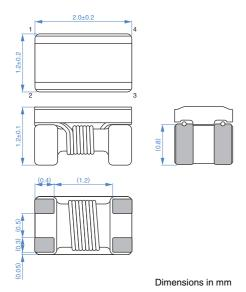
A Please be sure to request delivery specifications that provide further details on the features and specifications of the products for proper and safe use. (2/4) Please note that the contents may change without any prior notice due to reasons such as upgrading.

公TDK

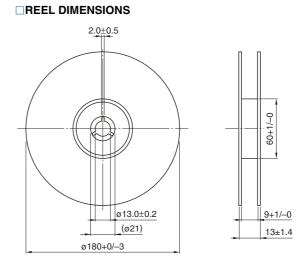
公TDK

ACM2012 type

SHAPE & DIMENSIONS

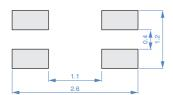


PACKAGING STYLE



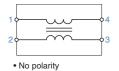
Dimensions in mm

RECOMMENDED LAND PATTERN

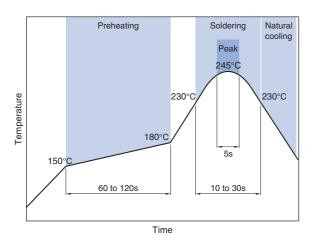


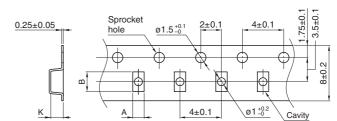
Dimensions in mm

CIRCUIT DIAGRAM

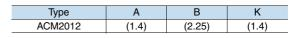


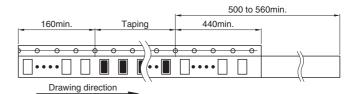
RECOMMENDED REFLOW PROFILE





Dimensions in mm





Dimensions in mm

PACKAGE QUANTITY

TAPE DIMENSIONS

Package quantity	2000 pcs/reel
i donago quantity	2000 000,.00.

TEMPERATURE RANGE, INDIVIDUAL WEIGHT

Operating	Storage	Individual
temperature range	temperature range*	weight
–40 to +85 °C	–40 to +85 °C	10 mg

* The storage temperature range is for after the assembly.

A Please be sure to request delivery specifications that provide further details on the features and specifications of the products for proper and safe use. (3/4) Please note that the contents may change without any prior notice due to reasons such as upgrading.

公TDK

REMINDERS FOR USING THESE PRODUCTS

Before using these products, be sure to request the delivery specifications.

SAFETY REMINDERS

Please pay sufficient attention to the warnings for safe designing when using this products.

▲ REMINDERS ○ The storage period is within 6 months. Be sure to follow the storage conditions (temperature: 5 to 40°C, humidity: 10 to 75% RH or less). If the storage period elapses, the soldering of the terminal electrodes may deteriorate. O Do not use or store in locations where there are conditions such as gas corrosion (salt, acid, alkali, etc.). Before soldering, be sure to preheat components. The preheating temperature should be set so that the temperature difference between the solder temperature and chip temperature does not exceed 150°C. O Soldering corrections after mounting should be within the range of the conditions determined in the specifications. If overheated, a short circuit, performance deterioration, or lifespan shortening may occur. O When embedding a printed circuit board where a chip is mounted to a set, be sure that residual stress is not given to the chip due to the overall distortion of the printed circuit board and partial distortion such as at screw tightening portions. Self heating (temperature increase) occurs when the power is turned ON, so the tolerance should be sufficient for the set thermal design. Carefully lay out the coil for the circuit board design of the non-magnetic shield type. A malfunction may occur due to magnetic interference. ○ Use a wrist band to discharge static electricity in your body through the grounding wire. O Do not expose the products to magnets or magnetic fields. O Do not use for a purpose outside of the contents regulated in the delivery specifications. O The products listed on this catalog are intended for use in general electronic equipment (AV equipment, telecommunications equipment, home appliances, amusement equipment, computer equipment, personal equipment, office equipment, measurement equipment, industrial robots) under a normal operation and use condition. The products are not designed or warranted to meet the requirements of the applications listed below, whose performance and/or quality require a more stringent level of safety or reliability, or whose failure, malfunction or trouble could cause serious damage to society, person or property. If you intend to use the products in the applications listed below or if you have special requirements exceeding the range or conditions set forth in the each catalog, please contact us. (1) Aerospace/aviation equipment (8) Public information-processing equipment (2) Transportation equipment (cars, electric trains, ships, etc.) (9) Military equipment (3) Medical equipment (10) Electric heating apparatus, burning equipment (4) Power-generation control equipment (11) Disaster prevention/crime prevention equipment (12) Safety equipment (5) Atomic energy-related equipment (6) Seabed equipment (13) Other applications that are not considered general-purpose (7) Transportation control equipment applications When designing your equipment even for general-purpose applications, you are kindly requested to take into consideration securing protection circuit/device or providing backup circuits in your equipment.

Please be sure to request delivery specifications that provide further details on the features and specifications of the products for proper and safe use. (4/4) Please note that the contents may change without any prior notice due to reasons such as upgrading.