



# 6 mm miniature carbon potentiometer

The N6 is a unique, fully RoHS & REACH ready Miniature Control Potentiometer with all the features of traditional full size potentiometers. The combination of wide electrical angle, reduced form factor, tape on reel packaging for automated high speed placement and overmoulding technology provides market leading performance in a compact & robust design. A ROHS reflow version (N6-R) with extra long mechanical life is also available.

The N6 has been conceived for the Industrial, Automotive and Appliance markets to provide a cost effective control solution. Further options include improved linearity and a selection of custom shafts and knobs.



#### **KEY FEATURES**

- ▶ RoHS compliant materials
- ► Carbon resistive element
- ▶ Plastic substrate
- ▶ Over-moulding manufacturing technique
- ▶ SMD or through hole mounting
- ► Embossed Tape (for SMD), Tape on reel, Ammopack packaging for automatic insertion and bulk for manual assembly
- ▶ Wiper positioned at 50%
- ▶ Both sides cross slot easy adjustment
- ► Accidental rotor movement protected
- ► Traceability ensured by date code marking
- Assembly method: stand up and lay down
- ▶ IP54 protection according to IEC 60529

ELECTRICAL SPECIFICATIONS	
Taper	Linear
Range of values*	(Decad. $1.0 - 2.0 - 2.2 - 2.5 - 4.7 - 5.0$ ) $100\Omega \le Rn \le 1M\Omega$
Tolerance*	± 30%
Max. Voltage	100 VDC
Nominal power 50°C (122°F)	0.1 W
Residual resistance	≤ 2% Rn (10Ω min.)
Equivalent noise resistance	≤ 5% Rn
Operating temperature **	-25°C to +70°C (-13°F to + 158°F)

<sup>\*</sup> Others available on request \*\* Up to 85°C depending on application.

# **APPLICATIONS**

- ► Home and building automation
- **▶** Appliances
- ▶ Timer and control relays
- ▶ Power Supplies
- ► Alarms and Detectors
- ▶ Light dimmers

# 6 mm miniature carbon potentiometer

MECHANICAL SPECIFICATIONS		
Mechanical rotation angle	280° ± 10°	
Electrical rotation angle	245° ± 25°	
Torque Rotational Stop	0.2 to 3 Ncm (0.28 to 4.2 in-oz) > 7.5 Ncm (>10.5 in-oz)	
Life	100 cycles	

### **ENVIRONMENTAL TESTING**

	Test conditions (CEI 393-1)	ΔR - Typical test results
Electrical life	1.000h at 50°C; 0.1 W	±5%
Mechanical life	100 cycles at 10 to15 cpm	±3 % (Rn < 1M )
Temperature coefficient	-25° C; +70° C	±300 ppm/°C (Rn ≤ 100K)
Thermal cycling	16h at 85°C and 2h at -25°C	±2.5%
Damp heat	500h at 40°C and 95% relative humidity (RH)	±5%
Vibration	2h each plane at 10Hz - 55Hz	±2%
Storage	6 month at 23°C ±2°C and 50% RH	±2.5%

Out of range values may not comply with these results. Standard test conditions: temperature:  $23^{\circ}\text{C} \pm 2^{\circ}\text{C}$  and 45% to 70% RH

### **POWER RATING CURVE**

# W [%] 40 % 50° 70° ℃

#### **POSITIONING**

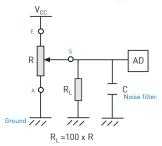
Marking in the rotor indicates the wiper's position.



(shown at 50% of travel)

#### **RECOMMENDED CONNECTIONS**

Recommended connection circuit for a position sensor or control application (voltage divider circuit electronic design).



# 6 mm miniature carbon potentiometer

#### **HOW TO ORDER** Stand-up Mounting / Through Hole - Example: N6S25T0N-102-3030 N6 25 Mounting Terminal Mounting Ω-Value<sup>4</sup> Series Tolerance4 Packaging<sup>2</sup> method size type T0 = bulk N = straight $101 = 100\Omega$ 1010 = ±10% 25 - 2.5mm S - stand up T1 = reel (A = 20)C = crimped $2020 = \pm 20\%$ $105 = 1M\Omega$ T2 = reel (A = 21.5) $3030 = \pm 30\%$ T3 = ammopack (A = 20)T4 = ammopack (A = 21.5)Lay-down Mounting / Through Hole- Example: N6L30T0N-102-3030 N6 Mounting Terminal Mounting Ω-Value<sup>4</sup> Series Packaging<sup>2</sup> Tolerance<sup>4</sup> method size1 type<sup>3</sup> L - lay down 25 - 2.5mm T0 = bulk N = straight $101 = 100\Omega$ 1010 = ±10% C = crimped 30 - 3.0mm T1 = reel (A = 20) $2020 = \pm 20\%$ 50 - 5.0mm $105 = 1M\Omega$ 3030 = ±30% T2 = reel (A = 21.5)T3 = ammopack (A = 20)T4 = ammopack (A = 21.5)Lay-down Mounting / SMD - Example: N6L50T8S-102-3030 50 N6 Mounting Mounting RoHS Terminal Packaging<sup>2</sup> Ω-Value<sup>4</sup> Series Tolerance<sup>4</sup> method reflowable5 type<sup>3</sup> 50 - 5.0mm S = SMD101 = 100Ω 1010 = ±10% L - lay down T0 = bulk See N6R datasheet at www.piher.net T7 = embossed tape $2020 = \pm 20\%$ T8 = embossed tape (sealed for vacuum pickup) $105 = 1M\Omega$ $3030 = \pm 30\%$

- 1. Terminal style: Terminal style "50" not available with packaging "T2" or "T4".
- 2. Packaging: packaging possibilities depend on mounting, terminal style and crimping, see "available packaging option" below.
- 3. Crimping: crimped terminal only available in bulk packaging "T0".
- 4.  $\Omega$  Value:  $\underline{XX}X$  First two digits of  $\Omega$ -value

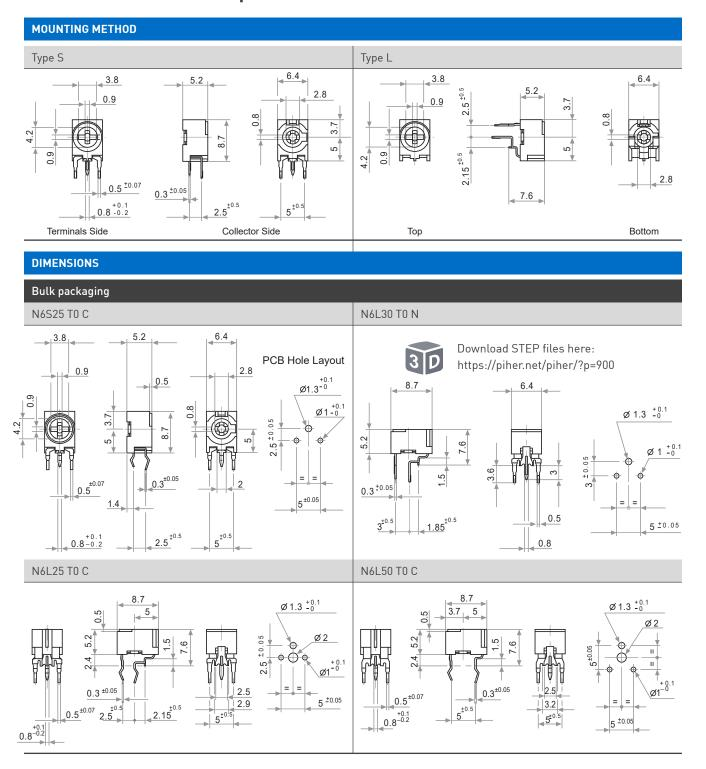
XXX - Number of zeros

- 5. Tolerance: Default tolerance is  $\pm$  30%. For  $\pm$ 10%,  $\pm$ 20% and others: check availability
- 6. Option R: black housing & rotor color. Range of values:  $250\Omega \le Rn \le 500K\Omega$  (see separate data sheet "N6R" at www.piher.net)

# **AVAILABLE PACKAGING OPTIONS**

		Bulk	Tape				Embossed Tape
Mounting Type	Order Code	ТО	T1	T2	Т3	T4	T7 / T8
	N-6 S 25 N	Х	х	х	х	х	
Nan Cairean	N-6 L 25 N	Х	Х		Х		
Non Crimped	N-6 L 30 N	Х	Х	х	Х	Х	
	N-6 L 50 N	Х	х		х		
	N-6 S 25 C	Х					
Crimonod	N-6 L 25 C	Х					
Crimped	N-6 L 30 C	Х					
	N-6 L 50 C	Х					
SMD	N-6 L 50 S	Х					х

# 6 mm miniature carbon potentiometer

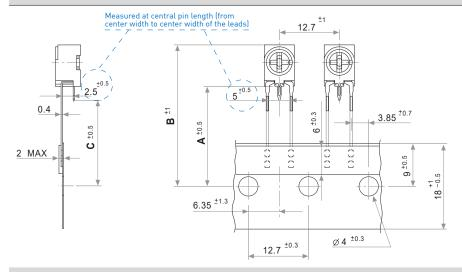



# 6 mm miniature carbon potentiometer

### **DIMENSIONS IN MM**

Tape

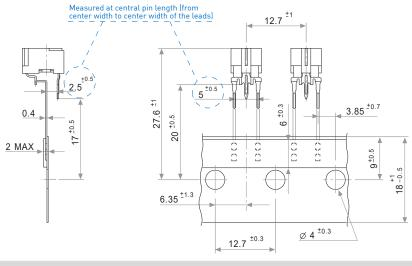
N6S25






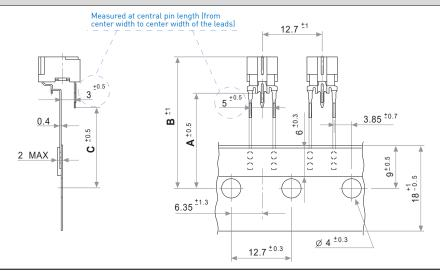
PACKAGING	Α	В	С
T1 / T3	20	28.7	17
T2 / T4	21.5	30.2	18.5


#### N6L25 T1 / T3





### N6L30

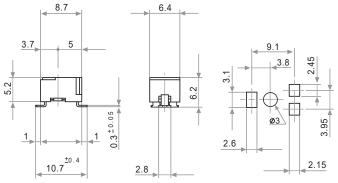


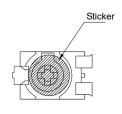


PACKAGING	Α	В	С
T1 / T3	20	27.6	17
T2 / T4	21.5	29.1	18.5

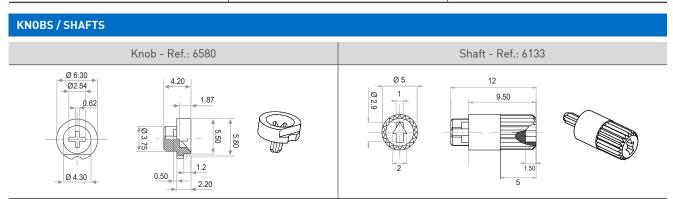
# 6 mm miniature carbon potentiometer

# DIMENSIONS IN MM SMD T8 with sticker at bottom side





Crimping		
Type S	Type L	Detail
0.3 ±0.05 2.5 ±0.5	0.3 ±0.05	0.75



Please order both Knob and Shaft separately. If you wish to use your own custom plastic shaft/knob/actuator please contact Piher for advice about compatible materials.

# 6 mm miniature carbon potentiometer

# **PACKAGING** T0 - Bulk T1/T2 - Reel T3/T4 - Ammopack S: 1.000 units/reel; L: 750 units/reel S: 1.000 units/box; L:750 units/box 500 units per box 42 80 185 338 48 T7 / T8 - Embossed Tape 750 units/reel Ф 330

DIRECTION OF UNREELING

# **OUR ADVANTAGE**

- ▶ Leading-edge innovative position sensing solutions
  - Contactless (Hall-effect and Inductive Technology)
  - Contacting (Potentiometers, Printed Electronics)
- ► Engineering design-in support
- ► All our products can be customized to fit target application and customer requirement
- Capability to move seamlessly from development to true high-volume production
- ▶ A global footprint with global engineering and commercial support
- ▶ One-stop shop not limited to position sensors (temperature, pressure, gas,...) through group collaboration
- ▶ Flexibility and entrepreneurship of a medium-sized company with the backing of Amphenol Corporation









Please always use the latest updated datasheets and 3D models published on our website.

Disclaimer:
The product information in this catalog is for reference purposes. Please consult for the most up to date and accurate design information.
Piher Sensors & Controls S.A., its affiliates, agents, and employees, and all persons acting on its or their behalf (collectively, "Piher"), disclaim any and all liability for any errors, inaccuracies or incompleteness contained herein or in any other disclosure relating to any product described herein or behalf (sold in the liability arising out of the use or application of any product described herein or any information provided herein to the maximum extent permitted by law. The product specifications do not expand or otherwise modify Piher's terms and conditions of sale, including but not limited to the warranty expressed therein, which

apply to these products.

No license, express or implied, by estopped or otherwise, to any intellectual property rights is granted by this document or by any conduct of Piher.

The products shown herein are not designed for use in medical, life-saving, or life-sustaining applications unless otherwise expressly indicated. Customers using or selling Piher products not expressly indicated for use in such applications do so entirely at their own risk and agree to fully indemnify Piher for any damages arising or resulting from such use or sale. Please contact authorized Piher personnel to obtain written terms and conditions regarding orducts designed for such applications.

Product names and markings noted herein may be trademarks of their respective owners. Information contained in and/or attached to this catalogue may be subject to export control regulations of the European Community, USA, or other countries. Each recipient of this document is pensonishe to ensure that usage and/or transfer of any informatio contained in this document complies with all relevant export control regulations. If you are in any doubt about the export control restrictions that apply to this information, please contact the sender immediately. For any Piher Exports, Note: All products / technologies are EAR99 Classified commodities. Exports from the United States are in accordance with the Export Administration Regulations. Diversion contrary to US law is prohibited.

### CONTACT

Piher Sensing Systems Polígono Industrial Municipal

Vial T2, Nº22 31500 Tudela Spain

#### sales@piher.net

+34 948 820 450 Europe: Americas: +1 636 251 0855 Asia Pacific: +65 9641 8886 +91 9538 686 586 India: