



#### 1.0A SCHOTTKY BARRIER DIODE



#### **Features**

- Schottky Barrier Chip
- Guard Ring for Transient and ESD Protection
- Surge Overload Rating to 25A Peak
- Low Power Loss, High Efficiency
- Ideally Suited for Use in High Frequency SMPS, Inverters and As Free Wheeling Diodes

# **Mechanical Data**

Case: DO-41, Molded Plastic

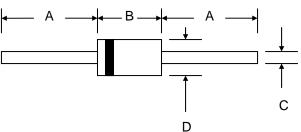
Terminals: Plated Leads Solderable per MIL-STD-202, Method 208

Polarity: Cathode Band

Weight: 0.35 grams (approx.)

Mounting Position: Any Marking: Type Number

Lead Free: For RoHS / Lead Free Version, Add "-LF" Suffix to Part Number, See Page 4



DO-41			
Dim	Min	Max	
Α	25.4	_	
В	4.06	5.21	
C	0.71	0.864	
D	2.00	2.72	
All Dimensions in mm			

## Maximum Ratings and Electrical Characteristics @TA=25°C unless otherwise specified

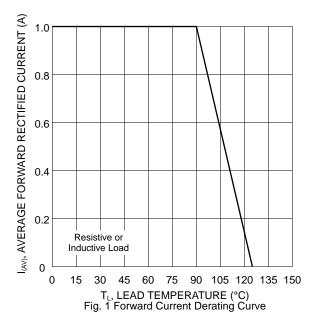
Single Phase, half wave, 60Hz, resistive or inductive load. For capacitive load, derate current by 20%.

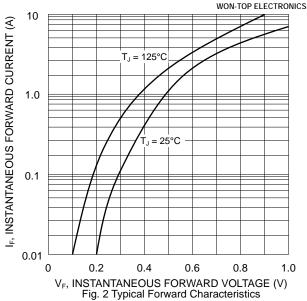
Characteristic	Symbol	1N5817	1N5818	1N5819	Unit
Peak Repetitive Reverse Voltage Working Peak Reverse Voltage DC Blocking Voltage	Vrrm Vrwm Vr	20	30	40	V
RMS Reverse Voltage	VR(RMS)	14	21	28	V
Average Rectified Output Current (Note 1) @T <sub>L</sub> = 90°C	lo		1.0		Α
Non-Repetitive Peak Forward Surge Current 8.3ms Single Half Sine-Wave Superimposed on Rated Load (JEDEC Method)	IFSM		25		А
Forward Voltage $@I_F = 1.0A$ $@I_F = 3.0A$	VFM	0.450 0.750	0.550 0.875	0.600 0.900	V
Peak Reverse Current $@T_A = 25^{\circ}C$ At Rated DC Blocking Voltage $@T_A = 100^{\circ}C$	Irm		1.0 10		mA
Typical Junction Capacitance (Note 2)	Cı		110		pF
Thermal Resistance, Junction to Ambient (Note 3) Thermal Resistance, Junction to Lead (Note 3)	R JA R JL	50 15		°C/W	
Operating Temperature Range	TJ	-65 to +125		°C	
Storage Temperature Range	Тѕтс		-65 to +150		°C

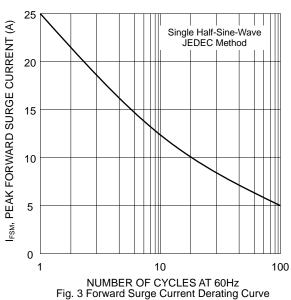
Note: 1. Leads maintained at ambient temperature at a distance of 9.5mm from the case.

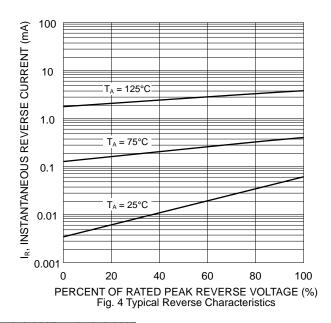
- 2. Measured at 1.0 MHz and applied reverse voltage of 4.0V D.C.
- 3. Vertical PCB mounting with 9.5mm lead length on 38 x 38mm copper pad.

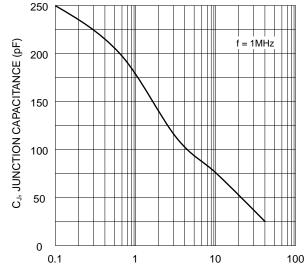










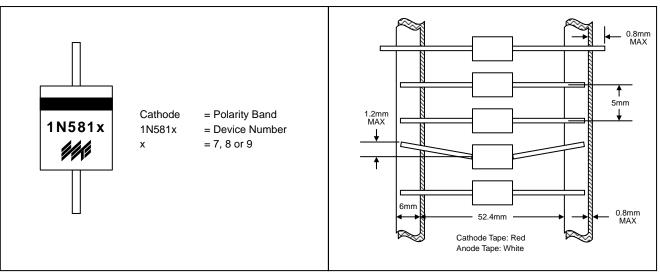


 $V_{\text{R}}$ , DC REVERSE VOLTAGE (V) Fig. 5 Typical Junction Capacitance

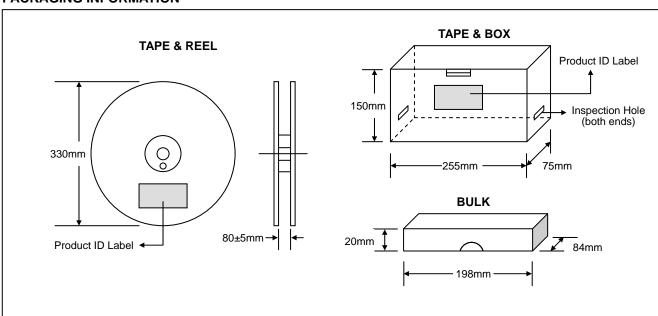


## **MARKING INFORMATION**

## TAPING SPECIFICATIONS



#### **PACKAGING INFORMATION**



Packaging	Reel Diameter / Box Size (mm)	Quantity (PCS)	Carton Size (mm)	Quantity (PCS)	Approx. Gross Weight (KG)
TAPE & REEL	330	5,000	370 x 370 x 420	25,000	13.0
TAPE & BOX	255 x 75 x 150	5,000	400 x 273 x 415	50,000	21.0
BULK	198 x 84 x 20	1,000	459 x 214 x 256	50,000	19.5

Note: 1. Paper reel, white or gray color. Core material: plastic or metal.
2. Components are packed in accordance with EIA standard RS-296-E.



#### ORDERING INFORMATION

Product No.	Package Type	Shipping Quantity
1N581x-T3	DO-41	5000/Tape & Reel
1N581x-TB	DO-41	5000/Tape & Box
1N581x	DO-41	1000 Units/Box

- 1. Products listed in **bold** are WTE **Preferred** devices.
- Shipping quantity given is for minimum packing quantity only. For minimum order quantity, please consult the Sales Department.
- To order RoHS / Lead Free version (with Lead Free finish), add "-LF" suffix to part number above. For example, 1N5817-TB-LF.

WON-TOP ELECTRONICS and are registered trademarks of Won-Top Electronics Co., Ltd (WTE). WTE has checked all information carefully and believes it to be correct and accurate. However, WTE cannot assume any responsibility for inaccuracies. Furthermore, this information does not give the purchaser of semiconductor devices any license under patent rights to manufacturer. WTE reserves the right to change any or all information herein without further notice.

**WARNING**: DO NOT USE IN LIFE SUPPORT EQUIPMENT. WTE power semiconductor products are not authorized for use as critical components in life support devices or systems without the express written approval.

Won-Top Electronics Co., Ltd. No. 44 Yu Kang North 3rd Road, Chine Chen Dist., Kaohsiung 806, Taiwan Phone: 886-7-822-5408 or 886-7-822-5410

Fax: 886-7-822-5417 Email: sales@wontop.com Internet: http://www.wontop.com

We power your everyday.