



6-mm carbon through-hole potentiometer

The PT-6 potentiometer offers control where frequent adjustment is required. The shaftless design allows for employment of different engagement mechanisms, such as a customized shaft, a motor control or a human interface adjustment. This potentiometer can also control variable outputs including frequency, change in motor speed or volume.











KEY FEATURES

- ► Excellent performance
- ► Carbon resistive element
- ▶ Up to 10 mechanical detents
- ▶ Up to 10.000 life cycles
- ▶ IP54 protection
- ► Magazines packaging for automatic insertion
- ▶ Polyester substrate
- ▶ Wiper positioned at initial, 50% or fully clockwise
- ▶ Loose and assembled shaft and knobs
- ► Linear, logarithmic and antilogarithmic tapers
- ▶ SPDT switch function

On request

► Embossed tape packaging

ELECTRICAL SPECIFICATIONS						
Taper*	Lin, Log, Alog					
Range of values*	(Decad. 1.0 - 2.0 - 2.2 - 2.5 - 4.7 - 5.0)					
Lin	220Ω ≤ Rn ≤ 5MΩ					
Log, Alog	1KΩ ≤ Rn ≤ 5MΩ					
Tolerance*						
$220\Omega \le Rn \le 1M\Omega$	± 20%					
1MΩ < Rn ≤ $5MΩ$	± 30%					
Max. Voltage						
Lin	100 VDC					
Log, Alog	50 VDC					
Nominal power 50°C (122°F)	0.1 \\					
Lin	0.1 W 0.05 W					
Log, Alog						
Residual resistance	≤ 0.5% Rn (5Ω min.)					
Equivalent noise resistance	≤ 3% Rn (3Ω min.)					
Operating temperature **	-25°C to +70°C (-13°F to + 158°F)					

^{*} Others available on request ** Up to 85°C depending on application.

APPLICATIONS

- ► Appliance program selection
- ► Thermostat adjustment
- ▶ Timer and control relays
- ► Consumer electronics
- ▶ Power tool controls
- ► Test and measurement equipment

6-mm carbon through-hole potentiometer

MECHANICAL SPECIFICATIONS						
Mechanical rotation angle	235° ± 5°					
Electrical rotation angle	200° ± 20°					
Torque Rotational Stop	0.2 to 2 Ncm (0.3 to 2.7 in-oz) > 4 Ncm (>7 in-oz)					
Life*	up to 10.000 cycles					

^{*} Others available on request

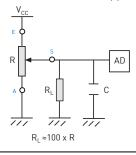
ENVIRONMENTAL TESTING

	Test conditions (CEI 393-1)	ΔR(%) - Typical test results
Electrical life	1.000h at 50°C; 0.1 W	±5%
Mechanical life	1000 cycles at 10 to15 cpm	±3% (Rn < 1M)
Temperature coefficient	−25° C; +70° C	±300 ppm/°C C (Rn < 100K)
Thermal cycling	16h at 85°C and 2h at -25°C	±2.5%
Damp heat	500h at 40°C and 95% relative humidity (RH)	±5%
Vibration	2h each plane at 10Hz - 55Hz	±2%
Storage	6 month at 23°C ±2°C and 50% RH	±2.5%

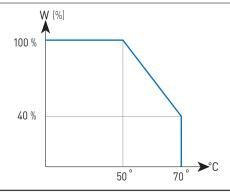
Out of range values may not comply with these results. Standard test conditions: temperature: 23° C $\pm 2^{\circ}$ C and 45% to 70% RH. Mechanical life of detented versions is 100 cycles

RECOMMENDED CONNECTIONS

Recommended connection circuit for a position sensor or control application (voltage divider circuit electronic design).



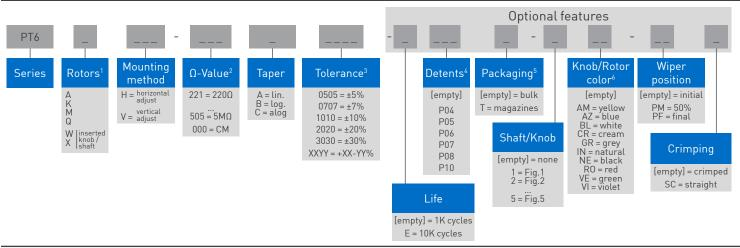
POWER RATING CURVE



6-mm carbon through-hole potentiometer

HOW TO ORDER

Example: PT6KV-221A2020



- 1. Rotors: "X" rotor only available on "H"-mounting versions.
- 2. $\Omega\text{-}$ Value: $\underline{XX}X$ First two digits of $\Omega\text{-}\text{value}$

XXX - Number of zeros

STANDARD CONFIGURATION

000 = CM = switch SPDT version



- 3. Tolerance: for custom tolerance please check availability: info@piher.net
- 4. Detents: Detented versions use purple rotor color (rotor color code "VI"). Ordering code example: PT6KH-254A2020-P04-VI
- 5. Packaging: Only for "V" mounting method. "W" rotor with shaft Fig. 2 is not available in magazines. Embossed tape packaging on request.
- 6. Without knob or shaft: only the rotor. With knob or shaft: only the knob/shaft. Default colour for knob/shaft is cream

	PT-6
Life	1.000 cycles

Life	1.000 cycles (forth and back the mechanical angle travel)
Detents	none
Housing color	black
Rotor color	white
Wiper Position	initial
Packaging	bulk

ORDER CODE EXAMPLES

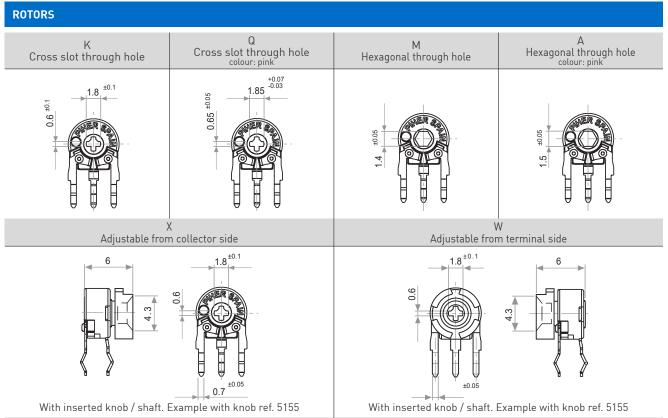
PT6WV-104A1010-5NE-SC

6mm potentiometer with factory pre-inserted knob, V mounting method (vertical adjustment), 100K resistive value, linear taper, 10% resistive tolerance, black knob ref. 6148 and straight terminals (not crimped).

PT6KH-103A2020

6mm potentiometer with rotor "K" (cross shape), H mounting method (horizontal adjustment), 10K resistive value, linear taper, 20% resistive tolerance and crimped terminals.

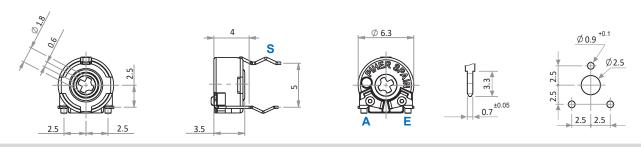
6-mm carbon through-hole potentiometer

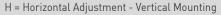


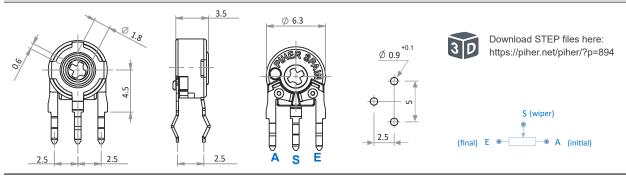
Default delivery is at initial position. Wipers are shown positioned at 50% for the picture.

MOUNTING METHOD

V = Vertical Adjustment - Horizontal Mounting







6-mm carbon through-hole potentiometer

Crimped Non-crimped Terminals 0.25 Collector (S) 0.30

PS-6 N-6

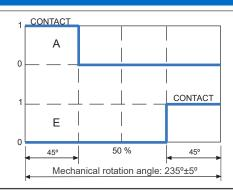
For more information visit: www.piher.net

STANDA	STANDARD RESISTANCE-VALUES AND TOLERANCES																												
Resistance Ω	100	200	220	250	470	500	1K	2K	2.2K	2.5K	4.7K	5K	10K	20K	22K	25K	47K	50K	100K	200K	220K	250K	470K	500K	1M	2M	2.5M	4.7M	5M
Order Code	101	201	221	251	471	501	102	202	222	252	472	502	103	203	223	253	473	503	104	204	224	254	474	504	105	205	255	475	505
Tolerance	30	20%											30)%															

Standard Example: special custom taper A = Linear B = Log. C = Alog.

For more information on custom tapers contact Piher Sensing Systems.

SWITCH VERSION

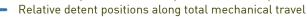




6-mm carbon through-hole potentiometer

DETENTS / STOP POSITIONS

P04	P05	P06	P07	P08	P10
XX	* 7	***	***	****	****



All detented versions will be studied case by case, more than 10 detents available on request. Unless otherwise specified the detents are evenly spaced (using the end points as reference). Standard mechanical life of detented versions: 100 cycles. Long life versions are available on request. Detent torque can vary from 1.2 to 2.5 times the standard potentiometer torque. Rotor color of detented versions is purple-violet.

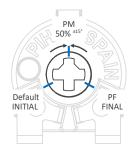


PACKAGING

Bulk (1000 units per box)	Magazine / Automatic Insertion (80 units per magazine)								
All models	PT-6 V models	PT-6 WV models							
WIER COMPANY	530	13 530							
Dimensions (mm): 185x85x40									

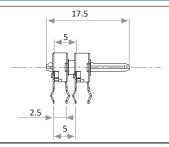
Embossed tape/reel packaging on request.

WIPER POSITION

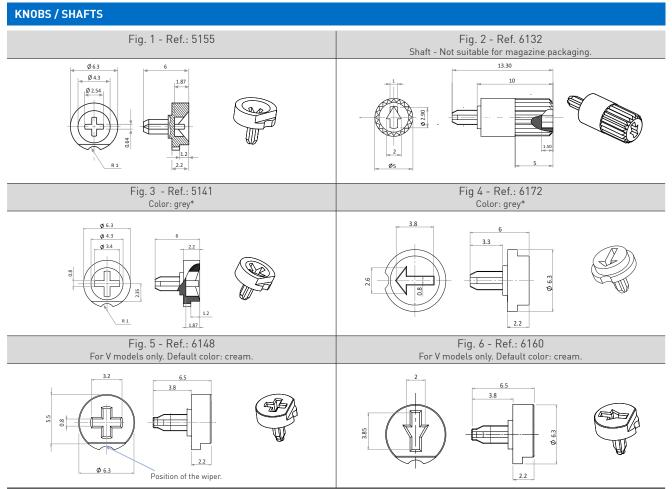


Wiper positioning on initial position is standard. Special delivery positions available on request.

DUAL GANG METAL SHAFT ON REQUEST - REF.: 6060



6-mm carbon through-hole potentiometer



If you wish to use your own plastic shaft/knob/actuator please contact Piher Sensing Systems for advice about compatible materials.

By default shafts and knobs are delivered unassembled and fit the "K" rotor type. Mounted shafts are delivered at random position. Custom positioning available.

OUR ADVANTAGE

- ▶ Leading-edge innovative position sensing solutions
 - Contactless (Hall-effect and Inductive Technology)
 - Contacting (Potentiometers, Printed Electronics)
- ► Engineering design-in support
- ▶ All our products can be customized to fit target application and customer requirement
- ▶ Capability to move seamlessly from development to true high-volume production
- A global footprint with global engineering and commercial support
- ▶ One-stop shop not limited to position sensors (temperature, pressure, gas,...) through group collaboration
- ▶ Flexibility and entrepreneurship of a medium-sized company with the backing of Amphenol Corporation









Please always use the latest updated datasheets and 3D models published on our website.

Disclaimer.

The product information in this catalog is for reference purposes. Please consult for the most up to date and accurate design information.
Piber Sensors & Controls S.A., its affiliates, agents, and employees, and all persons acting on its or their behalf (collectively, "Piber"), disclaim any and all liability for any errors, inaccuracies or incompleteness contained herein or in any other disclosure relating to any product described herein').
Piber disclaims any and all liability arising out of the use or application of any product described herein or of any information provided herein to the maximum extent permitts by law. The product specifications do not expand or otherwise modify Piher's terms and conditions of sale, including but not limited to the warranty expressed therein, which apply to these products.

by to these products.

No license, express or implied, by estoppel or otherwise, to any intellectual property rights is granted by this document or by any conduct of Piher

No lucense, express or implied, by estoppel or otherwise, to any intellectual property rights is granted by this document or by any conduct of Piher.

The products shown herein are not designed for use in medical, life-saving, or life-sustaining applications unless otherwise expressly indicated. Customers using or selling Piher products not expressly indicated for use in such applications do so entirely at their own risk and agree to fully indemnify Piher for any damages arising or resulting from such use or sale. Please contact authorized Piher personnel to obtain written terms and conditions regarding products designed for such applications. Product names and markings noted herein may be trademarks of their respective owners. Information contained in and/or attached to this catalogue may be subject to export control regulations of the European Community, USA, or other countries. Each recipient of this document is responsible to ensure that usage and/or transfer of any information contained in this document complies with all relevant export control regulations. If you are in any doubt about the export control restrictions that apply to this information, please contact the sender immediately. For any Piher Exports, Note: All products / technologies are EAR99 Classified commodities. Exports from the United States are in accordance with the Export Administration Regulations. Diversion contrary to US law is prohibited.

CONTACT

Piher Sensing Systems

Polígono Industrial Municipal Vial T2, Nº22 31500 Tudela Spain

sales@piher.net

+34 948 820 450 Europe: Americas: +1 636 251 0855 Asia Pacific: +65 9641 8886 +91 9538 686 586 India: