1. MECHANICAL:

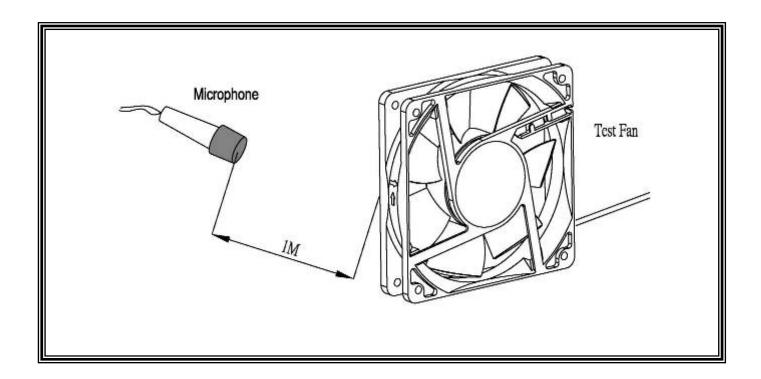
1-01	Dimension	Dimension of fan shall be shown in the outline styling drawing attached.
1-02	Motor	Four-pole motor.
1-03	Frame	Plastic material UL 94V-0 (P.B.T).
1-04	Impeller	Plastic material UL 94V-0 (P.B.T).
1-05	Free drop shock	In minute package condition, the fan should withstand each one drop of three faces from 30cm distance height onto 10 mm thickness of wooden board.

2.ELECTRICAL:

	LOTRIOAL.			
2-01	Rated current	Rated current shall be measured after 30 minutes continuous rotation at rated voltage.		
2-02	Start voltage	The voltage that enable to start the fan by sudden switch on.		
2-03	Rated Speed	Rated speed shall be measured after 30 minutes continuous rotation at rated voltage.		
2-04	Input Power	Input power shall be measured after 30 minutes continuous rotation at rated voltage.		
2-05	Lock Current	Locked current shall be measured Within one minute at rotor locked, after 30 minutes continuous rotation at rated voltage in clear air.		
2-06	Insulation resistance	More than 10M ohm at 500 V.D.C between lead and housing.		
2-07	Dielectric strength	Measured 5 mA(max) trip current at 700 V.A.C for 3 sec. between lead and housing.		
2-08	Locked motor protection	Designed to meet UL, CUL and TUV.		

3.CHARACTERISTICS:

3-01	Air Flow & Static Pressure	The air flow data and static pressures should be determined in accordance with AMCA standard or DIM 24163 specification in a double- chamber testing with intake-side measurement.	
3-02	Noise level	The measurement of noise level is carried out with reference to DIM 45635 in an echoic chamber with the microphone positioned 1 M from the air intake. Testing fan shall be hung in clean air.	



4.ENVIRONMENTAL:

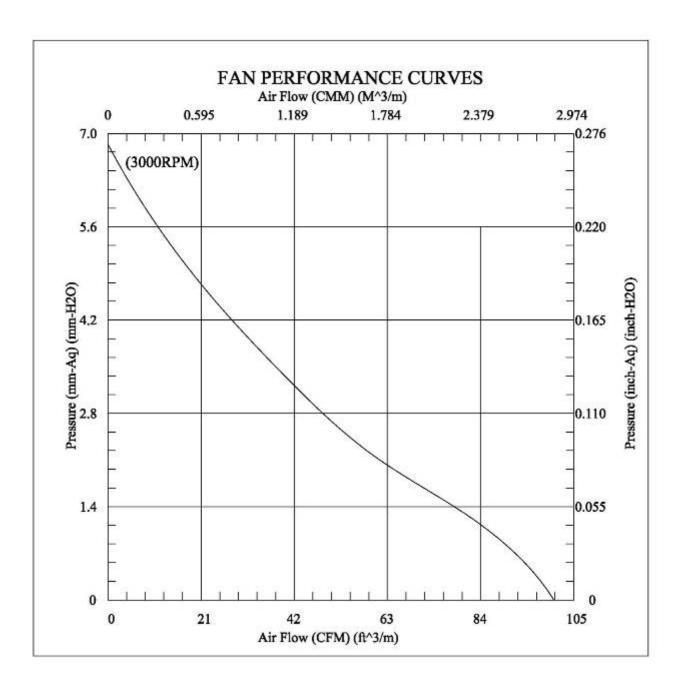
4-01	Operating temperature	-10°C to 70°C (ordinary humidity)		
4-02	Storage Temperature	-40°C to 70°C (ordinary humidity)		
4-03	Humidity	After 96 hrs, 95% RH 40±2°C per MIL-STD-202F method 103B, Humidity test, The measured data of insulation resistance & dielectric strength should meet the specification listed in attach.		
4-04	Thermal Shock	After thermal shock test per MIL-STD-202F method 107D, Condition D, The measured data of insulation resistance & dielectric strength should the specification		

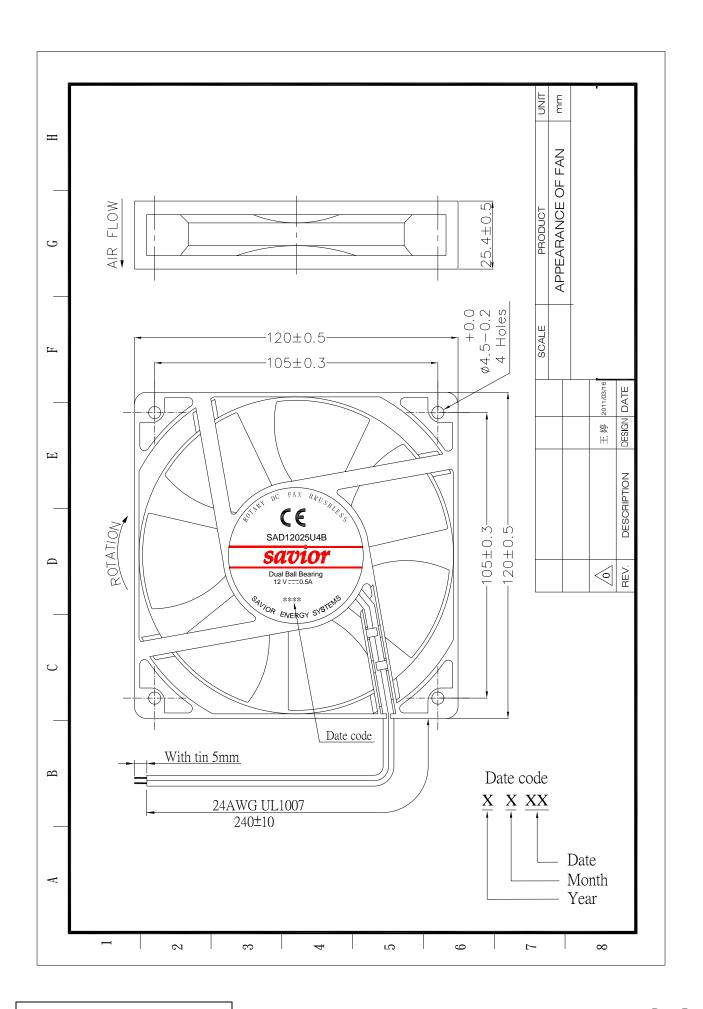
5.DATA-SHEET:

NO.	ITEM	SPECIFICATION	UNIT	CONDITION		
5-1-01	Dimension	120*120*25	mm			
5-1-02	Bearing	Dual ball				
5-1-03	Rated Voltage	12	VDC			
5-1-04	Operating Voltage	6.0~ 13.8	VDC			
5-1-05	Start Voltage	6	VDC	On/off test		
5-1-06	Speed	3000	R.P.M	±10%,At rated Voltage		
5-1-07	Input Current	0.50	Amp	At rated Voltage		
5-1-08	Input Power	6.00	Watt	At rated Voltage		
5-1-09	Nominal Current	0.50	Amp	At rated Voltage		
5-1-10	Air Flow	100.50	CFM	At 0 static Pressure of rated speed		
5-1-11	Static Pressure	0.269	inchH₂O	At 0 air flow of rated speed		
5-1-12	Noise	45.7	dBA	At rated speed		
5-1-13	Life Expectancy(L10)	70,000	Hours	At 40℃		
5-1-14	Motor protection	Electronic protected				
5-1-15	Polarity protection	It will not damage the fan while reverse input.				
5-1-16	Auto Restart	YES				
5-1-17	Speed Signal output	NO				
5-1-18	Alarm Signal output	NO				
5-1-19	Rotation direction	From the label side		Clockwise		
5-1-20	Weight	195	Gram	Per each piece		
5-1-21	Safety Certificate	CE				

5-2. LEAD WIRE:

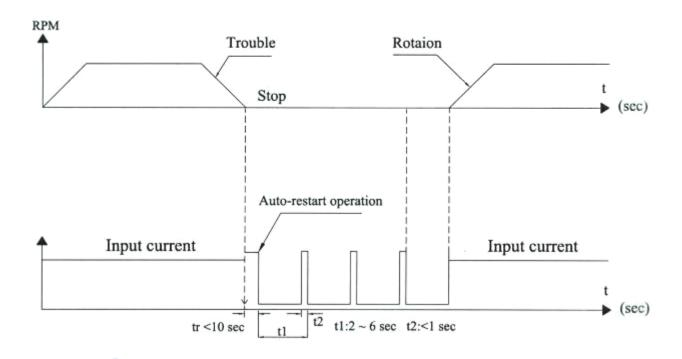
NO.	ITEM	SPECIFICATION				
5-2-01	AWG NO. & Authorize	24 AWG, UL1007(The end of wire with tin as drawing)				
5-2-02	Color	_	+			
		Black	Red			
5-2-03	Line Length	240±10mm				
5-2-04	Connector	Notes as: Not available.				
5-2-05	Tube	NO				





Auto-restart

Fan motor speed





SPORTON LAB.

Certificate No.:

EC2D2008-04

CERTIFICATE

EQUIPMENT: DC FAN

MODEL NO.: SADx1x2x3x4x5

(For more model numbers please refer to rear side of

this certificate.)

APPLICANT: SAVIOR ELEKTRONIK SANAYI VE TIC.LTD.STI

Des Sanayi Sitesi. 104. Sok. A07 Blok, No:2

Y.Dudullu, Istanbul - TURKEY





CERTIFY THAT:

THE MEASUREMENTS SHOWN IN THIS TEST REPORT WERE MADE IN ACCORDANCE WITH THE PROCEDURES GIVEN IN EUROPEAN COUNCIL DIRECTIVE 2004/108/EC. THE EQUIPMENT WAS PASSED THE TEST PERFORMED ACCORDING TO European Standard EN 55022:2006 Class B, EN 61000-3-2:2006, EN 61000-3-3:1995/A1:2001/A2:2005 and EN 55024:1998/A1:2001/A2:2003 (IEC 61000-4-2:1995/A2:2000, IEC 61000-4-3:2006, IEC 61000-4-4:2004,IEC 61000-4-5:2005, IEC 61000-4-6:2006, IEC 61000-4-8:1993/A1:2000, IEC 61000-4-11:2004). THE TEST WAS CARRIED OUT ON May 28, 2008 AT SPORTON INTERNATIONAL INC. LAB.

Castries Huang

Supervisor

Certificate No: EC2D2008-04

More detail information of Model No.:

x1 (Diameter / Width (mm))

025= 25x25mm

030= 30x30mm

040= 40x40mm

050= 50x50mm

060= 60x60mm

070= 70x70mm

080= 80x80mm

092= 92x92mm

020= 20x20mm

035= 35x35mm

045= 45x45mm

120= 120x120mm

172= Ø172 or 172x150mm

x2 (Thicknes (mm))

06 = 6mm

07 = 7 mm

09 = 9mm

10 = 10mm

12 = 12mm

15 = 15mm

20 = 20mm

25 = 25 or 25.4mm

32 = 32mm

38 = 38mm

51 = 51mm

x3 (Speed)

H = High Speed

N = Normal Speed

S = Slow Speed

U = Ultra Fan

x4 (Voitage)

3 = 5V

4 = 12V

5 = 24V

6 = 48V

x5 (Bearing)

S = Sleeve Bearing

B = Ball Bearing