

IACM Series

Slim Line AC Input Module

cWus File E29244

Users should thoroughly review the technical data before selecting a product part number. It is recommended that users also seek out the pertinent approvals files of the agencies/laboratories and review them to ensure the product meets the requirements for a given application.

Features

- Slim line .4" (10.16mm) thick package.
- Foot print same as .6" (15.24mm) thick package.
- 4000V rms optical isolation.
- Color coded by function.
- High immunity to false operation.
- · Series compatible.
- Compatible with 2IOM series mounting boards.

Engineering Data

Switch Form: 1 Form A (SPST-NO) Duty: Continuous. Operating Temperature: -30°C to +80°C. Storage Temperature: -30°C to 100°C. Potting Compound Flammability: UL94V-0. Solderability: 260°C for 5 seconds, maximum. Approximate Weight: .87 oz. (22.1g).

Ordering Information				
	Typical Part Number >	IACM	-5	Α
1. Basic Series: IACM = Slim line AC input module — yellow case				
2. Logic Voltage: 5 = 5VDC 15 = 15VDC 24 = 24VDC			1	
3. Input: Blank = 120VAC input (90-140VAC) * * A = 240VAC input (180-280VAC) * * E = 18-36VAC input * *]

* * Is not polarity sensitive.

Our authorized distributors are more likely to maintain the following items in stock for immediate delivery.

IACM-5 IACM-5A IACM-5E IACM-15

Input Specifications

Parameter	Conditions	Units	IACM-5 IACM-15 IACM-24			IACM-5A IACM-15A IACM-24A			IACM-5E IACM-15E IACM-24E		
			Min.	Тур.	Max.	Min.	Тур.	Max.	Min.	Тур.	Max.
Control Voltage Range VIN		VAC	90	120	140	180	240	280	18	24	36
Must Operate Voltage VIN(OP)		VAC			90			180			18
Must Release Voltage VIN(REL)		VAC	60			60			10		
Max. Input Current	@VIN=Max.	mA		1 - 5			1 - 8			0.2 - 2.0)
Input Resistance		Ohms	Current Regulator								

1

Datasheets and product specification according to IEC 61810-1 and to be used only together with the 'Definitions' section.

Datasheets and product data is subject to the terms of the disclaimer and all chapters of the 'Definitions' section, available at http://relays.te.com/definitions

Datasheets, product data, 'Definitions' section, application notes and all specifications are subject to change.



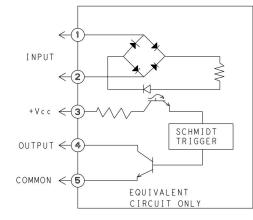
IACM Series (Continued)

AC Input Module

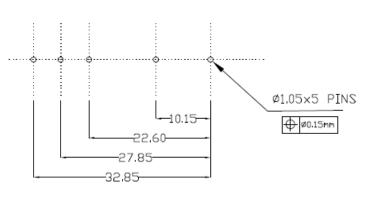
Output Specifications (@ +25°C unless otherwise specified)

			IACM-5		IACM-15			IACM-24			
Parameter	Conditions	Units	IACM	-5A I	ACM-5E	IACM-1	5A I	ACM-15E	IACM-2	24 A	IACM-24E
			Min.	Тур.	Max.	Min.	Тур.	Max.	Min.	Тур	. Max.
Maximum Output Voltage		VDC			30			30			30
Maximum Output Current Isink		mADC			50			50			50
Maximum Output Leakage Current	Vout=Max.	mA			10			10			10
Maximum Output Voltage Drop	Isink=50mA	VDC			0.2			0.2			0.2
Logic Supply Voltage Vcc		VDC	3	5	6	12	15	18	20	24	30
Maximum Logic Supply Current	Vcc=Max.	mADC			15			15			15
Turn-On Time (Nominal)	Isink=25mA	ms			20			20			20
Turn-Off Time (Nominal)	Isink=25mA	ms			30			30			30
Output Type (Open Collector)			Norma	ally Ope	n (SINKING)	Normall	y Oper) (SINKING)	Normall	y Ope	n (SINKING)

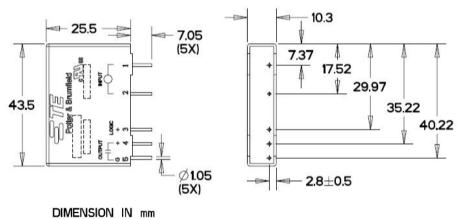
IACM Operating Diagram



PCB Layout



Outline Dimensions



Datasheets and product specification according to IEC 61810-1 and to be used only together with the 'Definitions' section. Datasheets and product data is subject to the terms of the disclaimer and all chapters of the 'Definitions' section, available at http://relays.te.com/definitions

Datasheets, product data, 'Definitions' section, application notes and all specifications are subject to change.