FUJITSU

POWER RELAY 1 POLE - 3, 5A Medium Load Control JY Series

FEATURES

- UL, CSA, VDE recognized
- High sensitivity and low power consumption
- High insulation
- Wide operating range
- DIL pitch terminals
- Plastic sealed type, RTIII
- Socket mounting type and socket available
- Compatible with solid state relays type SJ
- RoHS compliant. Please see page 7 for more information



PARTNUMBER INFORMATION

	JY	-	12	Н	Ε-	K	P*
[Example]	(a)		(b)	(C)	(d)	(e)	(f)

(a)	Relay type	JY	: JY Series
(b)	Coil rated voltage	12	: 4.548VDC Coil rating table at page 3
(c)	Contact style	Nil H W	: 3A (Single contact) : 5A (Single contact) : 3A (Bifurcated contact)
(d)	Contact material	Nil Nil E	: Gold-plate silver cadmium oxide (single contact type) : Gold overlay silver alloy (bifurcated contact type) : Silver cadmium oxide (single contact type)
(e)	Enclosure	К	: Plastic sealed type, RTIII
(f)	Terminal type	Nil P	: PC board mounting type : Socket mounting type (without JY-W)

■ SPECIFICATION

Item			ЗА Туре			5А Туре		
			JY - () W	JY - ()	JY - () E	JY - () H	JY - () HE	
Contact	Configuration		1 form A (SPST-NO)					
Data	Construction		Bifurcated Single					
	Material	Gold-over- lay silver alloy AgNi	Gold-plate silver cadmium oxide	Silver cadmium oxide	Gold-plate silver cad- mium oxide	Silver cad- mium oxide		
	Resistance (initial) (at 6	Resistance (initial) (at 6 VDC, 1A)			Max. 100 mOhm	Max. 30 mOhm	Max. 100 mOhm	
	Contact rating		3A, 250VAC / 30VDC 5A, 250VA		C / 30VDC			
	Max. carrying current		5A					
	Max. switching voltage		250VAC / 1	250VAC / 150 VDC				
	Max. switching power	750VA, 90W		1,250VA, 150W				
	Max. switching current	Max. switching current		3A				
	Min. switching load *		0.1mA 100 mVDC	10mA 5VDC	100mA 5VDC	10mA 5VDC	100mA 5VDC	
Life	Mechanical		Min. 20 x 10 ⁶ operations					
	Electrical		Min. 100 x 10 ³ operations (contact rating)					
Coil Data	Rated power (at 20 °C)		200 mW (48V type: 360 mW)					
	Operate power (at 20 °	C)	100 mW (48V type: 170 mW)					
	Operating temperature	range	-40 °C to +90 °C (no frost) (48V type: +80 °C)					
Timing Data	Operate (at nominal voltage)		Max. 6 ms (without bounce)					
	Release (at nominal vo	ltage)	Max. 3 ms (no diode)					
Insulation Resistance (initial)		tial)		Min. 1,000MOhm at 500VDC				
	Dielectric strength	Open contacts	750VAC, 1min					
		Contacts to coil	2,000VAC,	1min				
	Surge strength	Coil to contacts	4,000V / 1.2	2 x 50µs star	idard wave			
Other	Vibration resistance	Misoperation	10 to 55Hz double amplitude 1.5 mm					
		Endurance	10 to 55Hz double amplitude 4.5 mm					
	Shock Misoperation		Min. 100m/s ² (11 ± 1ms)					
		Endurance	Min. 1,000m/s² (6 ± 1ms)					
	Weight	Approximately 5 g						
	Sealing	Plastic sealed, RTIII						

* Minimum switching loads mentioned above are reference values. Please perform the confirmation test with actual load before production since reference values may vary according to switching frequencies, environmental contions and expected reliability levels.

Coil Code	Coil Code	Rated Coil Voltage	Coil Resistance	Must Operate Voltage	Must Release- Voltage	Rated Power
5A type	3A type	(VDC)	+/- 10% (Ohm)	(VDC) *	(VDC) *	(mW)
4.5	4.5	4.5	100	3.1	0.23	
5	5	5	125	3.5	0.25	
6	6	6	180	4.2	0.3	200
9	9	9	405	6.3	0.45	
12	12	12	720	8.4	0.6	
18	18	18	1,620	12.6	0.9	
24	24	24	2,880	16.8	1.2	
48	48	48	6,400	32.6	2.4	360
101	-	23.5	2,760	15.5	1.18	
105	_	12	720	8.4	0.6	200
107	-	5	125	3.5	0.25	

COIL RATING

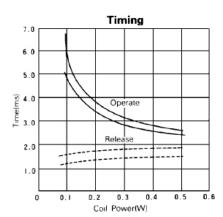
Note: All values in the table are valid for 20°C and zero contact current. * Specified operate values are valid for pulse wave voltage.

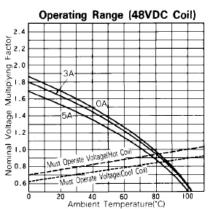
SAFETY STANDARDS

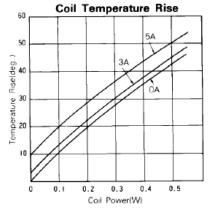
Туре	Compliance	Contact rating
UL	UL 508	Flammability: UL 94-V0 (plastics)
	E56140	[JY-H, JY-HE] 5A, 250 VAC / 30 VDC (resistive)
CSA	C22.2 No. 14 LR 35579	1/8 HP, 125VAC, 250 VAC Pilot duty code C150 [JY, JY-W, JY-E] 3A, 250 VAC / 30 VDC (resistive) 1/10 HP, 125VAC, 250 VAC Pilot duty: C150
VDE (JYW-K type)	VDE 0435 part 201	3A, 250VAC, cos φ1, 100K 3A, 30VDC, 0msec. 100K

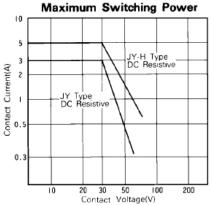
JY SERIES

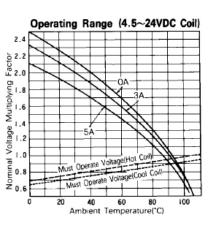
CHARACTERISTIC DATA

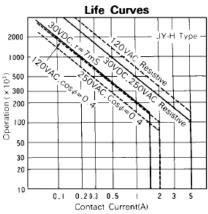




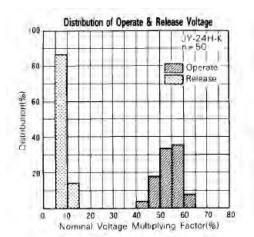


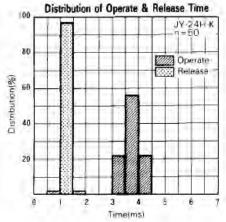


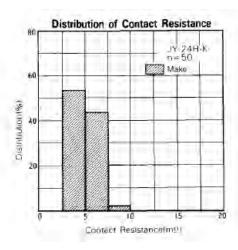





REFERENCE DATA



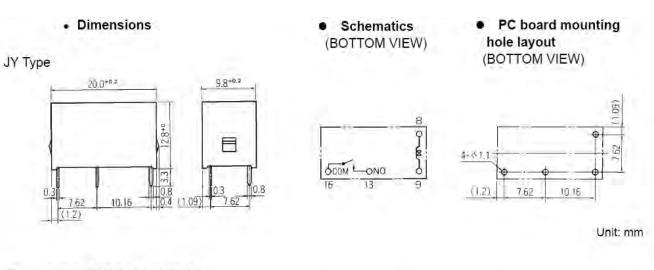




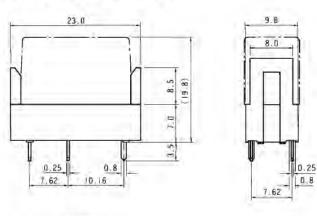
JY SERIES



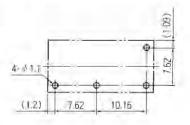
DIMENSIONS



SOCKET DIMENSIONS



PC board mounting hole layout



Unit: mm

NOTES

- 1. Socket ordering code : JK-4N
- 2. Standard IC socket is not recommended. Please use socket "JK-4N".

RoHS Compliance and Lead Free Information

1. General Information

- All signal and power relays produced by Fujitsu Components are compliant with RoHS directive 2002/95EC including amendments.
- Cadmium as used in electrical contacts is exempted from the RoHS directives on October 21st, 2005. (Amendment to Directive 2002/95/EC)
- All of our signal and power relays are lead-free. Please refer to Lead-Free Status Info for older date codes at: http://www.fujitsu.com/us/downloads/MICRO/fcai/relays/lead-free-letter.pdf
- Lead free solder plating on relay terminals is Sn-3.0Ag-0.5Cu, unless otherwise specified. This material has been verified to be compatible with PbSn assembly process.

2. Recommended Lead Free Solder Profile

• Recommended solder Sn-3.0Ag-0.5Cu.

Flow Solder condition:

Pre-heating:	maximum 120°C
Soldering:	dip within 5 sec. at
	260°C solder bath

Solder by Soldering Iron:

Soldering IronTemperature:maximum 360°CDuration:maximum 3 sec.

We highly recommend that you confirm your actual solder conditions

3. Moisture Sensitivity

• Moisture Sensitivity Level standard is not applicable to electromechanical relays, unless otherwise indicated.

4. Tin Whiskers

• Dipped SnAgCu solder is known as presenting a low risk to tin whisker development. No considerable length whisker was found by our in house test.

JY SERIES

Fujitsu Components International Headquarter Offices

Japan	Europe
Fujitsu Component Limited	Fujitsu Components Europe B.V.
Gotanda-Chuo Building	Diamantlaan 25
3-5, Higashigotanda 2-chome, Shinagawa-ku	2132 WV Hoofddorp
Tokyo 141, Japan	Netherlands
Tel: (81-3) 5449-7010	Tel: (31-23) 5560910
Fax: (81-3) 5449-2626	Fax: (31-23) 5560950
Email: promothg@ft.ed.fujitsu.com	Email: info@fceu.fujitsu.com
Web: www.fcl.fujitsu.com	Web: emea.fujitsu.com/components/
North and South America	Asia Pacific
Fujitsu Components America, Inc.	Fujitsu Components Asia Ltd.
250 E. Caribbean Drive	102E Pasir Panjang Road
Sunnyvale, CA 94089 U.S.A.	#01-01 Citilink Warehouse Complex
Tel: (1-408) 745-4900	Singapore 118529
Fax: (1-408) 745-4970	Tel: (65) 6375-8560
Email: components@us.fujitsu.com	Fax: (65) 6273-3021
Web: http://us.fujitsu.com/components	Email: fcal@fcal.fujitsu.com
	Web: http://www.fujitsu.com/sg/services/micro/components/

©2010 Fujitsu Components Europe B.V. All rights reserved. All trademarks or registered trademarks are the property of their respective owners.

The contents, data and information in this datasheet are provided by Fujitsu Component Ltd. as a service only to its user and only for general information purposes.

The use of the contents, data and information provided in this datasheet is at the users' own risk.

Fujitsu has assembled this datasheet with care and will endeavor to keep the contents, data and information correct, accurate, comprehensive, complete and up to date.

Fujitsu Components Europe B.V. and affiliated companies do however not accept any responsibility or liability on their behalf, nor on behalf of its employees, for any loss or damage, direct, indirect or consequential, with respect to this datasheet, its contents, data, and information and related graphics and the correctness, reliability, accuracy, comprehensiveness, usefulness, availability and completeness thereof. Nor do Fujitsu Components Europe B.V. and affiliated companies accept on their behalf, nor on behalf of its employees, any responsibility or liability for any representation or warrant of any kind, express or implied, including warranties of any kind for merchantability or fitness for particular use, with respect to these datasheets, its contents, data, information and related graphics and the correctness, reliability, accuracy, comprehensiveness, usefulness, usefulness, availability and completeness thereof.

Mouser Electronics

Authorized Distributor

Click to View Pricing, Inventory, Delivery & Lifecycle Information:

Fujitsu:

<u>JY-48H-K</u> <u>JY-4.5H-K</u> <u>JY-24H-K</u> <u>JY-12H-K</u> <u>JY-24HE-K</u> <u>JY-48HE-K</u> <u>JY-12-K</u> <u>JY-9H-K</u> <u>JY-4.5-K</u> <u>JY-5-K</u> <u>JY-18W-K</u> <u>JY-9-K</u> <u>JY-18H-K</u> <u>JY-9W-K</u> <u>JY-48-K</u> <u>JY-6H-K</u> <u>JY-48W-K</u> <u>JY-5H-K</u> <u>JY-12W-K</u> <u>JY-18-K</u> <u>JY-12HE-K</u> <u>JY-6-K</u> <u>JY-24W-K</u> <u>JY-24W-K</u> <u>JY-4.5W-K</u> <u>JY25H-K-505</u> <u>JY-25H-K-505</u> <u>JY-18HE-K</u> <u>JY-101-K</u>