

LOCK SWITCH



SRL LOCK SWITCH

ELECTRICAL & MECHANICAL SPECIFICATION

1A @24V ac/dc Life: >10,000 Cycles **Switch Rating:**

Proof Voltage: 750 Vac (Initial) Lock Type: 5 Disc

>999MΩ @ 500Vdc (Initial) **Insulation Resistance:** -20°C to +65°C **Operating Temperature:**

Contact Resistance: <20mΩ (Initial) Lock Housing: Zinc Alloy Bright Cr Plated

Contact Material: Brass CZ108, Ag Plated Moulding Material: Polyamide 6.6 G.F. V0 Rated

Moulding Colour: Single pole - Natural, Double pole - Black

FEATURES

Front assembly 2 keys per switch

Up to 200 differ key combinations Single or Double pole

available

Rear panel depth <30mm

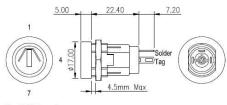
Keys are double entry (can be inserted into lock either way up) Max panel thickness 4.5mm

Moulded bezel available for parallel lock headed version (SRL02101 see below)

Made In UK



SINGLE POLE LOCK SWITCH

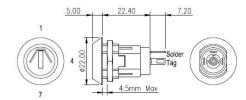


Key Withdrawal

BASIC PART No.	TOTAL MOVEMENT	INDEXING	WITHDRAWAL POSITIONS	SWITCH CONFIGURATION
SRL-5-A	90°	90°	1,4	12
SRL-5-B	90°	90°	1 ONLY	
SRL-5-C	180°	90°	1,4,7	OFF
SRL-5-R SRL-5-S	180° 180°	90° 90°	1,4 1 ONLY	$\frac{1}{3}$
NAME OF STREET	1000000	(F) (F)	OC SI AINS	
SRL-5-N	180°	90°	1,4,7	1 OFF 3

PARALLEL LOCK HEAD 90° INDEXING

SINGLE POLE LOCK SWITCH



Key Withdrawal Positions

For centre off, link pins 1 & 3, Types T and Q only

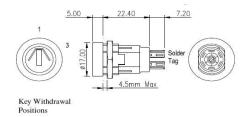


TAPERED LOCK HEAD 90° INDEXING

BASIC PART No.	TOTAL MOVEMENT	INDEXING	KEY WITHDRAWAL POSITIONS	SWITCH CONFIGURATION
SRL-5-D	90°	90°	1,4	1
SRL-5-E	90°	90°	1 ONLY	
SRL-5-F SRL-5-V SRL-5-W	180° 180° 180°	90° 90° 90°	1,4,7 1,4 1 ONLY	1 OFF 2 3
SRL-5-P	180°	90°	1,4,7	1 OFF 2
SRL-5-T	180°	90°	1,4,7	1 OFF 4
SRL-5-Q	180°	90°	4 ONLY	

DOUBLE POLE LOCK SWITCH

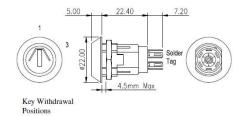
PARALLEL LOCK HEAD 60° INDEXING



BASIC PART No.	TOTAL MOVEMENT	INDEXING	KEY WITHDRAWAL POSITIONS	SWITCH CONFIGURATION
SRL-5-J	60°	60°	1,3	12
SRL-5-K	60°	60°	1 ONLY	45

DOUBLE POLE LOCK SWITCH

TAPERED LOCK HEAD 60° INDEXING

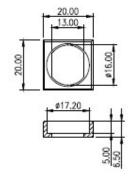


BASIC PART No.	TOTAL MOVEMENT	INDEXING	KEY WITHDRAWAL POSITIONS	SWITCH CONFIGURATION
SRL-5-L	60°	60°	1,3	12
SRL-5-M	60°	60°	1 ONLY	4 5

OPTIONAL MOULDED BEZEL

FOR PARALLEL LOCK HEADED VERSIONS _

PART NUMBER SRL02101



SRL ORDERING CODE

