

PTS645V Series 6 mm SMT Side Actuated Tact Switch

Features/Benefits

- Full SMT processing
- Strong PCB soldering pads
- Compact 6 x 6 mm design

Typical Applications

- Consumer Products
- Set Top and Access Boxes
- Instrumentation
- Home and Garden Equipment



Specification

FUNCTION: Momentary action CONTACT ARRANGEMENT: 1 make contact = SPST, N.O. TERMINALS: G type for SMT TRAVEL: PTS645V: 0.25 +0.2/-0.1 mm PTS645VS: 0.35 +0.2/-0.1mm OPERATING LIFE: 100,000 cycles

Mechanical

Part Number	Operating Force (gf)	Actuator Color
PTS645VN13SMTR92 LFS	100	Dark Grey
PTS645VM13SMTR92 LFS	160	Yellow Green
PTS645VSN19PSMTR92 LFS	100	Grey
PTS645VSM19PSMTR92 LFS	160	Black
PTS645VSK19PSMTR92 LFS	260	Red
PTS645VSP19PSMTR92 LFS	320	Yellow

Electrical

 $\label{eq:maximum voltage: 12 V DC} MAXIMUM VOLTAGE: 12 V DC MAXIMUM CURRENT: 50 mA DIELECTRIC STRENGTH: 100 V AC (1mn) CONTACT RESISTANCE: <math display="inline">\leq$ 100 m Ω INSULATION RESISTANCE: \geq 100 M Ω BOUNCE TIME: \leq 10 ms

Environmental

OPERATING TEMPERATURE: -40°C to 85°C STORAGE TEMPERATURE: -40°C to 85°C

Process

SOLDERING: This component is suited to the following methods: Infrared Reflow Soldering in accordance with IEC61760-1

Recommended solder paste thickness is $\ge 15 \mu m$

Packaging

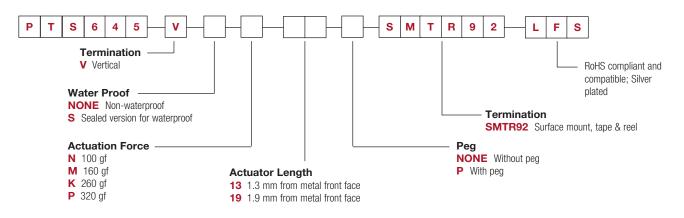
In reels of 650 pieces Dimensions of reels according to EIA 481B External diameter 330 mm

NOTE:

- Specifications listed above are for switches with standard options. For information on specific and custom switches, consult Customer Service Center.
- The PTS series is not certified for using in Automotive application and no PPAP. However, in the case of some automotive accessories and specific applications for 2 and 3 wheeled vehicles the PTS is widely used and very suitable. Please contact your local C&K representative to discuss your application and the best switch solution.

How To Order

Our easy build-a-switch concept allows you to mix and match options to create the switch you need. To order, select desired option from each category and and place it in the appropriate box.



* Sealed version with IP67 is currently only for 1.9mm actuator length. For other lengths, please contact your local C&K representative.



www.ckswitches.com

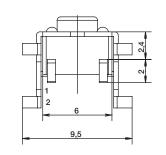
STANDARD VERSION WITHOUT PEG

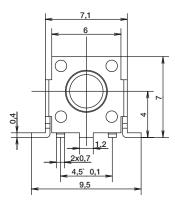
RECOMMENDED PCB LAYOUT

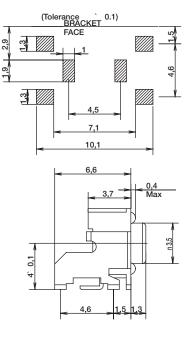
NEW

Tactile Switches u

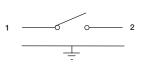
6

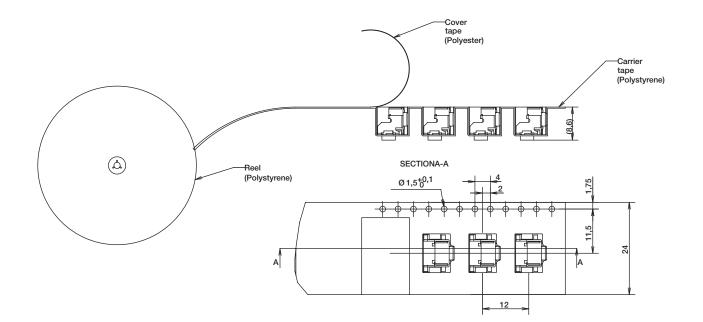






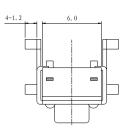








Dimensions are shown: mm Specifications and dimensions subject to change VERSION WITH PEG



6.0

С

 \cap

1.2

4.0

5

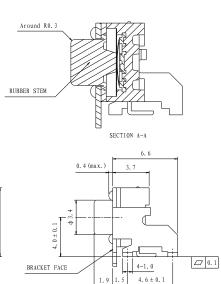
4.0

1.0

2-0.1

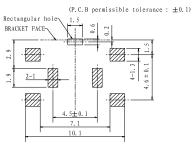
t0.4

2-C0.3

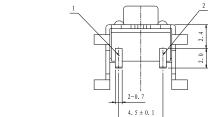


P.C.B SOLDER LAND DIMENSIONS

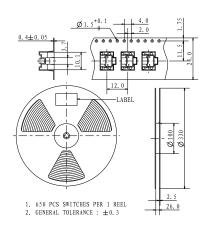
NEW







PACKAGE



<u> </u>р

